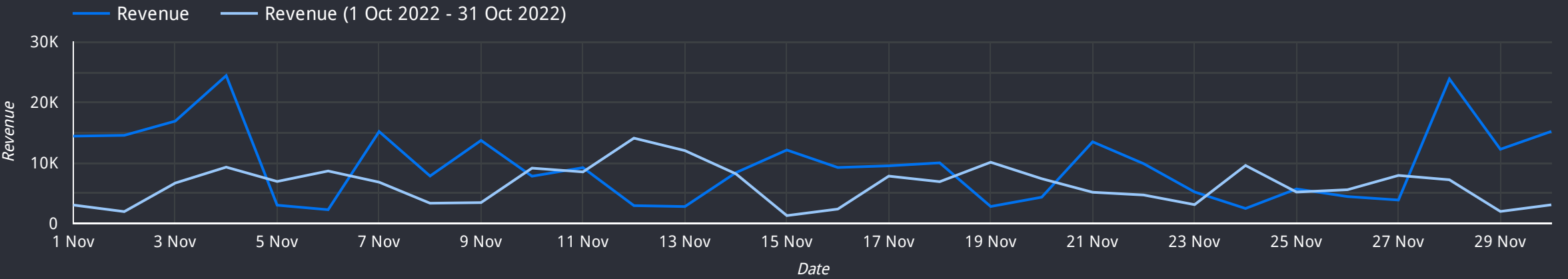
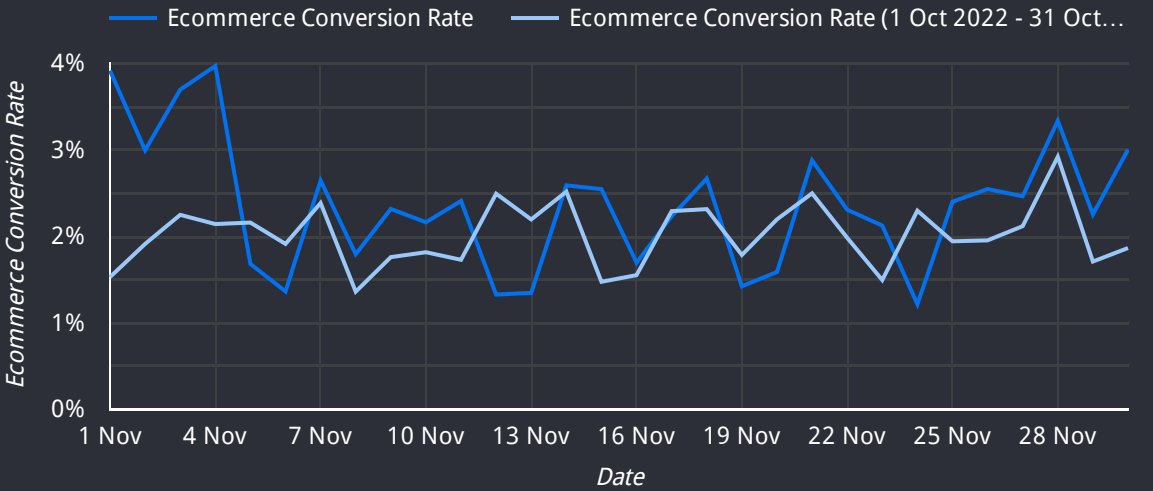
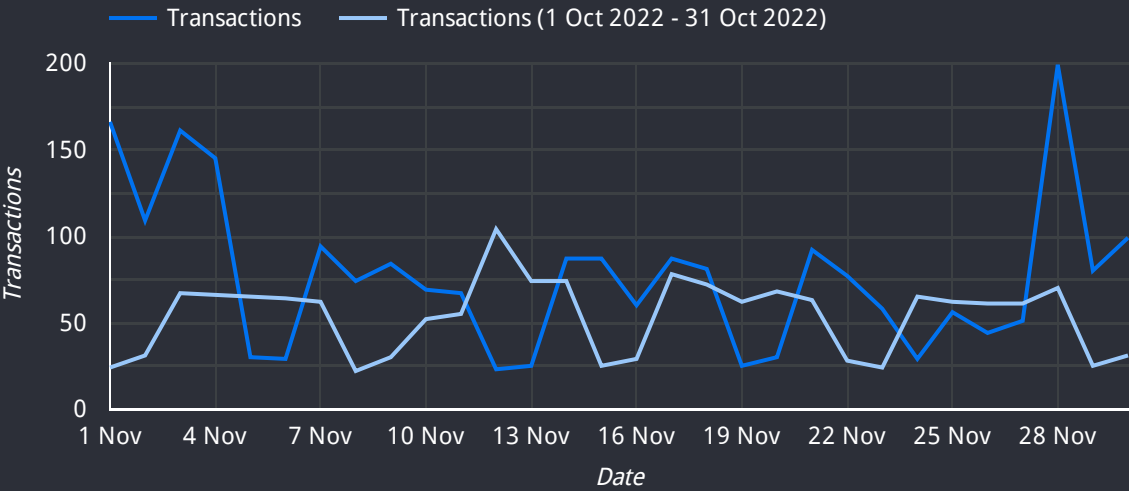


Google Market Analysis

Select date range



	Default Channel Grouping	Revenue	% Δ	Transactions	% Δ	Ecommerce Conversion Rate	% Δ	Sessions	% Δ
1.	Paid Search	\$1,423.35	-88.2% ↓	3	-97.4% ↓	0.02%	-97.6% ↓	19,461	7.4% ↑
2.	Direct	\$1,572.8	-98.0% ↓	9	-98.4% ↓	0.02%	-98.5% ↓	58,467	7.7% ↑
3.	Referral	\$0	-	0	-	0%	-	5	25.0%...
4.	Display	\$0	-	0	-	0%	-	9	0.0%
5.	(Other)	\$0	-	0	-	0%	-	4	-
6.	Affiliates	\$0	-	0	-	0%	-	125	-15.5...

1 - 6 / 6<>

