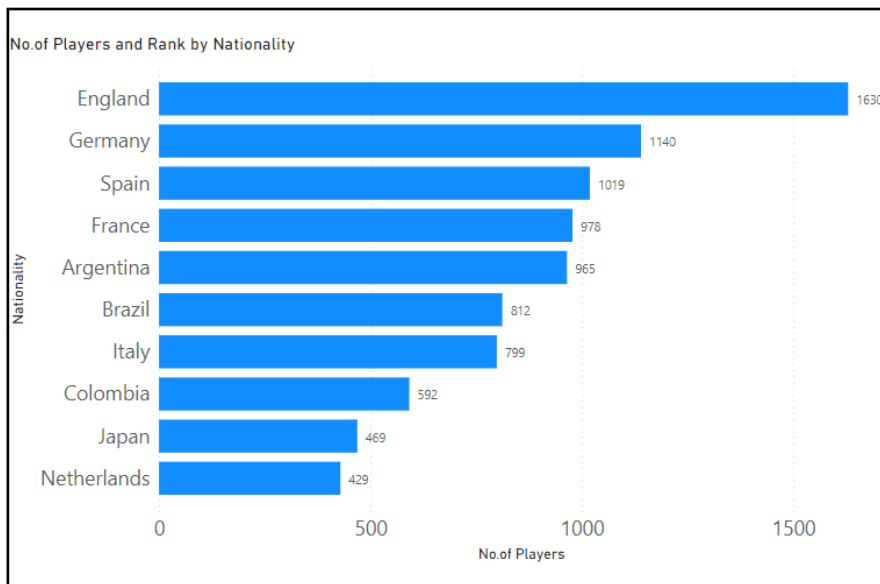


## Power BI –Assignment (FIFA Players)

**Name: Panagam Mohitha**

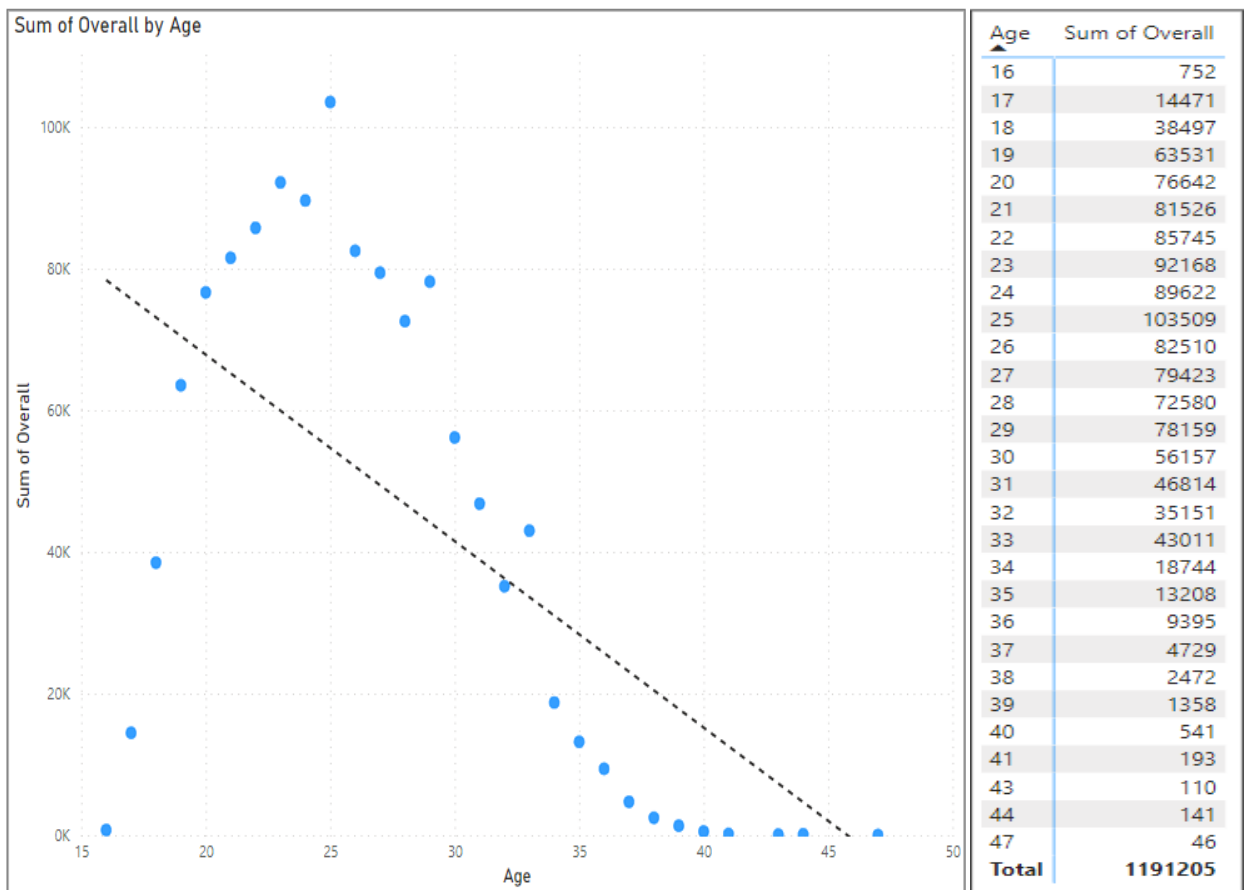
1. Prepare a rank ordered list of top 10 countries with most players. Which countries are producing the most numbers of footballers that plays at this level?
- England, Germany, and Spain occupies the top 3 positions in producing more number of players by producing little over 1000 players.
  - France, Argentina, Brazil, Italy, Colombia takes the next positions by producing more than 500 players.



Rank	Nationality	No.of Players
1	England	1630
2	Germany	1140
3	Spain	1019
4	France	978
5	Argentina	965
6	Brazil	812
7	Italy	799
8	Colombia	592
9	Japan	469
10	Netherlands	429

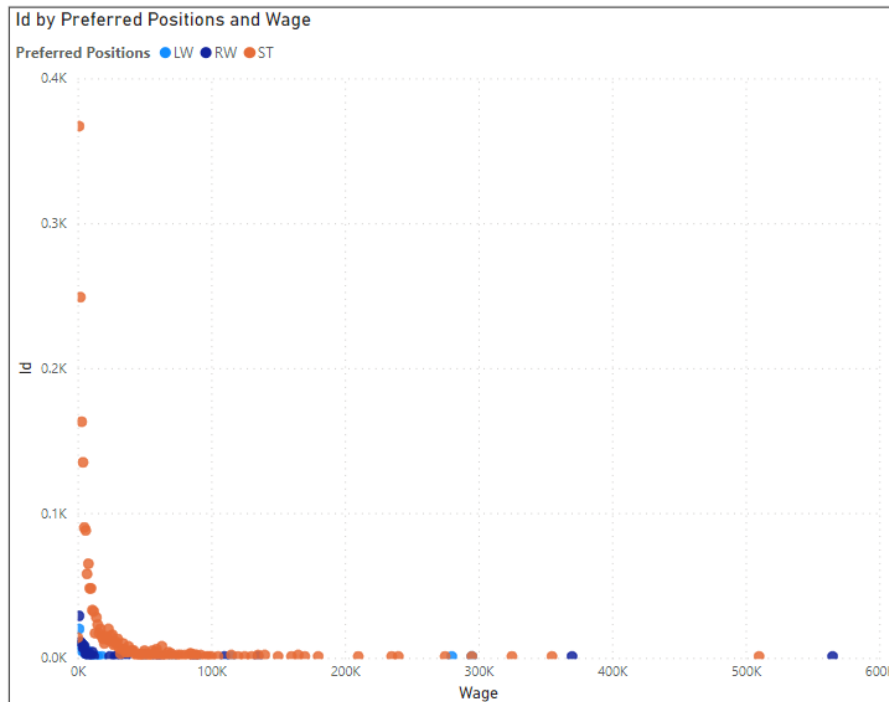
2. Plot the distribution of overall rating vs. age of players. Interpret what is the age after which a players stops improving?

- The overall rating gradually increases from age 16 to age 25.
- The overall rating is peak at age of 25 with sum of overall rating as over 10k.
- Later from age 25 it took south and at age 29 and 33 it got a little pushup but no longer it begins to decrease drastically with the increase of age of players.

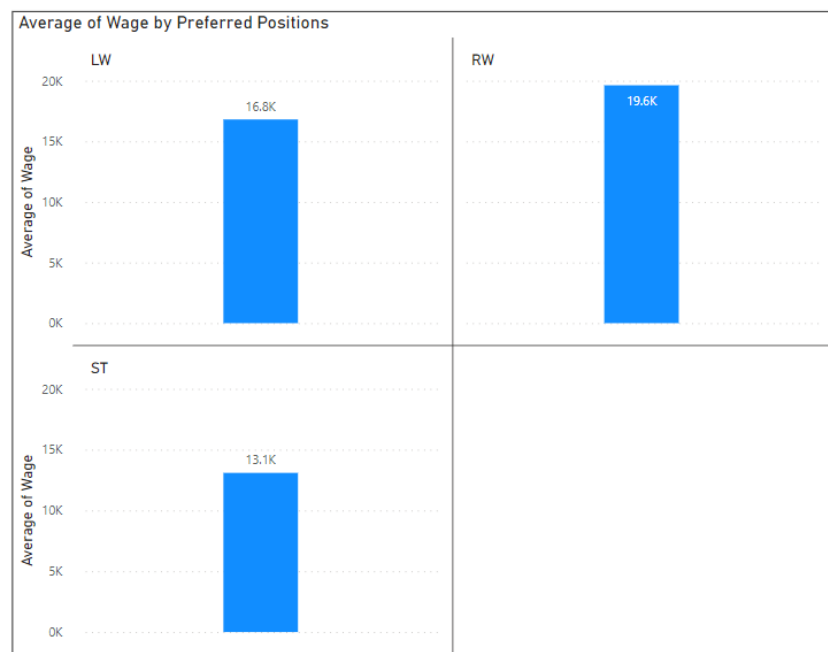


3. Which type of offensive players tends to get paid the most: the striker, the right-winger, or the left-winger? Visualize through a scatter plot

- ST striker has paid most individually but in terms of average of the wages Striker occupies the last place. Right winger gets paid most in the terms of the average wage of player.



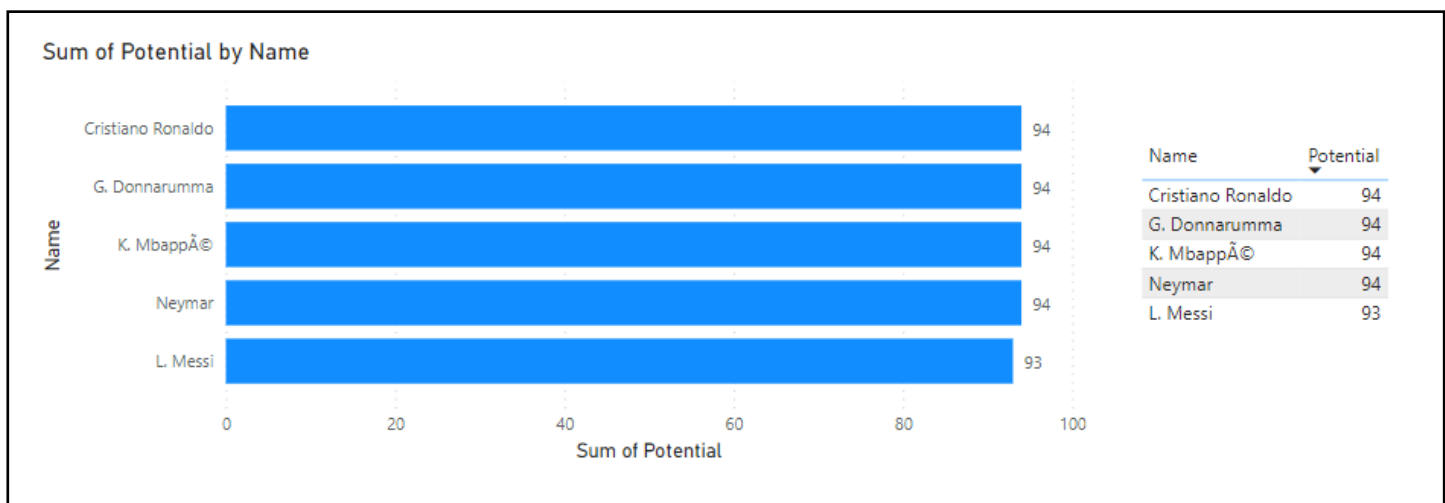
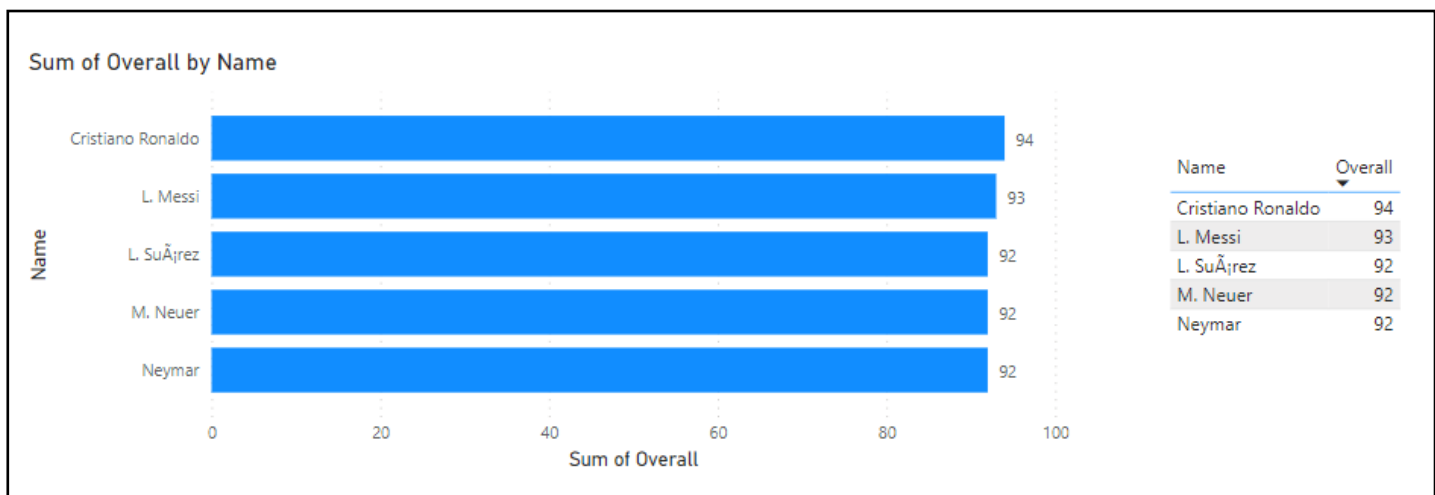
Preferred Positions	Id	Wage
ST	1847	23995000
RW	91	1786000
LW	73	1227000
<b>Total</b>	<b>2011</b>	<b>27008000</b>



Preferred Positions	Id	Wage
ST	1847	23995000
RW	91	1786000
LW	73	1227000
<b>Total</b>	<b>2011</b>	<b>27008000</b>

4. Top 5 players for every preferred position in terms of overall as well as potential points. Who were the best in 2018? Who were destined to be the future superstars in that year?

- Cristiano Ronaldo, Messi, Neymar are the destined future superstars in terms of both the overall points as well as potential points.
- Others like suarez, Neuer, Mbappe, Donnarumma are preferred in either in terms of overall or in the potential points but these seven players are destined to be future superstars in the year 2018.



5. Which club(s) have the maximum share of players from England? Which club(s) have the maximum share of players from Spain? Which club(s) have the maximum share of players from Germany?

- In England, Bolton Wanderers and Shrewsbury has maximum share of players.
- CA Osasuna has 27 players makes the club with highest number of players in Spain.
- Holstein Kiel topped the list of having maximum number of players in Germany.

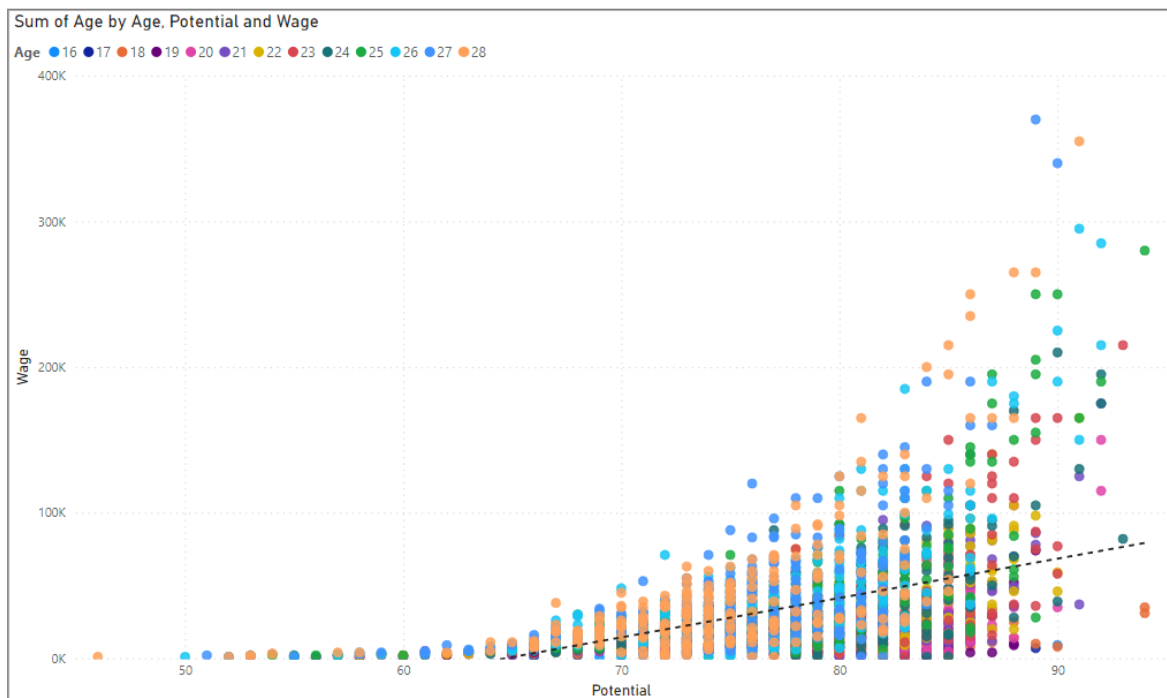
Club	No.of Players	Nationality
CA Osasuna	27	<input type="checkbox"/> England <input type="checkbox"/> Germany <input checked="" type="checkbox"/> Spain
Athletic Club de Bilbao	26	
Lorca Deportiva CF	25	
Real Valladolid	25	
UD Las Palmas	25	
CD Lugo	24	
FC Barcelona B	24	
Levante UD	24	
RCD Espanyol	24	
Real Sociedad	24	
Real Sporting de Gijón	24	
SD Eibar	24	
Córdoba CF	23	
CD Numancia	23	
AD Alcorcón	22	
Cádiz C.F.	22	
CD Tenerife	22	
Deportivo Alavés	22	
Real Zaragoza	22	
Sevilla Atlético	22	
Albacete Balompión	21	

Club	No.of Players	Nationality
Holstein Kiel	26	<input type="checkbox"/> England <input checked="" type="checkbox"/> Germany <input type="checkbox"/> Spain
SSV Jahn Regensburg	23	
1. FC Magdeburg	23	
Chemnitzer FC	23	
FC Carl Zeiss Jena	23	
FSV Zwickau	23	
Hallescher FC	23	
Karlsruher SC	23	
SpVgg Unterhaching	23	
SV Meppen	23	
FC Erzgebirge Aue	22	
SC Paderborn 07	22	
Sportfreunde Lotte	22	
VfL Bochum	22	
1. FC Heidenheim	21	
Hansa Rostock	21	
SC Freiburg	21	
SC Preußen Münster	21	
SG Dynamo Dresden	21	
VfL Osnabrück	21	
DSC Arminia Bielefeld	20	

Club	No.of Players	Nationality
Bolton Wanderers	24	<input checked="" type="checkbox"/> England <input type="checkbox"/> Germany <input type="checkbox"/> Spain
Shrewsbury	24	
Burton Albion	22	
Chesterfield	22	
Colchester United	22	
Exeter City	22	
Mansfield Town	22	
Port Vale	22	
Portsmouth	22	
Bradford City	21	
Doncaster Rovers	21	
Ipswich Town	21	
Lincoln City	21	
AFC Wimbledon	20	
Barnet	20	
Barnsley	20	
Bournemouth	20	
Fleetwood Town	20	
Millwall	20	
Morecambe	20	
Oxford United	20	

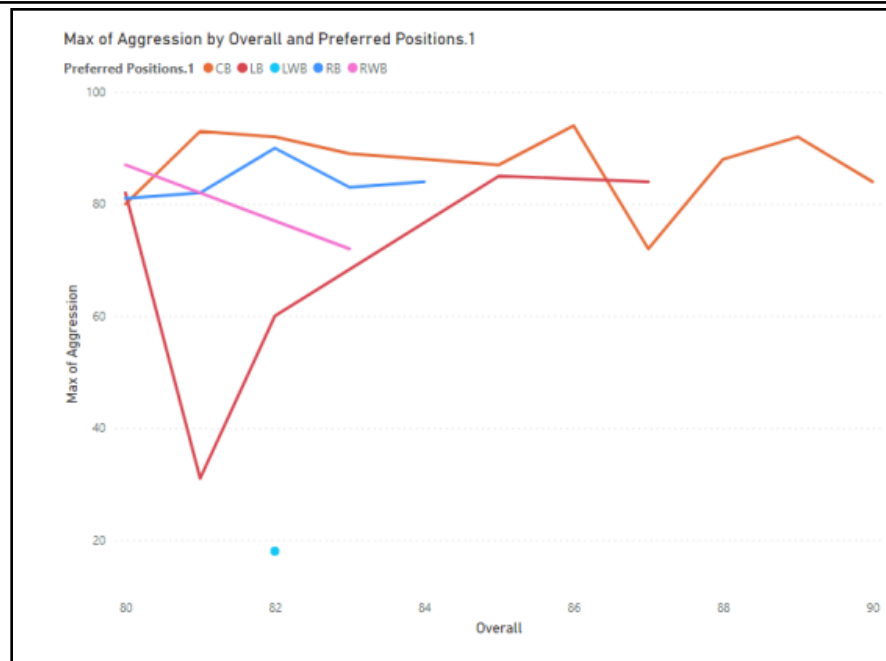
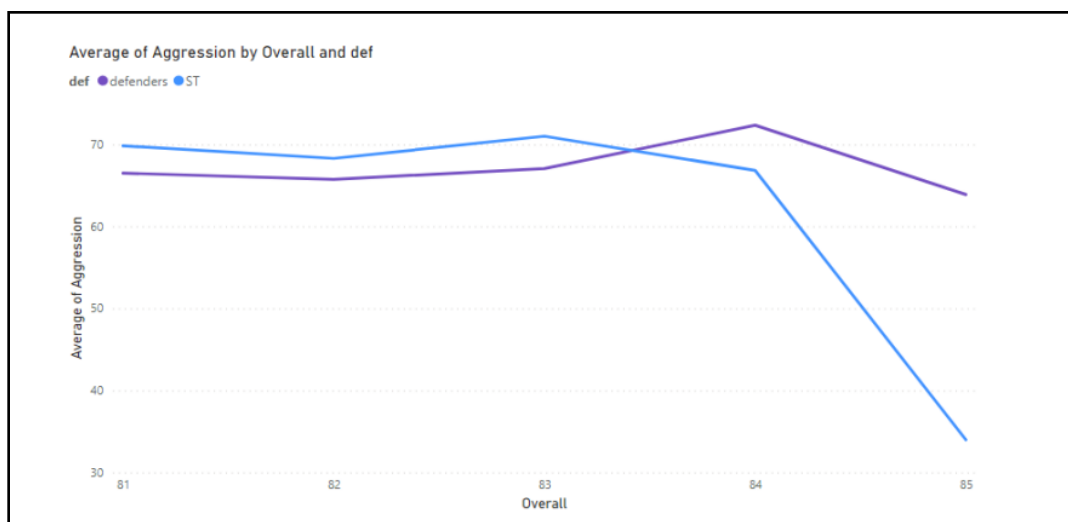
6. Are the wages of a player influenced by the potential of a player? Check it out for players with age Between 16 to 28?

- We can see players with potential points between 70-90 has increase in wage compared to the players with less than 70 points.
- But there is no direct relation between the wages and potential since players with potential points in the range of 70-90 has wages less than 100k.
- One more thing can be noticed that the players with potential points more than 90 has higher wages compared to all other players.

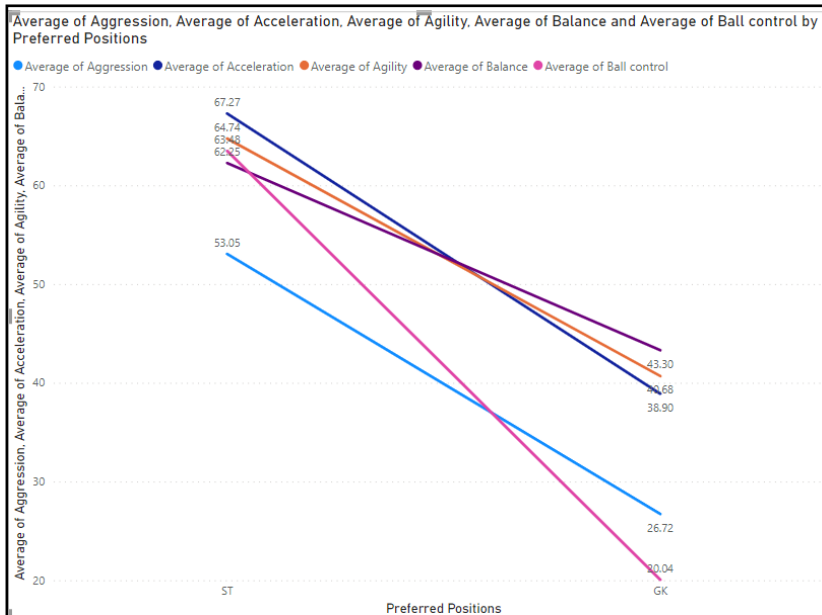


7. Do Strikers score higher on "Aggression" than defenders do? Group both the set of players (from an overall score of 80 to 85) and compare their average aggression levels. Which particular position has the highest aggression as a given (players with an overall score of 80 to 90)?

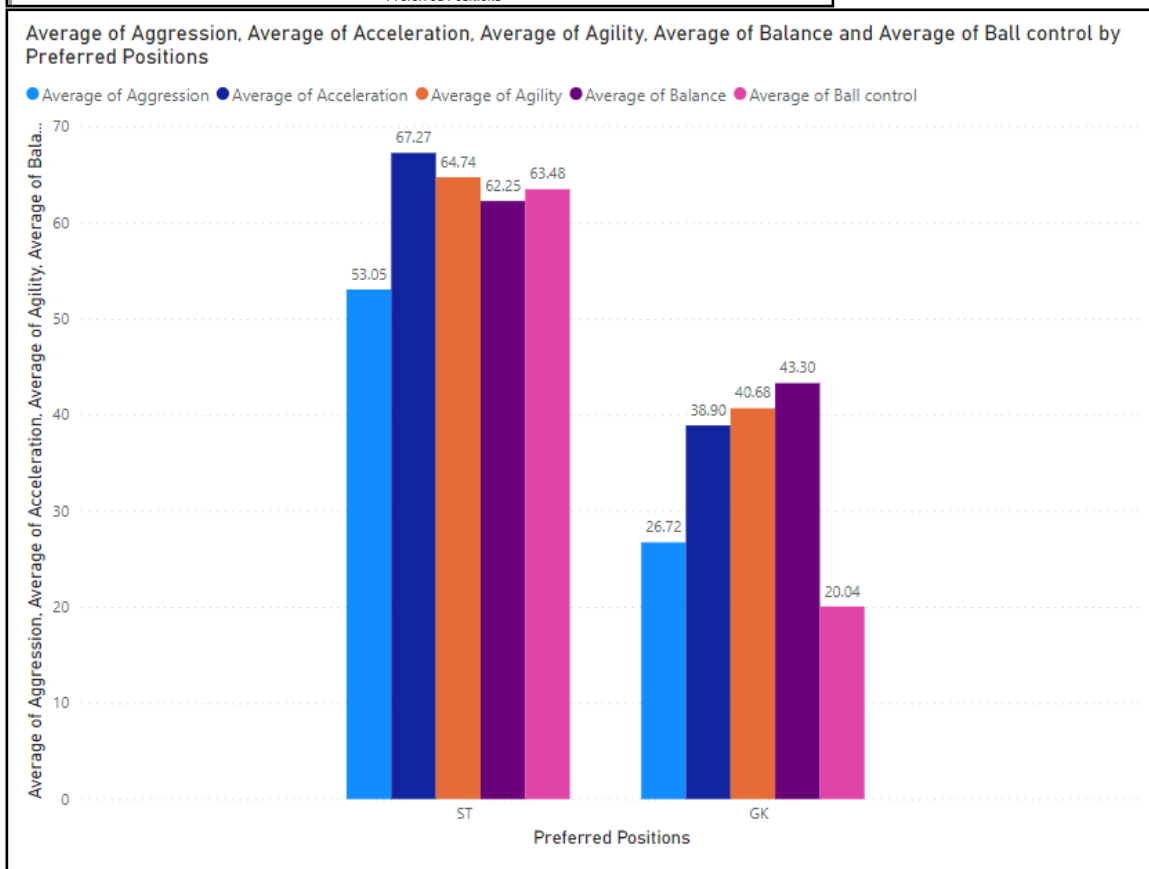
- We can see that the strikers score higher than defenders (LB, RB, CB, RWB, LWB) do up to an overall of 83.2 but later on the defenders scored higher on aggression after overall crossed 83.2. But defenders go like from low to rise but the strikers curve is steep low.



8. How based on the positional data, players are profiled for different roles/classes. Plot Aggression, Acceleration, Agility, Balance and Ball Control for strikers and Goal Keepers in a single line/Bar plot to understand the positional difference



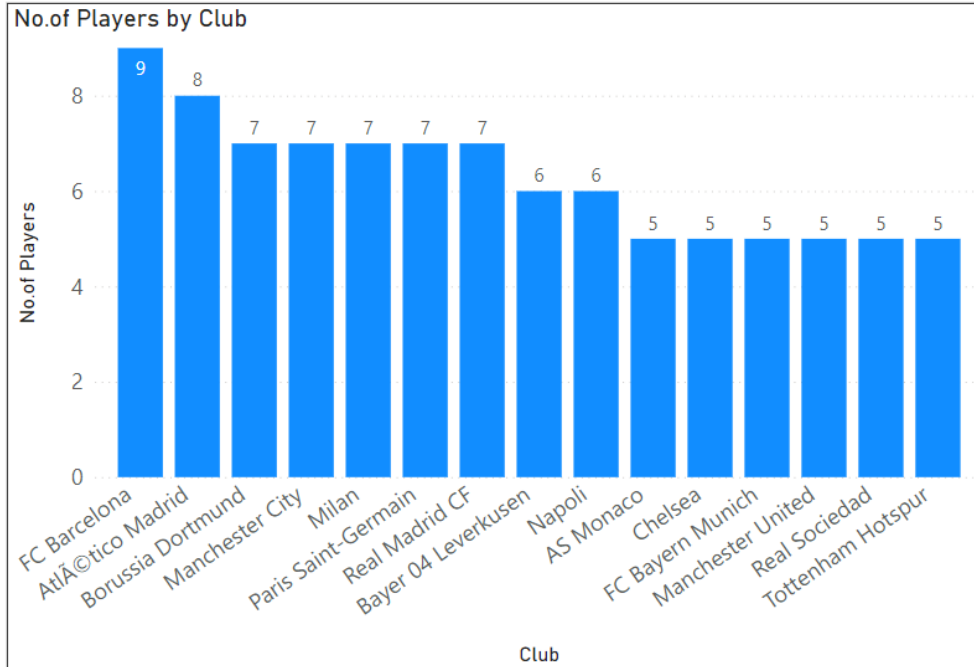
- As we can observe that there is significant difference between the averages of Goal keeper and striker in each and every attribute.





9. Which clubs consist of the best future players? Consider only the players with Overall = 86, plot a graph to show which are the top 10 clubs with most number of best future players

- FC Barcelona has 9 best future players that make it to the top.
- Followed by Madrid, Borussia and Manchester City.



Club	No. of Players
FC Barcelona	9
Atlético Madrid	8
Borussia Dortmund	7
Manchester City	7
Milan	7
Paris Saint-Germain	7
Real Madrid CF	7
Bayer 04 Leverkusen	6
Napoli	6
AS Monaco	5
Chelsea	5
FC Bayern Munich	5
Manchester United	5
Real Sociedad	5
Tottenham Hotspur	5
<b>Total</b>	<b>94</b>