

BANK LOAN REPORT | OVERVIEW



Menu

- Overview
- Details
- Summary

Select Measure

Total Funded Amount

Good v Bad Loan

All

Grade

All

State

All

Total Loan Applications

38.6K

MTD 4.3K MoM 6.9%

Total Funded Amount

\$435.8M

MTD \$54.0M MoM 13.0%

Total Amount Received

\$473.1M

MTD \$58.1M MoM 15.8%

Avg Interest Rate

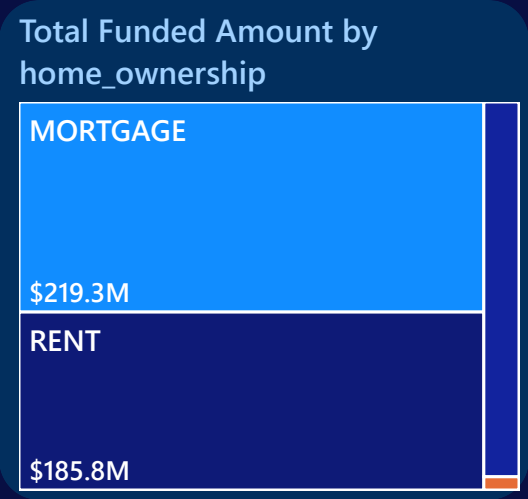
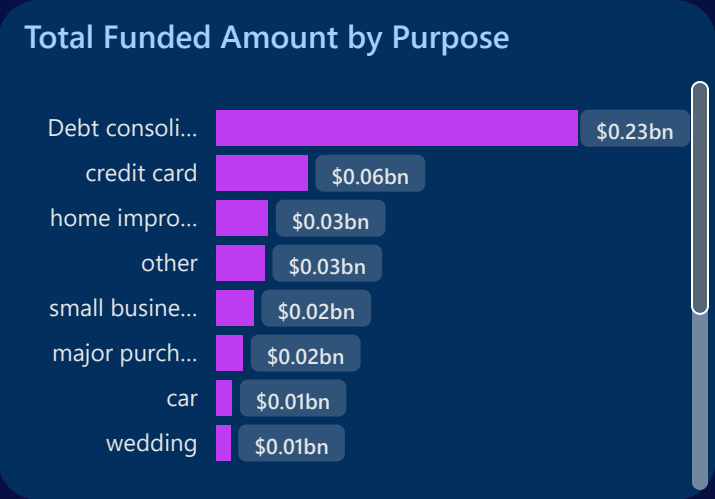
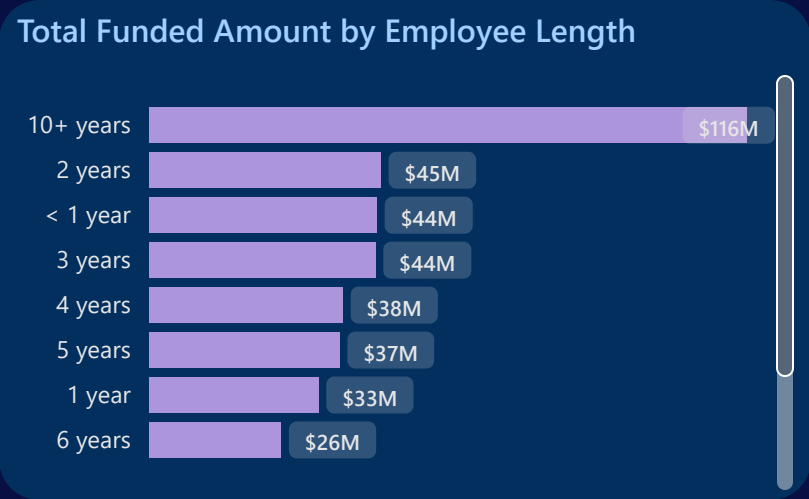
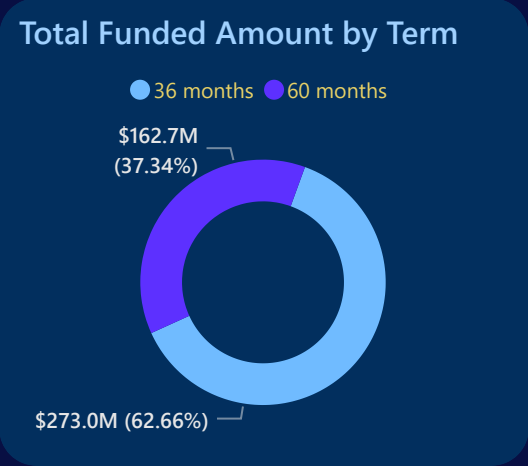
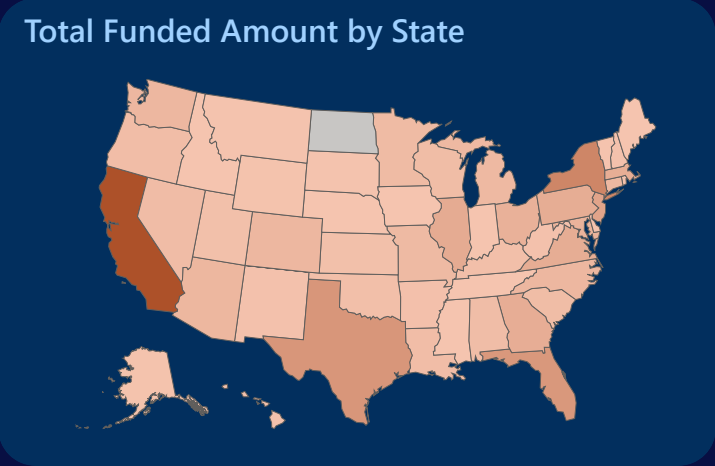
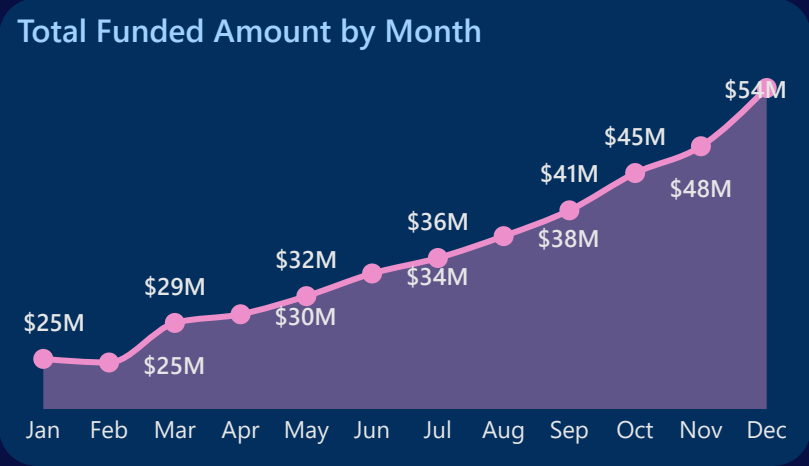
12.05%

MTD 12.4% MoM 3.5%

Avg DTI

13.33%

MTD 13.7% MoM 2.7%





BANK LOAN REPORT | DETAILS

Total Loan Applications

38.6K

MTD

4.3K

MoM

6.9%

Total Funded Amount

\$435.8M

MTD

\$54.0M

MoM

13.0%

Total Amount Received

\$473.1M

MTD

\$58.1M

MoM

15.8%

Avg Interest Rate

12.05%

MTD

12.4%

MoM

3.5%

Avg DTI

13.33%

MTD

13.7%

MoM

2.7%

Menu

Overview

Details

Summary

Good v Bad Loan

All



Grade

All



State

All



id	purpose	home_ownership	grade	sub_grade	issue_date	Funded Amount	Int Rate	Sum of installment	Amount Co
989285	Debt consolidation	RENT	G	G1	Monday, October 11, 2021	\$35,000.0	22.74%	\$981.5	\$
812976	Debt consolidation	MORTGAGE	G	G2	Wednesday, August 11, 2021	\$35,000.0	22.48%	\$976.2	\$
972576	credit card	MORTGAGE	F	F5	Monday, October 11, 2021	\$35,000.0	22.35%	\$973.6	\$
874599	Debt consolidation	MORTGAGE	G	G3	Saturday, September 11, 2021	\$35,000.0	22.85%	\$983.7	\$
768930	small business	MORTGAGE	F	F3	Friday, June 11, 2021	\$35,000.0	20.99%	\$946.7	\$
674448	Debt consolidation	MORTGAGE	G	G2	Thursday, February 11, 2021	\$35,000.0	20.48%	\$936.7	\$
914211	Debt consolidation	MORTGAGE	F	F1	Monday, October 11, 2021	\$35,000.0	20.89%	\$944.7	\$
772157	small business	RENT	G	G1	Friday, June 11, 2021	\$35,000.0	22.11%	\$968.9	\$
105777 0	Debt consolidation	MORTGAGE	E	E5	Saturday, December 11, 2021	\$35,000.0	20.30%	\$933.1	\$
833224	Debt consolidation	MORTGAGE	F	F2	Wednesday, August 11, 2021	\$35,000.0	20.62%	\$939.4	\$
698163	home improvement	MORTGAGE	G	G2	Thursday, March 11, 2021	\$35,000.0	20.48%	\$936.7	\$
762870	Debt consolidation	OWN	E	E4	Tuesday, May 11, 2021	\$35,000.0	19.29%	\$913.5	\$
768153	home improvement	MORTGAGE	F	F2	Friday, June 11, 2021	\$35,000.0	20.62%	\$939.4	\$
105723 9	Debt consolidation	RENT	E	E3	Saturday, December 11, 2021	\$35,000.0	19.42%	\$916.0	\$
103429 9	credit card	MORTGAGE	E	E3	Saturday, December 11, 2021	\$35,000.0	19.42%	\$916.0	\$
100852 9	Debt consolidation	MORTGAGE	E	E5	Thursday, November 11, 2021	\$35,000.0	20.30%	\$933.1	\$

BANK LOAN REPORT | SUMMARY



Menu

- Overview
- Details
- Summary

Purpose

All

Grade

All

State

All

Total Loan Applications

38.6K

MTD

4.3K

MoM

6.9%

Total Funded Amount

\$435.8M

MTD

\$54.0M

MoM

13.0%

Total Amount Received

\$473.1M

MTD

\$58.1M

MoM

15.8%

Avg Interest Rate

12.05%

MTD

12.4%

MoM

3.5%

Avg DTI

13.33%

MTD

13.7%

MoM

2.7%

GOOD LOAN ISSUED

86.2%

Good Loan Applications

33.2K

Good Loan Funded Amount

\$370.2M

Good Loan Total Received

\$435.8M

BAD LOAN ISSUED

13.8%

Bad Loan Applications

5.3K

Bad Loan Funded Amount

\$65.5M

Bad Loan Total Received

\$37.3M

LOAN STATUS							
Loan Status	Total Loan Applications	Total Funded Amount	Total Amount Received	MTD Funded Amount	MTD Amount Received	Avg Interest Rate	Avg DTI
Fully Paid	32145.0	\$351,358,350.0	\$411,586,256.0	\$41,302,025	\$47,815,851	11.64%	13.17%
Charged Off	5333.0	\$65,532,225.0	\$37,284,763.0	\$8,732,775	\$5,324,211	13.88%	14.00%
Current	1098.0	\$18,866,500.0	\$24,199,914.0	\$3,946,625	\$4,934,318	15.10%	14.72%
Grand Total	38576.0	\$435,757,075.0	\$473,070,933.0	\$53,981,425	\$58,074,380	12.05%	13.33%