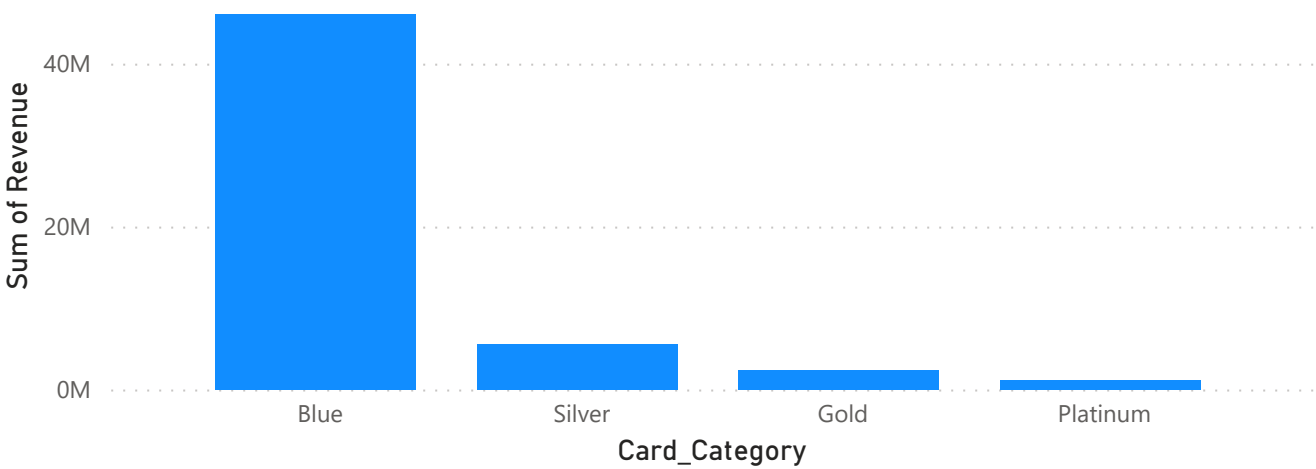


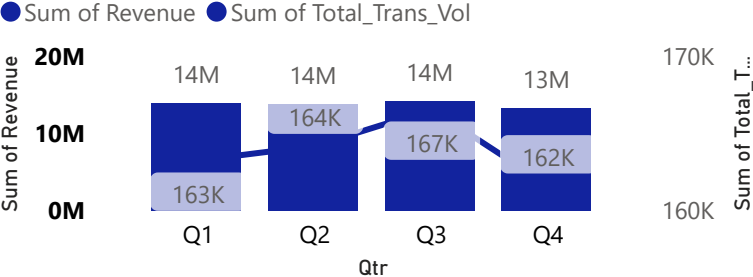
Sum of Revenue by Card_Category



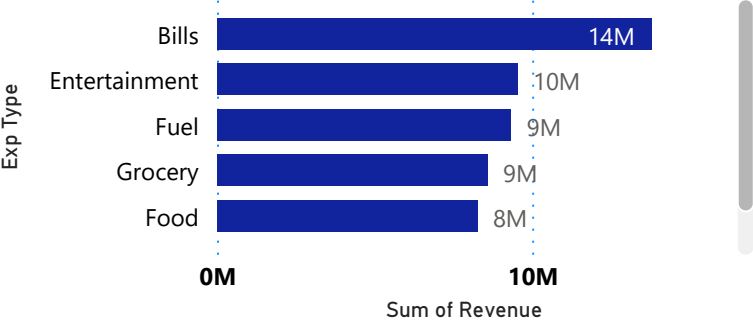
week_num_2	Previous_week_revenue	Current_week_revenue	wow_revenue
52	1070439	933134	-12.8%
51	1026549	1070439	4.3%
50	980152	1026549	4.7%
49	1008777	980152	-2.8%
48	1047120	1008777	-3.7%

Credit Card Transaction Report

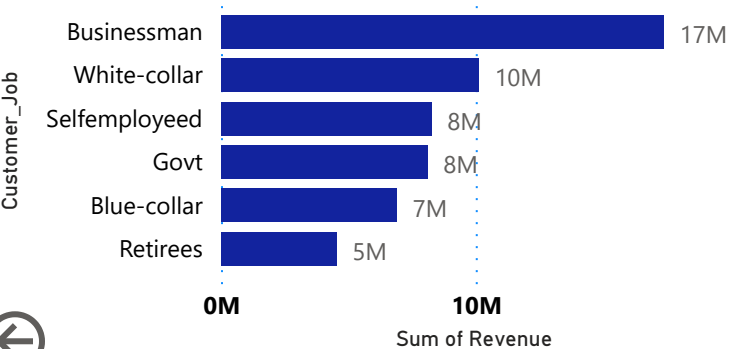
Sum of Revenue and Total_Trans_Vol by Qtr



Revenue by Exp Type



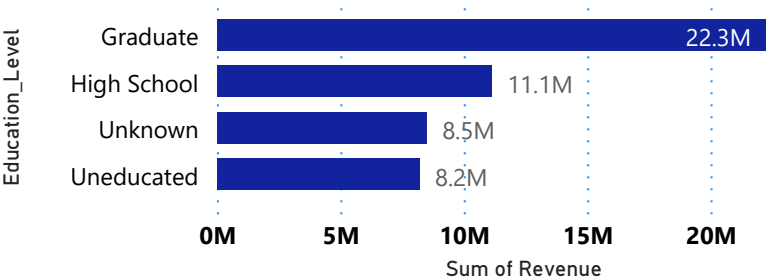
Revenue by Customer job type



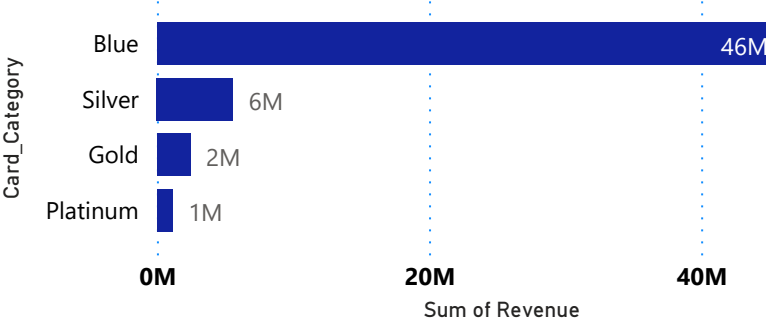
Week_Start_Date

All

Revenue by Education level



Revenue by Card category



Card_Category	Sum of Revenue	Sum of Total_Trans_Amt	Sum of Interest_Earned
Blue	46139398	36957875	6,495,887.74
Silver	5586332	4586746	812,081.28
Gold	2454072	2024078	373,784.16
Platinum	1135608	953314	161,629.05
Total	55315410	44522013	7,843,382.23

Transaction amount

45M

Interest earned

7.84M

Revenue

55M

Transaction volume

656K

Quarter Slicer



Gender Slicer



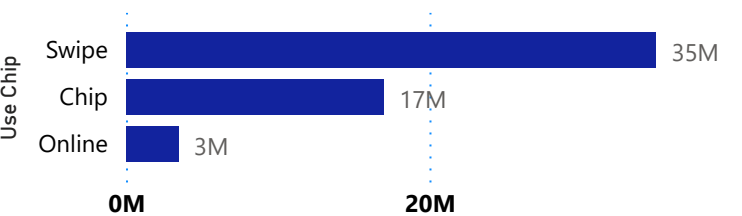
Card Category Slicer



Income Group Slicer



Revenue by chips



Credit Card Customer Report

CSS

3.19

Income

56.98K

Revenue

55M

Total Interest

7.84M

Quarter Slicer



Card Category Slicer



Age Group Slicer



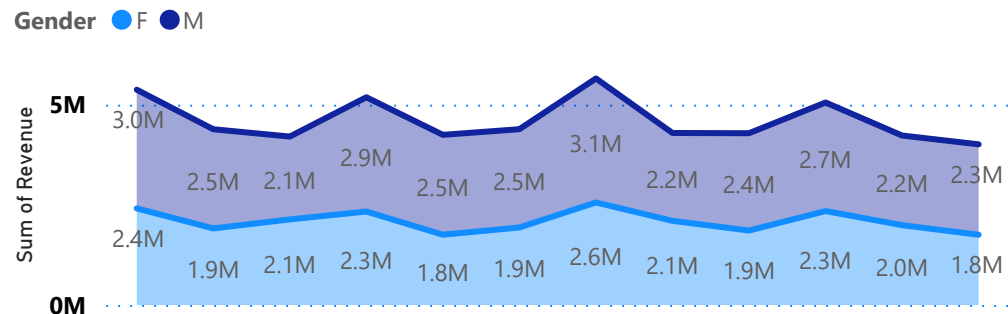
Card Category Slicer



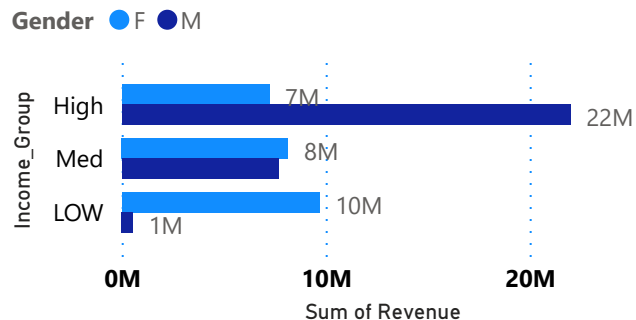
Gender Slicer



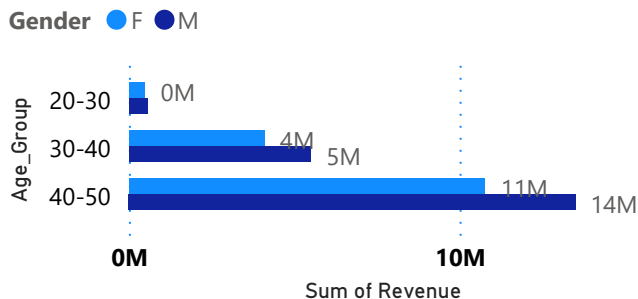
Revenue by Quarter, Month



Revenue by Income Group

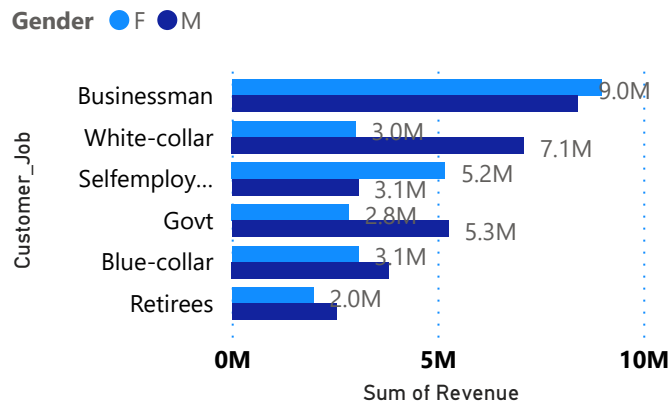


Revenue by Age Group



Customer_Job	Sum of Revenue	Sum of Interest_Earned	Sum of Income
Businessman	17387832	2,539,390.31	186959919
White-collar	10114656	1,441,073.93	103930055
Selfemployeed	8261758	1,119,741.81	75313288
Govt	8111701	1,160,016.37	88773989
Blue-collar	6904279	952,800.57	72262158
Retirees	4535184	630,359.24	48675030
Total	55315410	7,843,382.23	575914439

Revenue by Job Type



Revenue by State

