

Sample superstore Profit Report

State

- ☐ Abia
- ☐ Abruzzi
- ☐ Abuja Capital ...
- ☐ Aceh
- ☐ Acre
- ☐ Ad Dawhah
- ☐ Adamaoua
- ☐ Adamawa
- ☐ Adana
- ☐ Adiyaman
- ☐ Afyonkarahisar
- ☐ Aichi
- ☐ 'Ajman
- ☐ Aksaray
- ☐ Akwa Ibom
- ☐ Al Asimah
- ☐ Al Bahr Al Ah...
- ☐ Al Basrah
- ☐ Al Buhayrah
- ☐ Al Fayyum

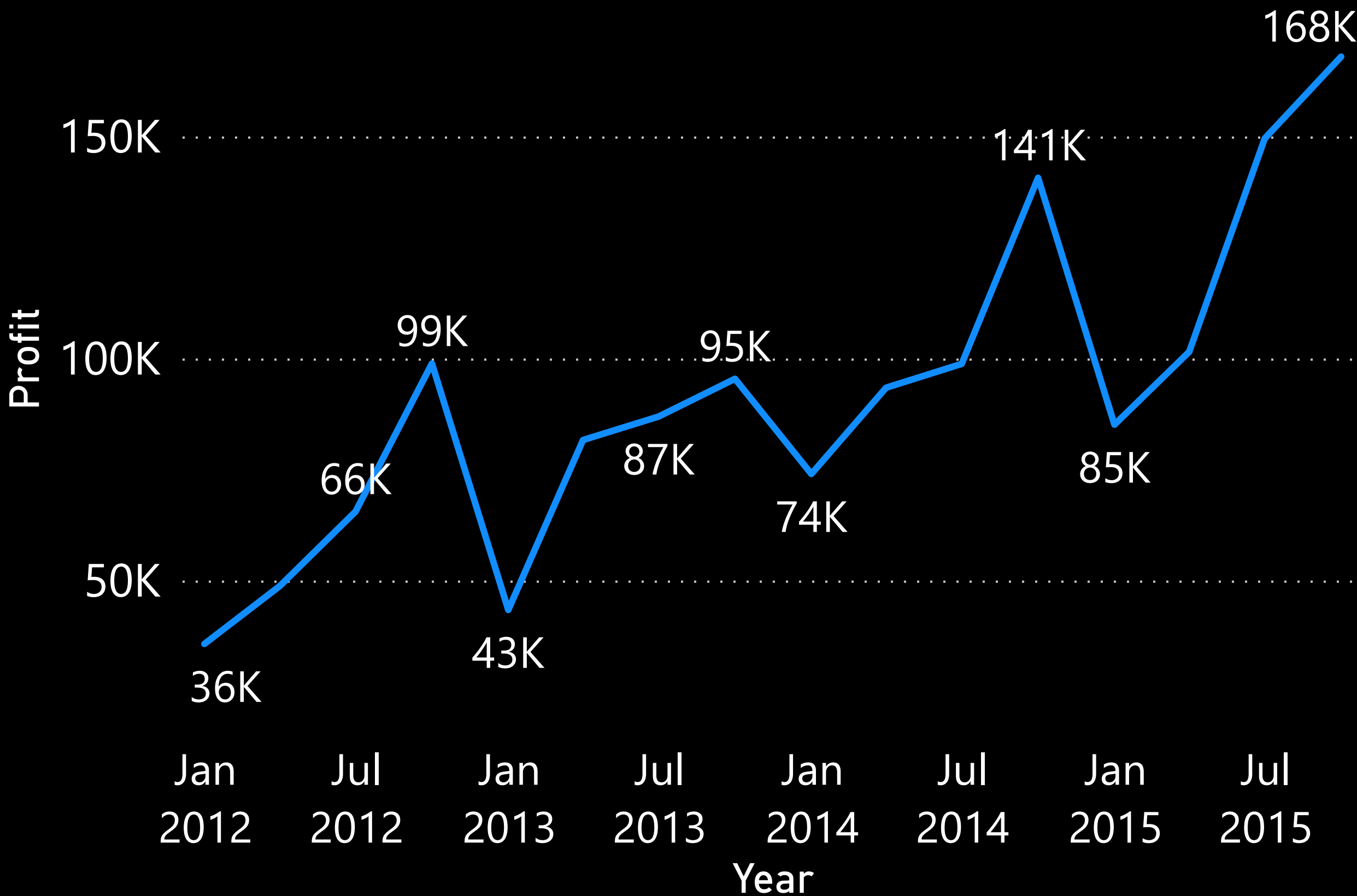
12.64M
Sales

178K
Quantity

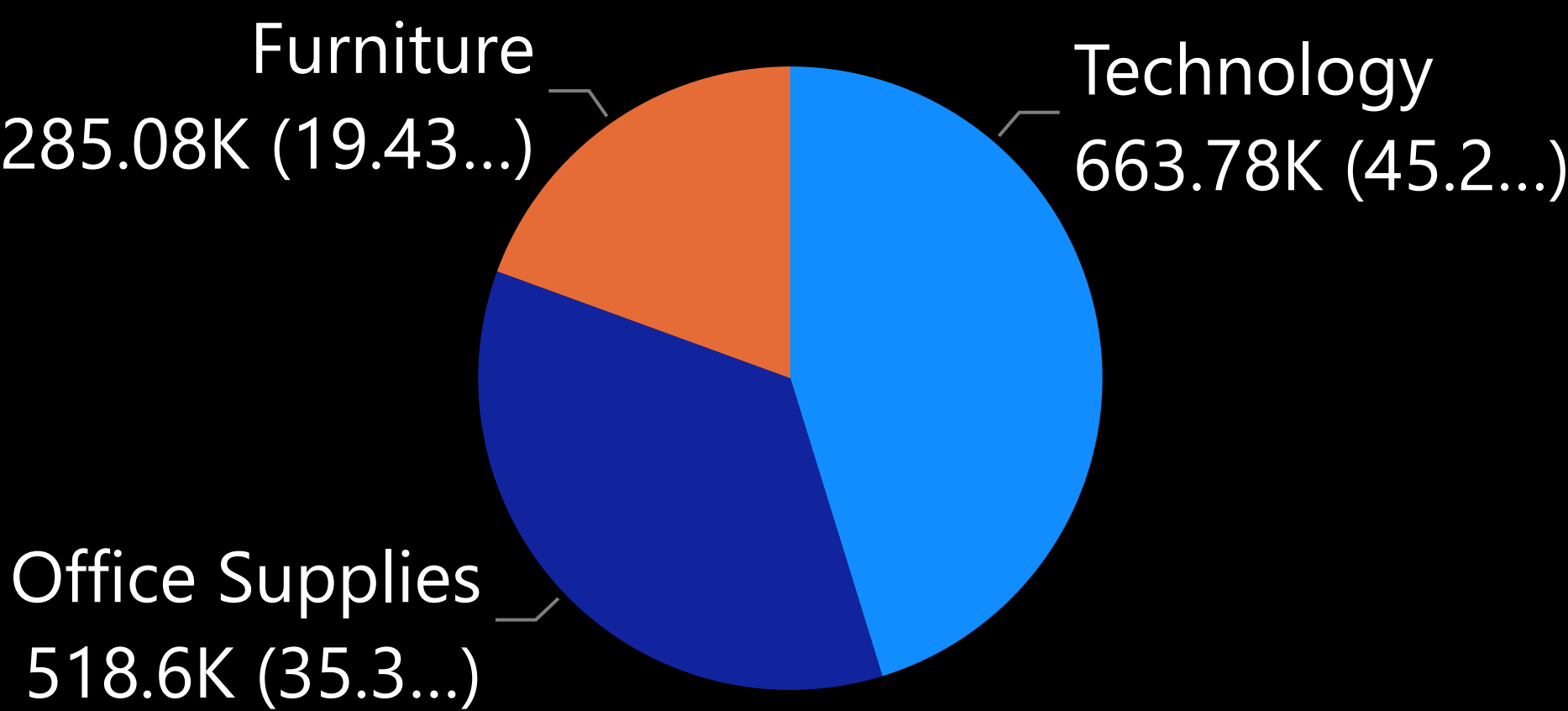
1.47M
Profit

Sub-Category	Consumer	Corporate	Home Office	Total
Accessories	382,163.27	231,023.70	136,050.06	749,237.03
Appliances	510,021.49	317,390.33	183,123.71	1,010,535.53
Art	200,463.35	103,525.42	67,624.39	371,613.16
Binders	253,739.47	128,508.38	79,621.54	461,869.39
Bookcases	765,111.14	457,327.17	244,133.93	1,466,572.24
Chairs	778,362.53	448,519.51	274,799.72	1,501,681.76
Copiers	757,081.42	462,774.32	289,580.54	1,509,436.28
Envelopes	87,627.10	50,981.66	30,608.72	169,217.48
Fasteners	44,998.10	28,327.28	16,169.66	89,495.04
Furnishings	202,920.78	112,786.15	69,449.04	385,155.97
Labels	38,698.04	21,184.06	13,468.18	73,350.28
Machines	382,373.05	229,907.76	166,779.26	779,060.07
Total	6,507,949.42	3,824,697.52	2,309,854.97	12,642,501.91

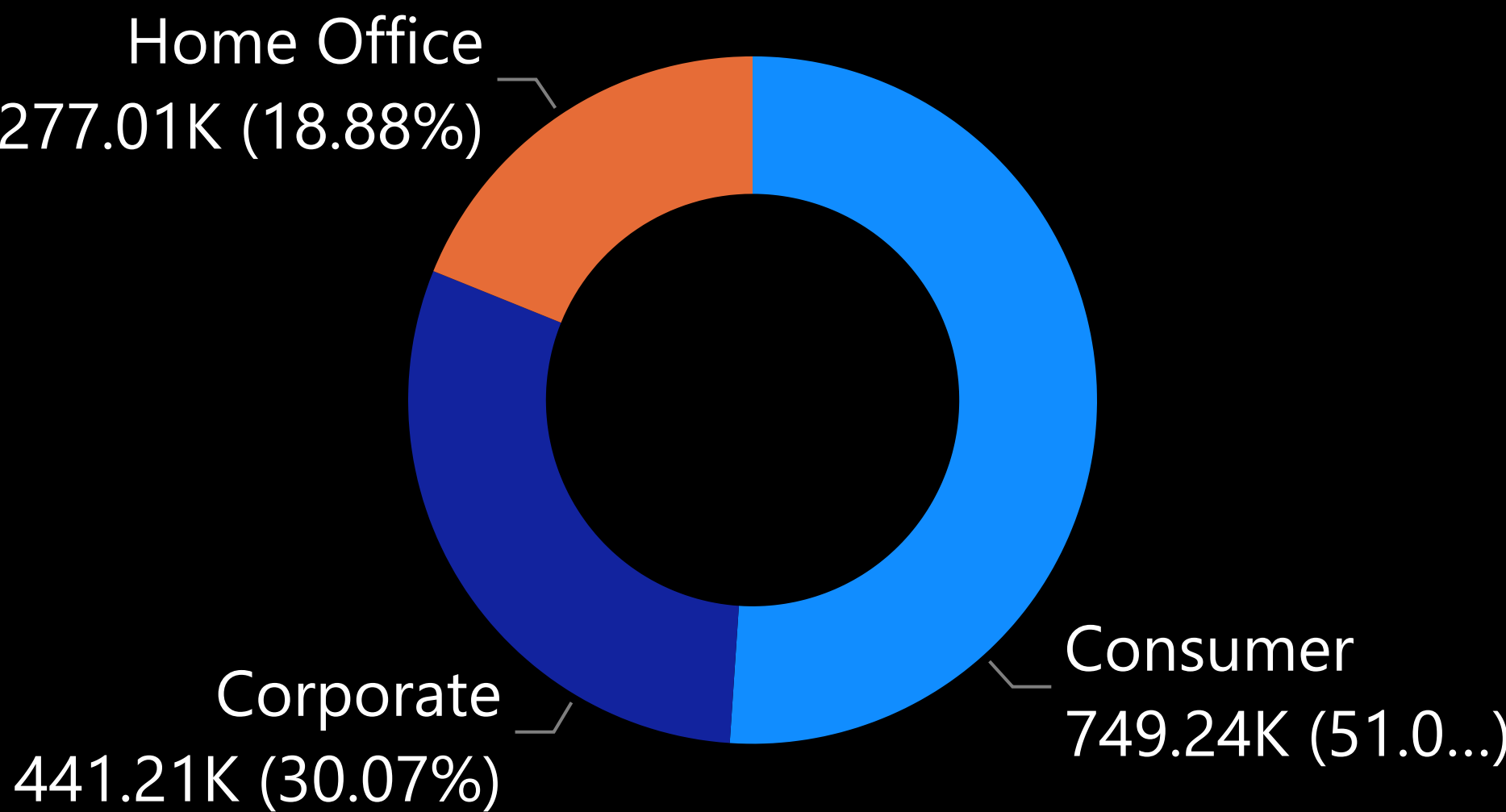
Profit by Year and Quarter



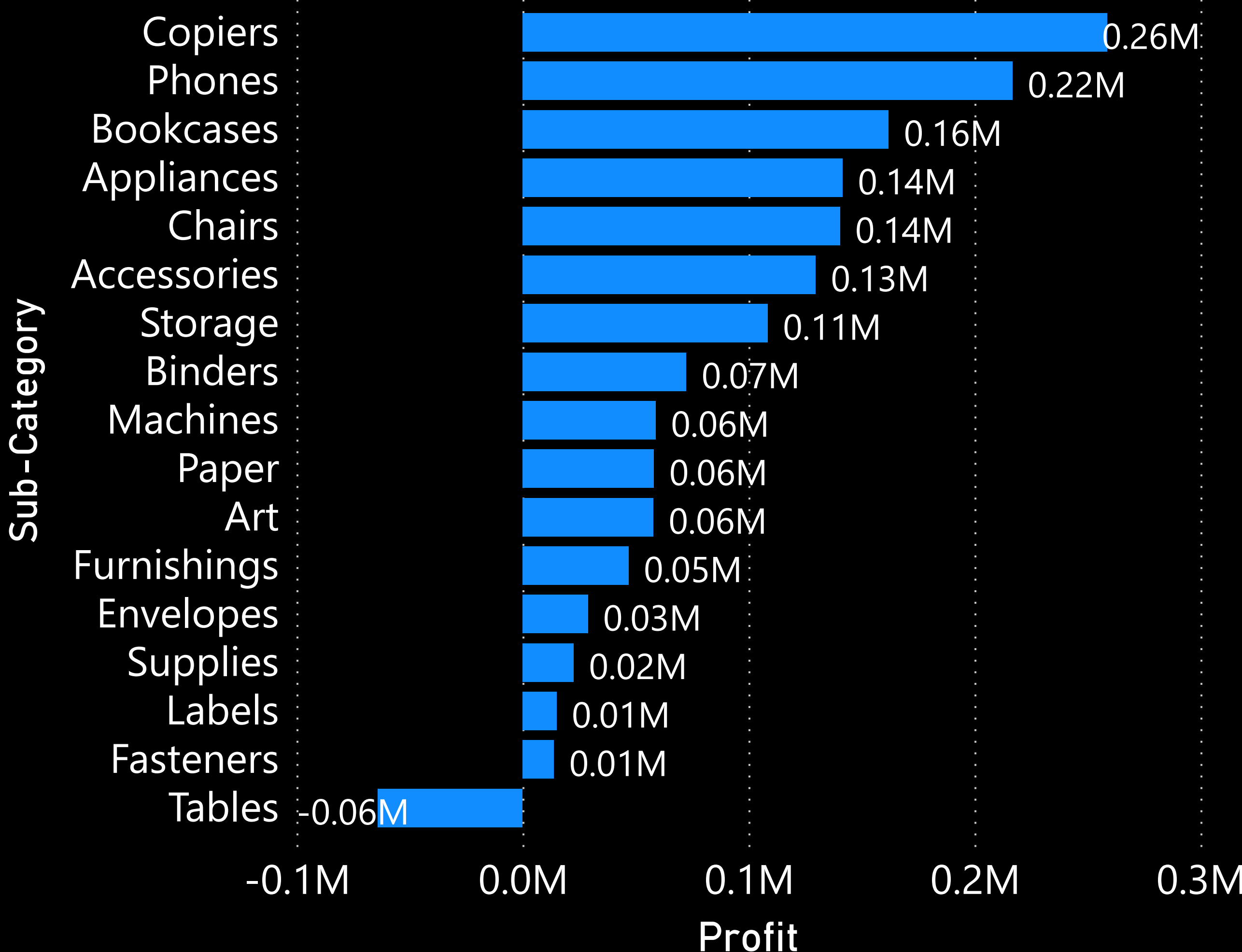
Profit by Category



Profit by Segment



Profit by Sub-Category



Profit by Region

