

# Competitors Sales Analysis for 2019 to 2020

Manufacturer

All

Total Revenue

\$229.99M

362.89M

0.00M

725.78M

Date

1/1/2017

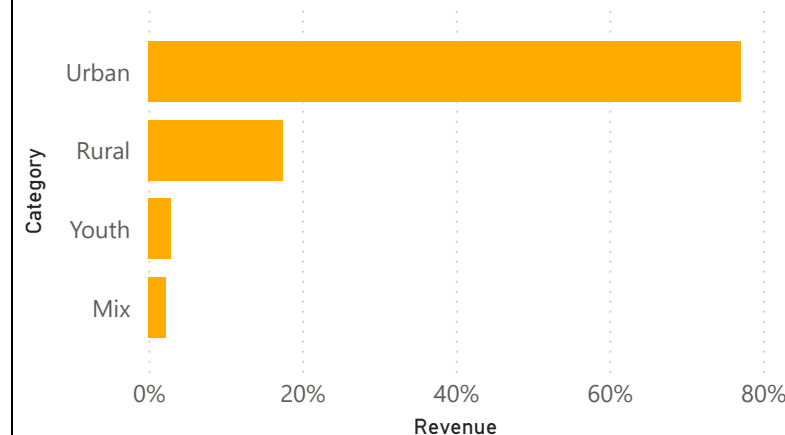
12/31/2021

19.63%

Sintec Market Share

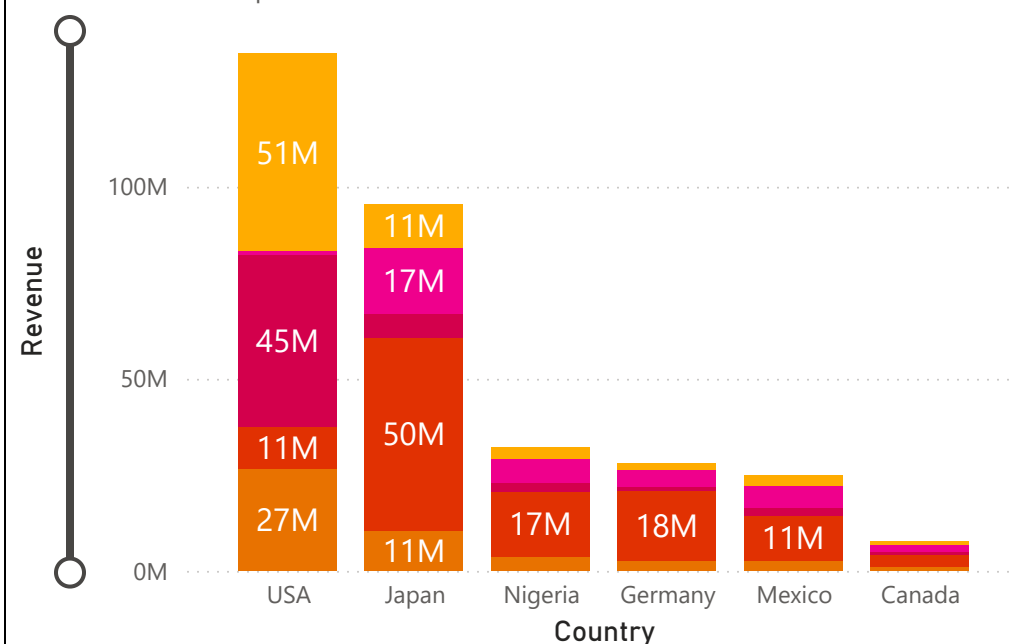
Category	Sum of Revenue	PY Sales	%Growth
⊕ Youth	10,730,209.64	\$6,523,283.655000081	64.49%
⊕ Mix	8,395,722.52	\$5,151,566.122500039	62.97%
⊕ Urban	280,029,932.93	\$176,494,870.597472	58.66%
⊕ Rural	63,735,004.68	\$41,817,656.64249519	52.41%
<b>Total</b>	<b>362,890,869.78</b>	<b>\$229,987,377.0174673</b>	<b>57.79%</b>

Revenue by Category

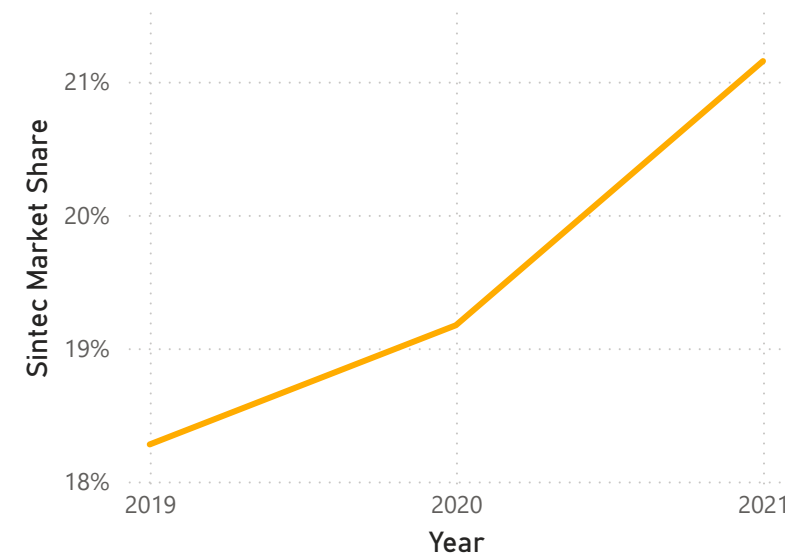


Revenue by Country and Manufacturer

Manufacturer Aquatail Artisans Ductal Ondex Sintec



Sintec Market Share by Year



Manufacturer

Sintec

# Advanced Insights

Date

1/1/2017

12/31/2021

51.47M

Sum of Revenue

\$30.71M

PY Sales

143K

Sum of Units

67.63%

%Growth

