

Coffee Shop Sales Dashboard

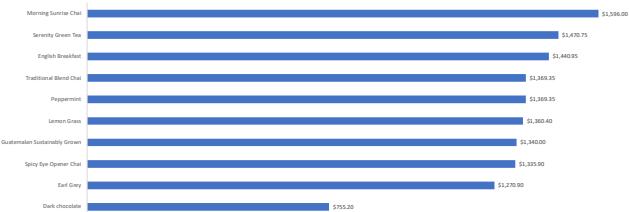
Total Revenue
\$698,812

Total Transactions
149,116

Total Quantity
214,470

Average Order Value
\$4.69

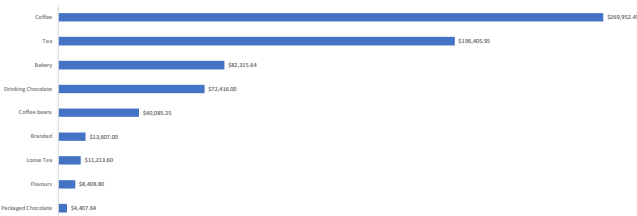
Top 10 Products by Revenue



Monthly Sales Trend (Jan - Jun)



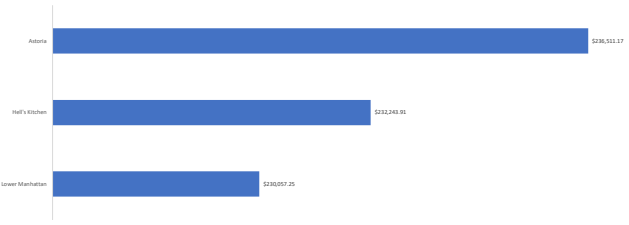
Total Sales by Category



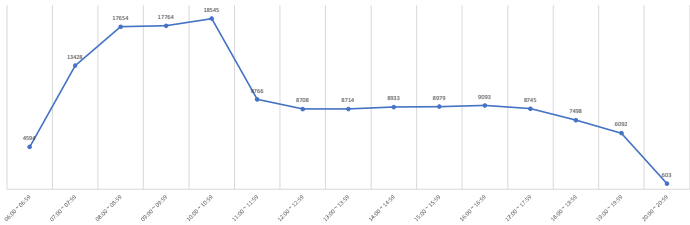
Transactions by Day of Week



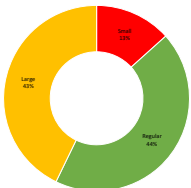
Revenue by Store Location



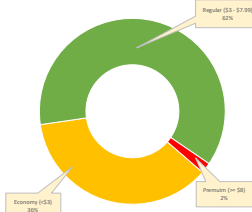
Transactions by Hour



Quantity by Size



Quantity by Price Range



Transactions by Day Part

