

Software Development

Servers and APIs

Module 09

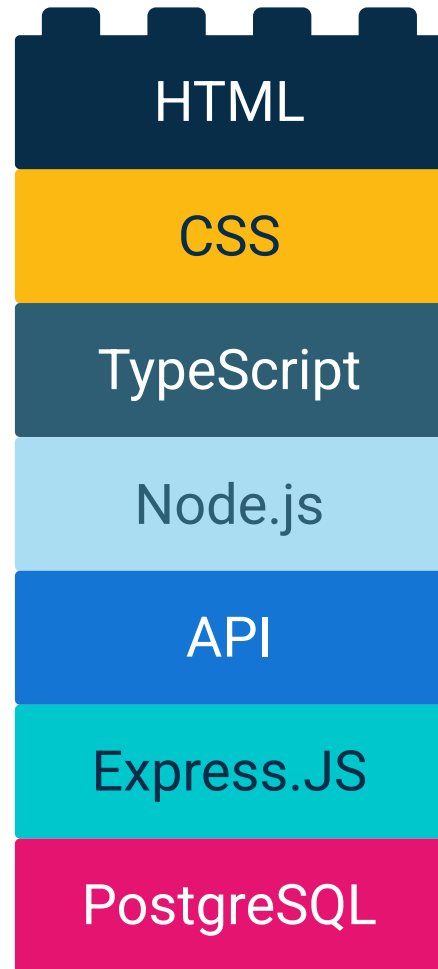


What is **full-stack**
development?



Full-Stack Web Development

Full-stack web development encompasses the suite of tools required to build both the front end and the back end of a web application.



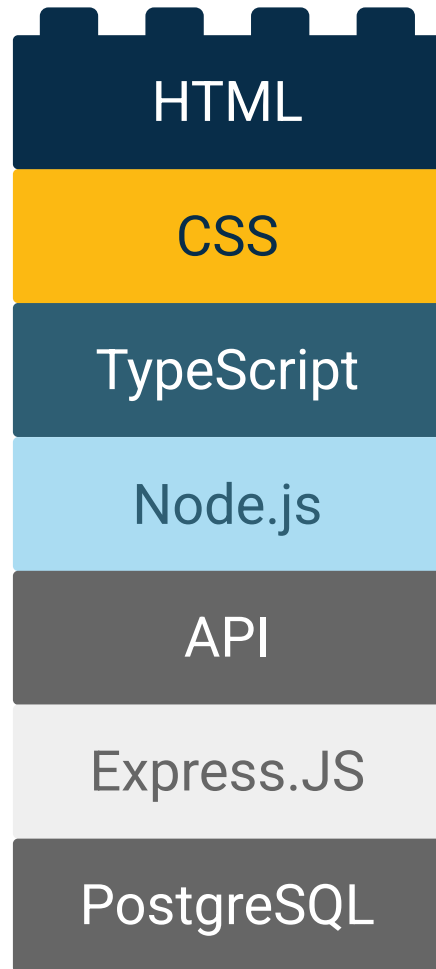


How much of **the stack** do we know?



Client-Side

- So far, we have learned about client-side development, using HTML, CSS, and TypeScript as the three primary components of client-side code.
- We have also learned about Node.js and how to run logic outside the browser, in the back end, or **server-side**.



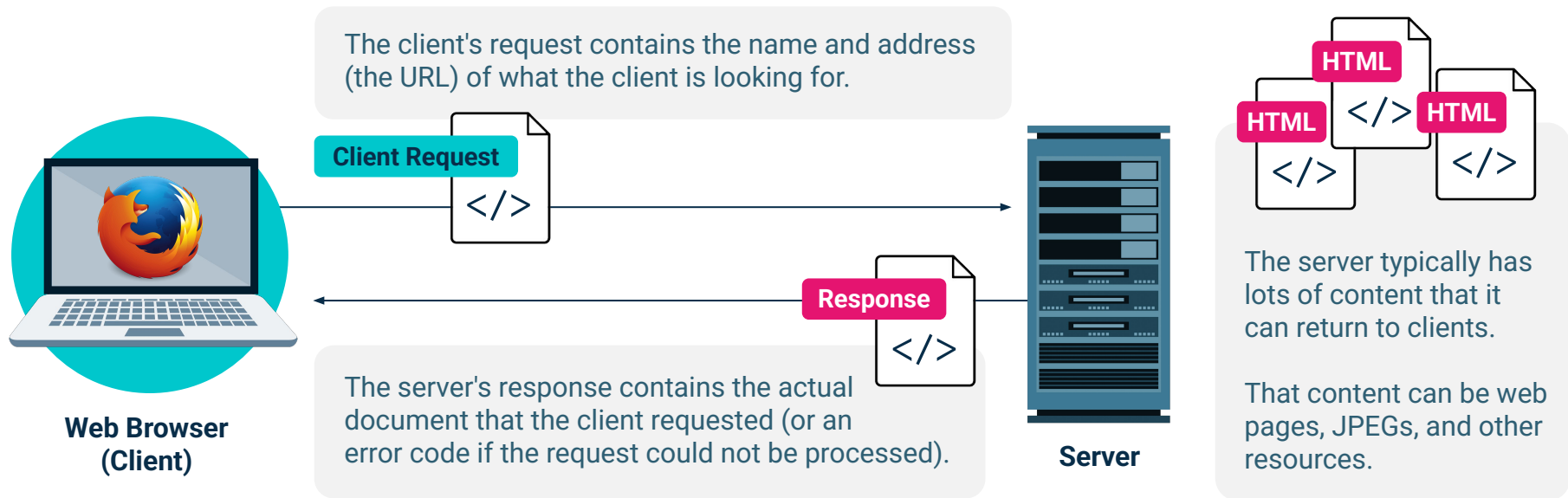


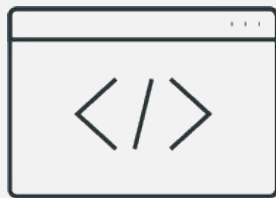
What is the
client-server model?



The Client–Server Model

In modern web applications, there is constant back-and-forth communication between the visuals displayed on the user's browser (the front end) and the data and logic stored on the server (the back end). Clients make requests, and servers respond.





Client

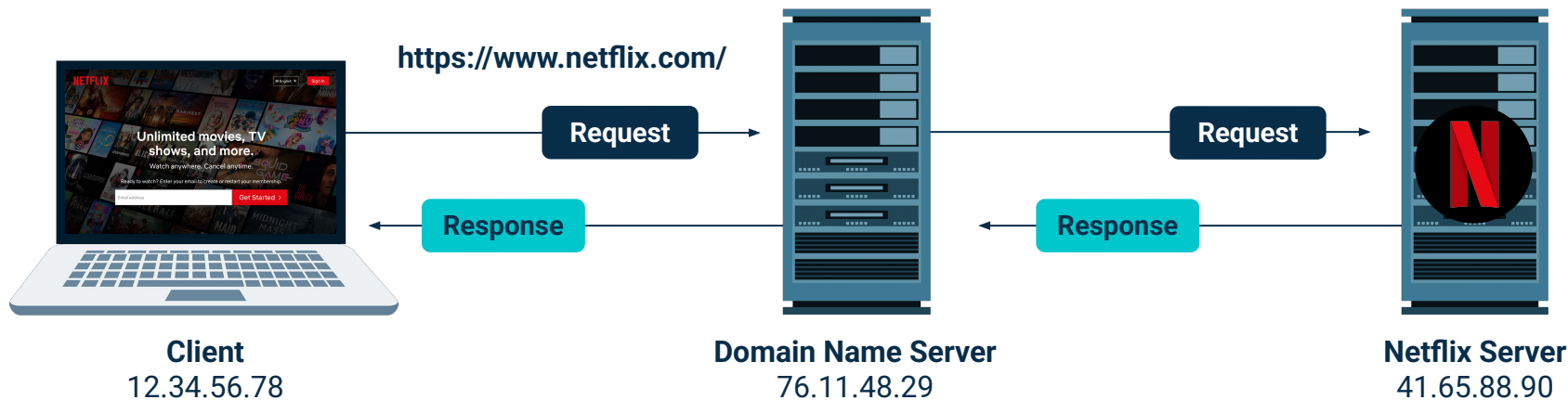


Where do **web**
applications live?



Web Applications Live on Servers

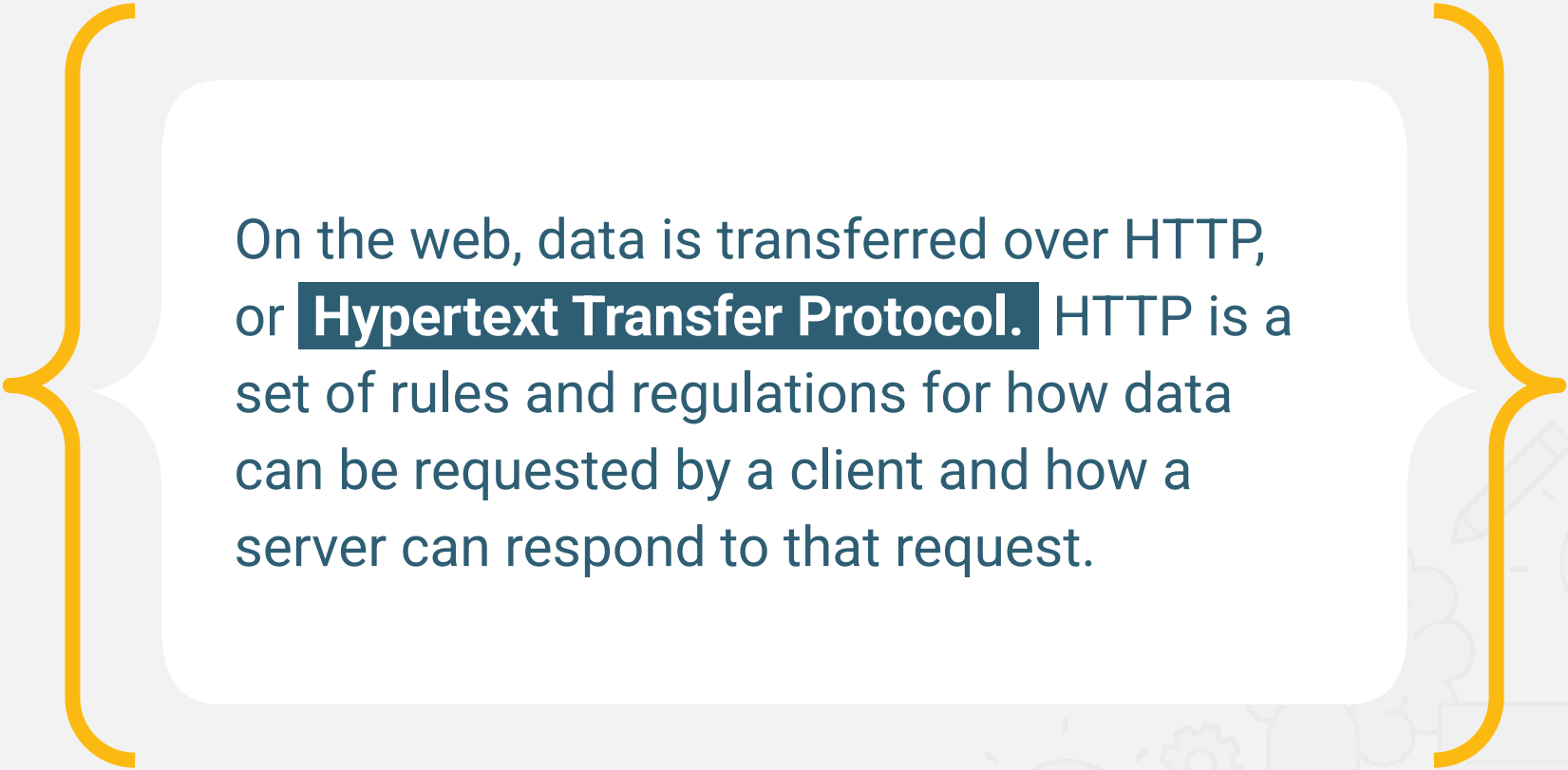
Web servers are typically nothing more than specialized computers running software with the specific task of waiting for an internet request to come in and ask for data in return.






How are these
requests made?



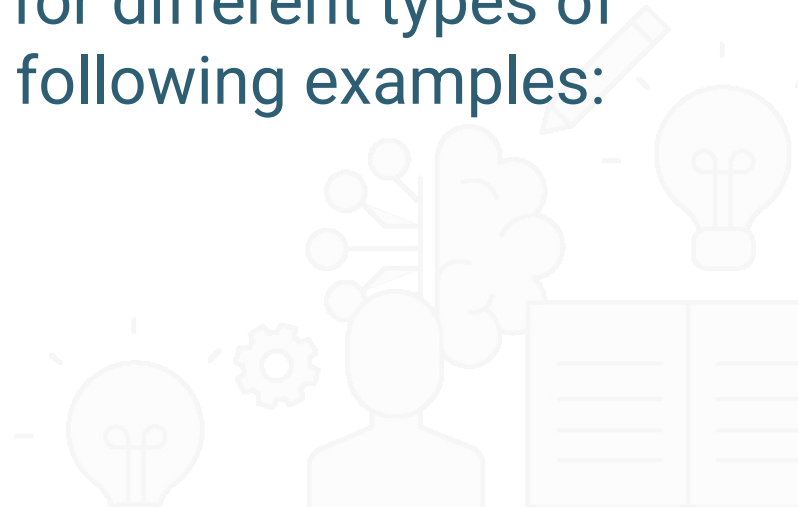


On the web, data is transferred over HTTP, or **Hypertext Transfer Protocol**. HTTP is a set of rules and regulations for how data can be requested by a client and how a server can respond to that request.





Across all internet-connected devices, we constantly make **HTTP requests to web servers** for different types of data, like in the following examples:






We Request Data Over HTTP

- 1 When we visit deployed applications at `<username>.github.io`.
- 2 When our phone or watch automatically updates the weather forecast.
- 3 When we use a media streaming service.

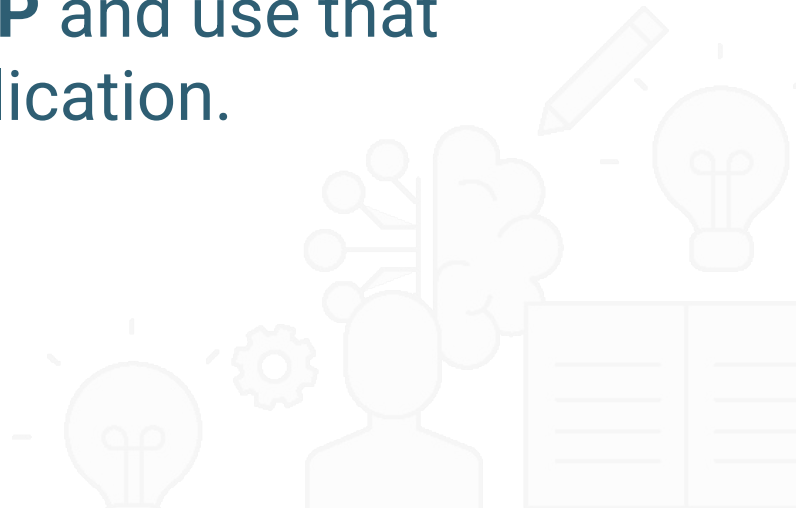


Can we use **data from other servers** in an application?





Yes, we can! We can use a specific functionality to **request data over HTTP** and use that data in an application.



JSON (JavaScript Object Notation)

This data usually comes in a special type of text format known as JSON (JavaScript Object Notation).



JSON (JavaScript Object Notation)

With this data, we can do any of the following in an application:

1 Retrieve weather data to display in an application.

2 Use Google Maps to help create a trip itinerary.

3 Manage Spotify or YouTube playlists.

4 Control lights, alarms, and other devices.

5 And much, much more!




What are **server-side APIs**?





Servers that hold data that we can request are known as **server-side APIs** (Application Programming Interfaces).





– "What is an API?"
(AWS Amazon)

In the context of **APIs**, "**Application**" refers to any software with a distinct function. "**Interface**" can be thought of as a contract of service between two applications. This contract defines how the two communicate using **requests and responses**.





How can we learn to **use**
and implement these
types of **APIs**?



How to Learn Server-Side APIs

Like other APIs we've used, implementing server-side APIs depends on the solution the API provides. Some are very simple, while others are complex and powerful, so we must determine which parts to use, if any.



How to Learn Server-Side APIs

You can try the following strategies to learn more about specific APIs:

- 1 Read the official documentation, and practice with the provided examples.
- 2 Reverse-engineer finished code to see how something was accomplished.
- 3 Build something from scratch and debug it using the Chrome DevTools.
- 4 Ask questions!



What is the **Fetch API**?



What is the Fetch API?

- We use the Fetch API to make requests to a server-side API.
- Fetch will make requests to specific API endpoints and process the response.
- Fetch can notify the API which type of request the client is sending, and which kind of response to return, using HTTP Methods and other options.





What is an **API endpoint**?



What is an API endpoint?

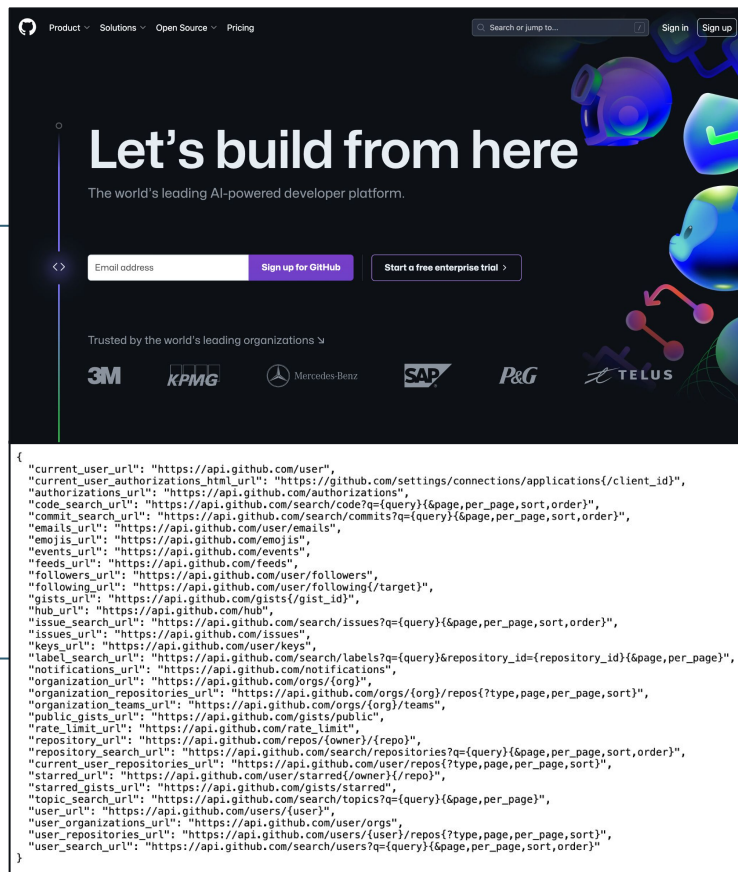
1 An API endpoint is the **address** to the specific location in an API that accepts requests and sends back responses.

2 **Uniform Resource Locators** (URLs) hold these addresses, whether they are web page locations or API endpoints.

Example Endpoint

For example,
github.com leads
to the homepage of
the GitHub website.

Whereas
api.github.com
leads to a page of
JSON data.



Example Endpoint

GET

<http://api.github.com/orgs/nodejs/repos>

Furthermore,
api.github.com
/orgs/nodejs/repos leads to a
massive list of
JSON data.

```
{
  "id": 186749,
  "node_id": "MDEwOJlclG9zaXRvcnkxODY3NDk=",
  "name": "http-parser",
  "full_name": "nodejs/http-parser",
  "private": false,
  "owner": {
    "login": "nodejs",
    "id": 9950313,
    "node_id": "MDEyOjYyZ2FuaXphdGlvbWJkNTAzMTM=",
    "avatar_url": "https://avatars.githubusercontent.com/u/9950313?v=4",
    "gravatar_id": "",
    "url": "https://api.github.com/users/nodejs",
    "html_url": "https://github.com/nodejs",
    "followers_url": "https://api.github.com/users/nodejs/followers",
    "following_url": "https://api.github.com/users/nodejs/following{/other_user}",
    "gists_url": "https://api.github.com/users/nodejs/gists{/gist_id}",
    "starred_url": "https://api.github.com/users/nodejs/starred{/owner}/{repo}",
    "subscriptions_url": "https://api.github.com/users/nodejs/subscriptions",
    "organizations_url": "https://api.github.com/users/nodejs/orgs",
    "repos_url": "https://api.github.com/users/nodejs/repos",
    "events_url": "https://api.github.com/users/nodejs/events{/privacy}",
    "received_events_url": "https://api.github.com/users/nodejs/received_events",
    "type": "Organization",
    "site_admin": false
  },
  "html_url": "https://github.com/nodejs/http-parser",
  "description": "http request/response parser for c",
  "fork": false,
  "url": "https://api.github.com/repos/nodejs/http-parser",
  "forks_url": "https://api.github.com/repos/nodejs/http-parser/forks",
  "keys_url": "https://api.github.com/repos/nodejs/http-parser/keys{/key_id}",
  "collaborators_url": "https://api.github.com/repos/nodejs/http-parser/collaborators{/collaborator}",
  "teams_url": "https://api.github.com/repos/nodejs/http-parser/teams",
  "hooks_url": "https://api.github.com/repos/nodejs/http-parser/hooks",
  "issue_events_url": "https://api.github.com/repos/nodejs/http-parser/issues/events{/number}",
  "events_url": "https://api.github.com/repos/nodejs/http-parser/events",
  "assignees_url": "https://api.github.com/repos/nodejs/http-parser/assignees{/user}",
  "branches_url": "https://api.github.com/repos/nodejs/http-parser/branches{/branch}",
  "tags_url": "https://api.github.com/repos/nodejs/http-parser/tags",
  "blobs_url": "https://api.github.com/repos/nodejs/http-parser/git/blobs{/sha}",
  "git_tags_url": "https://api.github.com/repos/nodejs/http-parser/git/tags{/sha}",
  "git_refs_url": "https://api.github.com/repos/nodejs/http-parser/git/refs{/sha}",
  "trees_url": "https://api.github.com/repos/nodejs/http-parser/git/trees{/sha}",
  "statuses_url": "https://api.github.com/repos/nodejs/http-parser/statuses{/sha}",
  "languages_url": "https://api.github.com/repos/nodejs/http-parser/languages",
  "stargazers_url": "https://api.github.com/repos/nodejs/http-parser/stargazers",
  "contributors_url": "https://api.github.com/repos/nodejs/http-parser/contributors",
  "subscribers_url": "https://api.github.com/repos/nodejs/http-parser/subscribers",
  "subscription_url": "https://api.github.com/repos/nodejs/http-parser/subscription",
  "commits_url": "https://api.github.com/repos/nodejs/http-parser/commits{/sha}",
  "git_commits_url": "https://api.github.com/repos/nodejs/http-parser/git/commits{/sha}",
  "comments_url": "https://api.github.com/repos/nodejs/http-parser/comments{/number}"
}
```

/orgs/nodejs/repos is the
endpoint for
that specific
list of data.



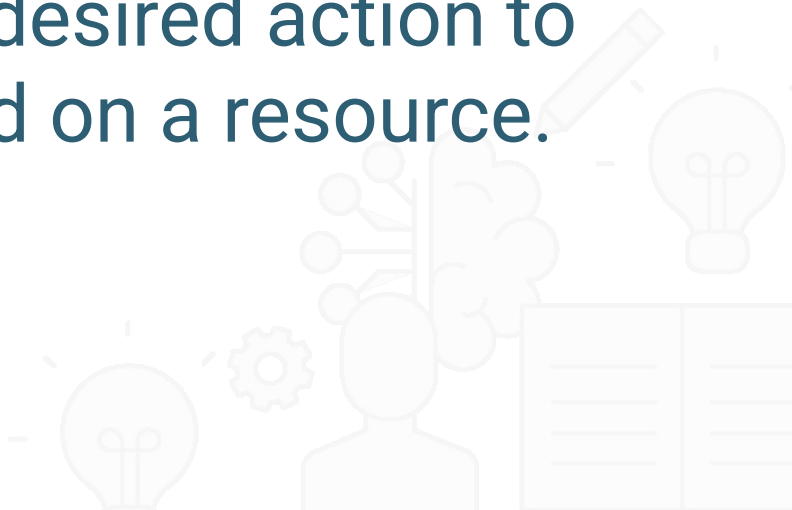
What are the **HTTP**
methods?





– MDN Web Docs,
HTTP request methods

HTTP methods are a defined set of request methods that indicate the desired action to be performed on a resource.






We will use four main HTTP methods. These methods perform the following actions: **Create, Read, Update, and Delete** (CRUD).



HTTP methods

However, HTTP uses the following syntax for these CRUD methods:

POST	Submits data to the specified resource, often causing a change on the server. (CREATE)
GET	Retrieves a resource from the server. (READ)
PUT	Replaces a specified resource with a payload. (UPDATE)
DELETE	Deletes a specified resource. (DELETE)

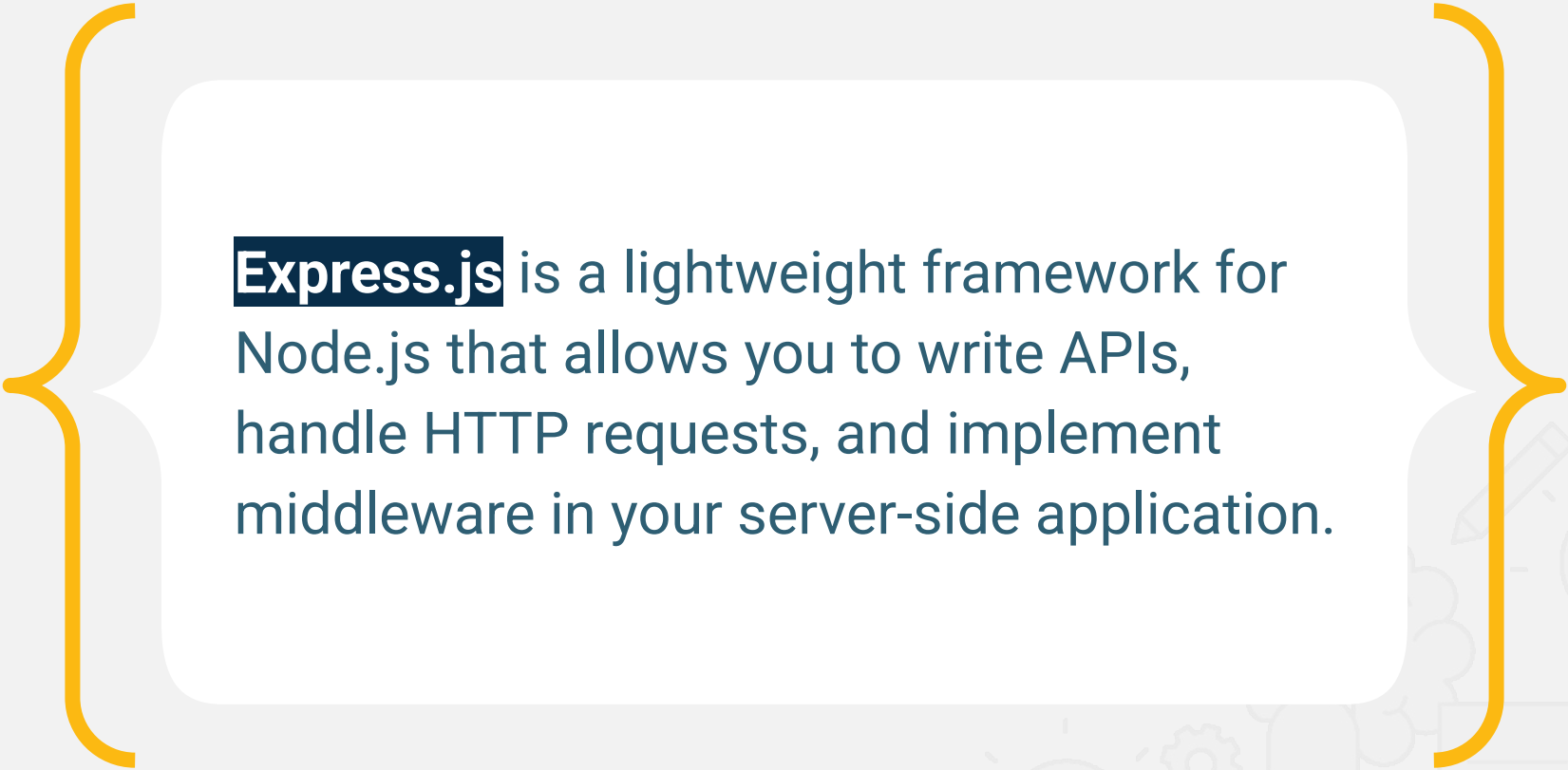


Server

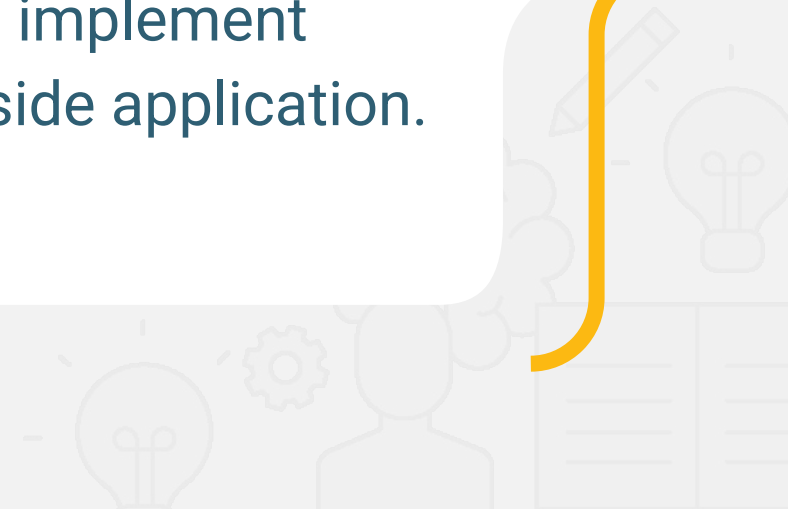


What is **Express.js**?





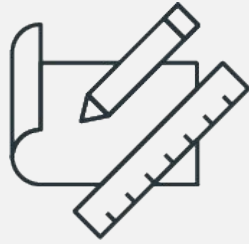
Express.js is a lightweight framework for Node.js that allows you to write APIs, handle HTTP requests, and implement middleware in your server-side application.



Express.js

- 1 **Express.js** exists on the back end of an application.
- 2 **Express.js** is considered the de facto standard for creating routes in **Node.js** applications.


express



Tools



What is **Vite**?



What Is Vite?



When developing an application using TypeScript, HTML, and CSS, you will quickly discover that the TypeScript Compiler (**tsc**) will only compile the **.ts** files, which makes it tedious to get the correct files to talk to each other.



To avoid this problem, we will use a build tool called **Vite**.



Vite will bundle and run all of our client-side code together.



What is **async/await**?





Async/await is a feature that makes asynchronous code look and behave more like synchronous code, improving the readability and maintainability of code that involves asynchronous operations. It's built on top of Promises, but it provides a more elegant way to work with them.



What are some differences
between **Promises** and
async/await?



Some of the Differences Between Promises and Async/Await:

Promises:

- Using `.then()` and `.catch()` to handle asynchronous operations can lead to nested structures and return new Promises in each step.

Async/await:

- Using `async` and `await` keywords leads to a more linear and readable code structure and assigns values directly from asynchronous operations.



Instructor **Demonstration**

Mini-Project



Questions?





The End