

102K

Total encounters

11.16%

Readmission Rate (30d)

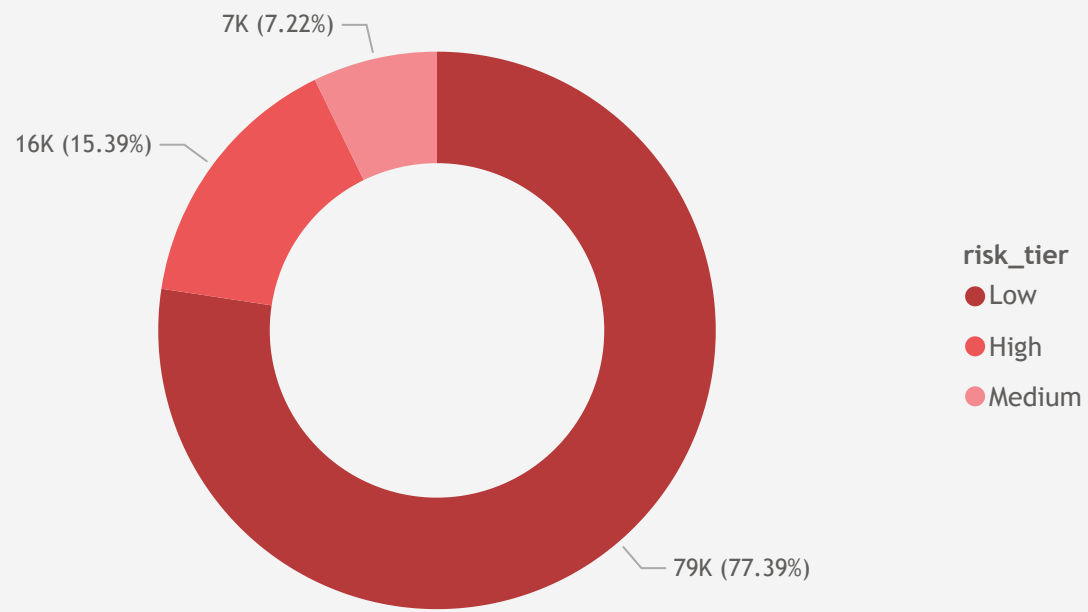
42.09%

Average Predicted risk

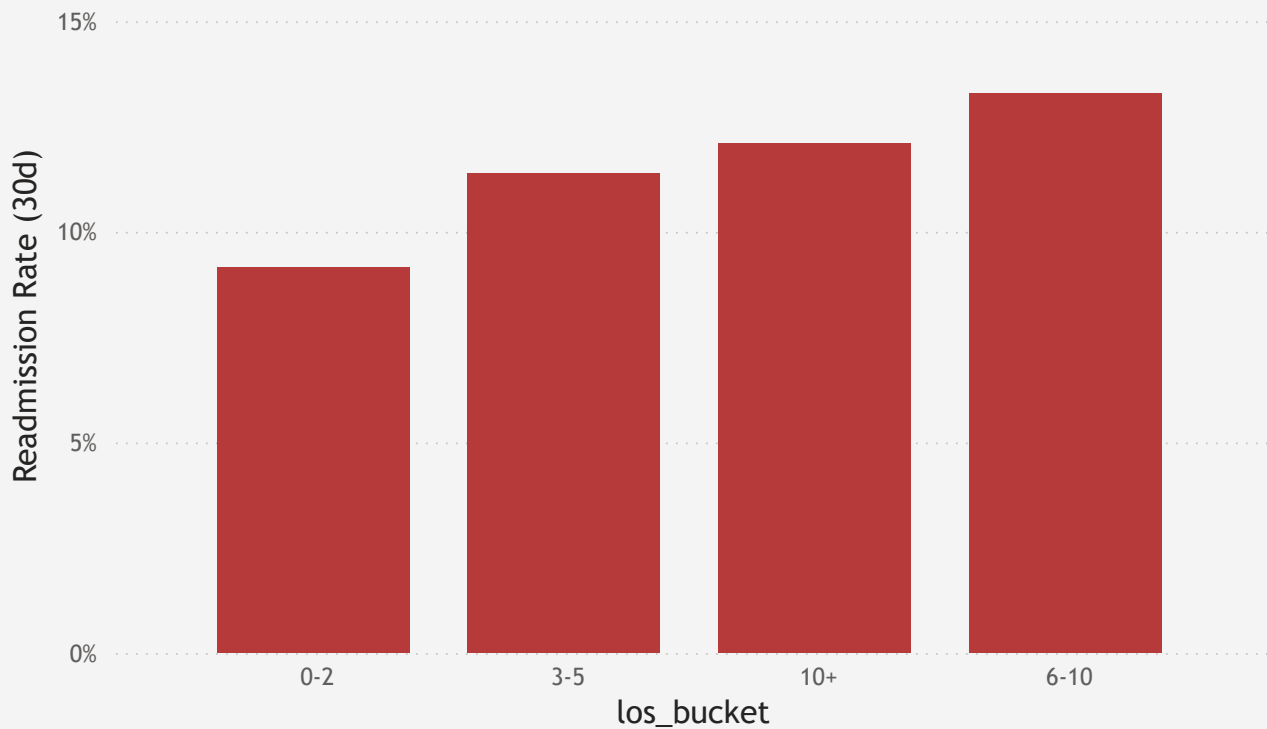
22.61%

Flagged % (High + medium)

Total encounters by risk_tier



Readmission Rate (30d) by los_bucket



risk_tier

High

Low

Medium

los_bucket

All

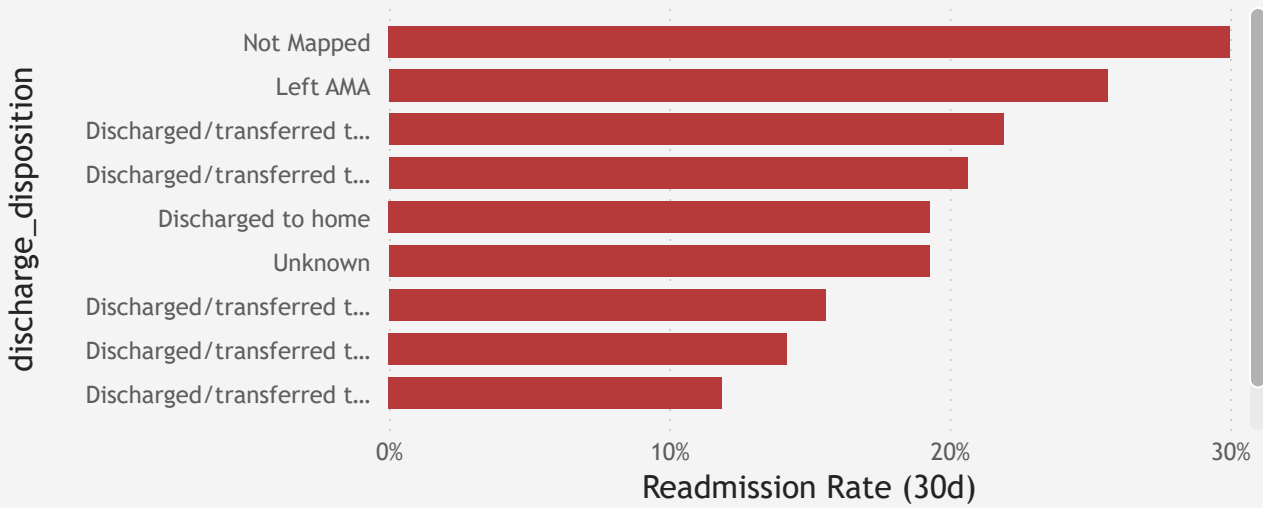
admission_type

All

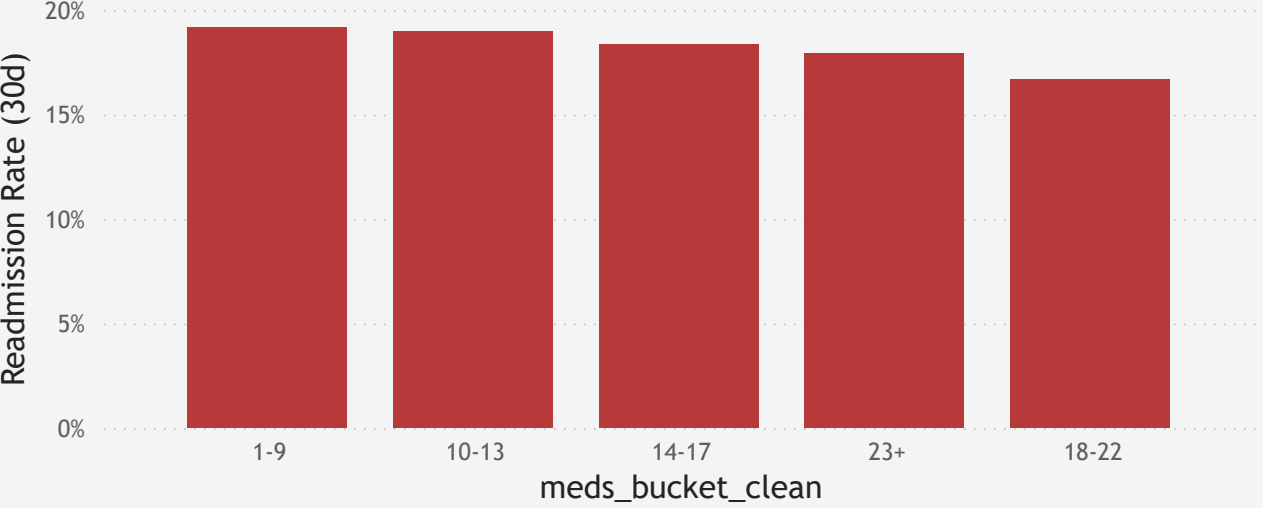
age

All

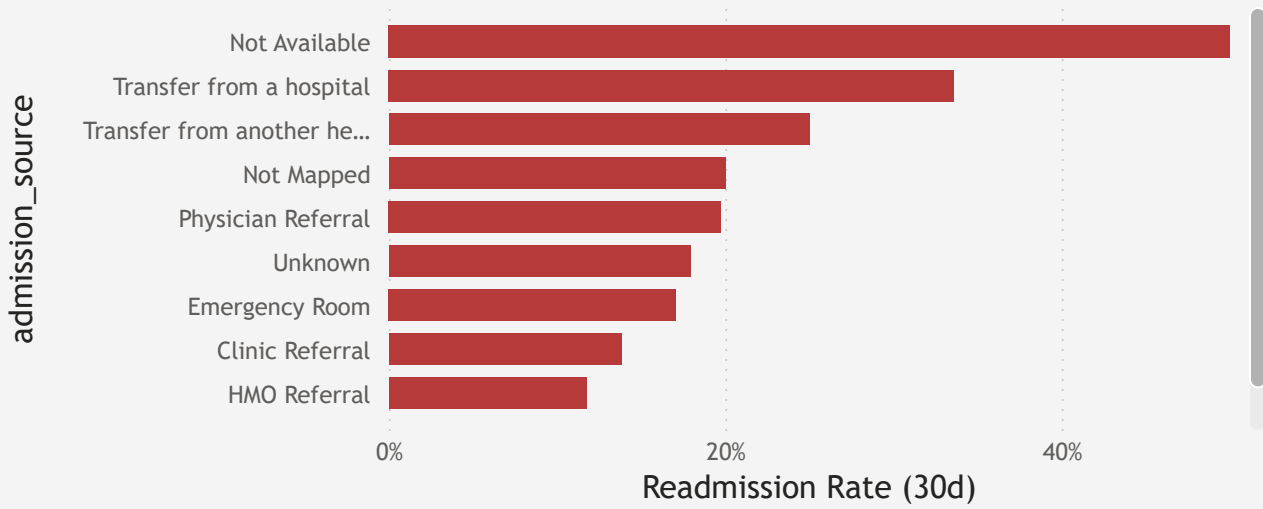
Readmission Rate (30d) by discharge_disposition



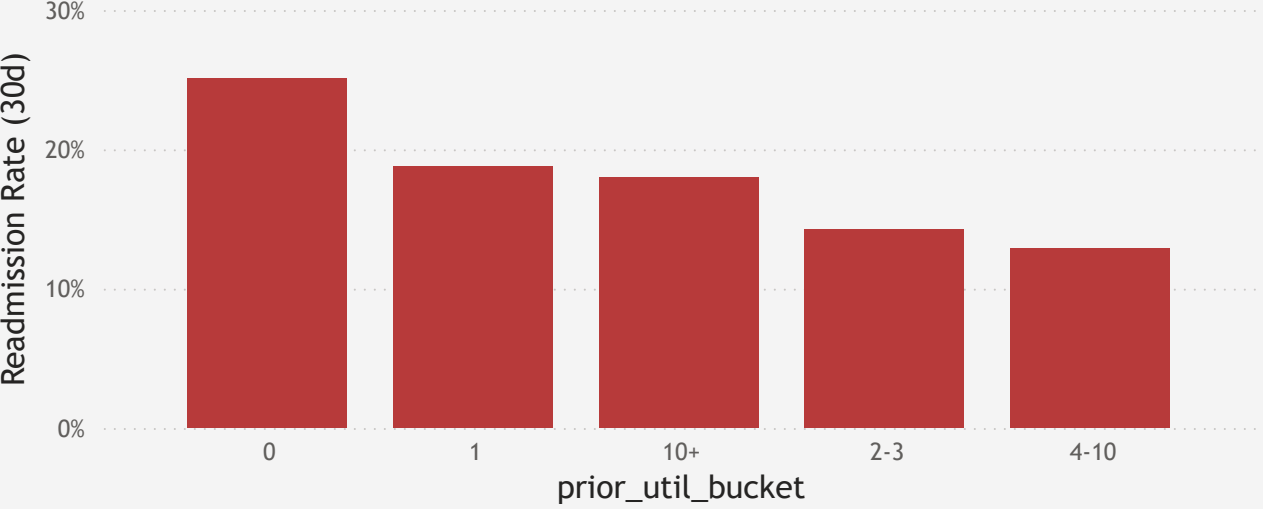
Readmission Rate (30d) by meds_bucket_clean



Readmission Rate (30d) by admission_source



Readmission Rate (30d) by prior_util_bucket



risk_tier

High

Low

Medium

los_bucket

All

admission_type

All

age

	readmit_prob	risk_tier	age	gender	race	Sum of time_in_hospital	Sum of num_medications	Sum of number_inpatient	Sum of number_emergency
79K	0.55	Low	[40-50)	Female	Caucasian	4	22	0	0
High Risk Encounter	0.55	Low	[30-40)	Female	Caucasian	6	19	0	0
	0.55	Low	[60-70)	Female	Caucasian	3	14	1	0
	0.55	Low	[70-80)	Female	Caucasian	11	25	3	0
	0.55	Low	[70-80)	Male	Caucasian	2	13	1	0
	0.55	Low	[80-90)	Female	Caucasian	4	7	1	0
	0.55	Low	[70-80)	Male	Caucasian	2	8	2	0
	0.55	Low	[70-80)	Male	Caucasian	1	16	0	0
	0.55	Low	[50-60)	Male	Caucasian	2	9	2	0
	0.55	Low	[90-100)	Female	Caucasian	3	16	3	0
	0.55	Low	[70-80)	Male	Caucasian	3	16	1	0
	0.55	Low	[70-80)	Male	Caucasian	6	24	0	0
	0.55	Low	[40-50)	Male	Caucasian	7	16	2	0
	0.55	Low	[60-70)	Male	Caucasian	2	15	2	0
	0.55	Low	[70-80)	Male	Caucasian	5	13	2	0
	0.55	Low	[50-60)	Male	Caucasian	5	31	0	0
	0.55	Low	[80-90)	Male	Caucasian	3	16	1	0
	0.55	Low	[70-80)	Female	Caucasian	14	40	1	0
	0.55	Low	[70-80)	Male	Caucasian	6	16	0	0
	0.55	Low	[60-70)	Male	Caucasian	5	19	1	0
	0.55	Low	[60-70)	Female	Caucasian	4	30	2	0
	0.55	Low	[70-80)	Female	Caucasian	8	17	0	1
	0.55	Low	[60-70)	Female	Other	5	16	1	0
	0.55	Low	[70-80)	Female	Caucasian	3	15	1	0
	0.55	Low	[70-80)	Female	Caucasian	10	25	0	0
	0.55	Low	[50-60)	Male	Caucasian	8	12	1	0
	0.55	Low	[60-70)	Female	Caucasian	12	21	2	0
	0.55	Low	[70-80)	Male	Caucasian	3	9	0	0