

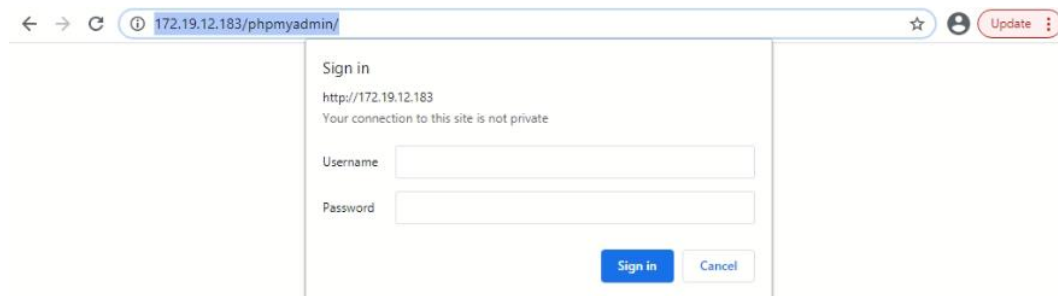
# 1. Credentials

SERVER	IP ADDRESS	USERNAME	PASSWORD
PRODUCTION	172.19.12.180	root	devgdc2019#
DEVELOPMENT	172.19.12.181	root	prodgdc2019#
Q.A	172.19.12.182	root	proddbdc2019#
DATABASE	172.19.12.183	backup_app	backupappgdc2019#

SERVER DATABASE	IP ADDRESS	USERNAME	PASSWORD	DATABASE NAME
PRODUCTION	172.19.12.183	gdccrmprod01	Microbizone1#2020	greenfieldcrmprod
DEVELOPMENT	172.19.12.181	root		greenfield_demodev
Q.A	172.19.12.182	root		greenfieldcrm

## 2. How to back up database?

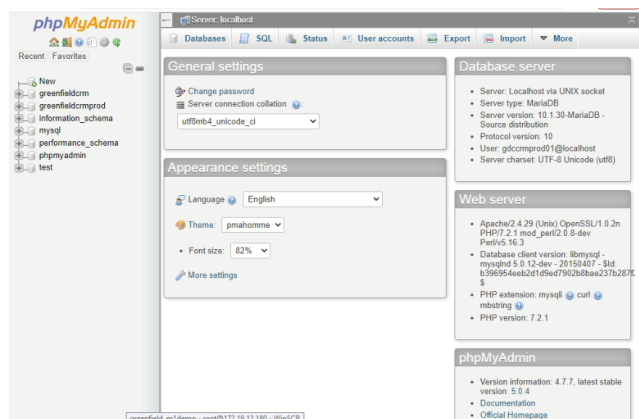
STEP 1: Go to <http://172.19.12.183/phpmyadmin/>



STEP 2: Login

Username: **gdccrmprod01** | Password: **Microbizone1#2020**

Then you redirect to:



STEP 3: Click export button



STEP 4: Look for **Export method** choose **Custom - display all possible options**

**Export method:**

☐ Quick - display only the minimal options

☒ Custom - display all possible options

STEP 5: In **Databases** click unselect then select **greenfieldcrmprod**

**Databases:**

Select all / Unselect all


greenfieldcrm

greenfieldcrmprod

phpmyadmin

test

STEP 6: Scroll down to the bottom then click **GO**



Then file will automatically download

