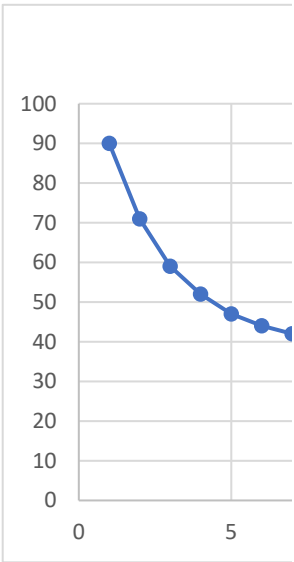
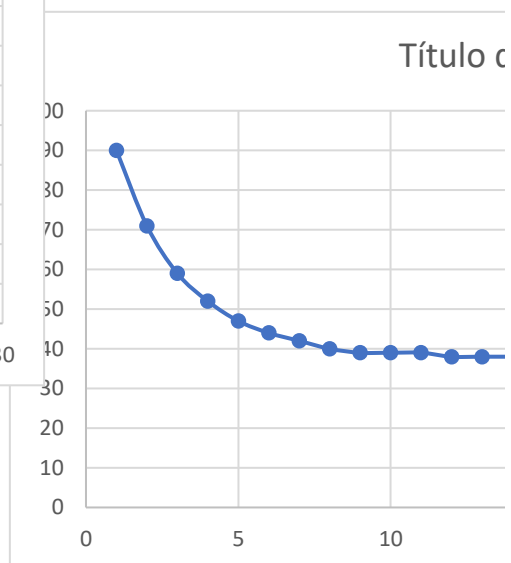
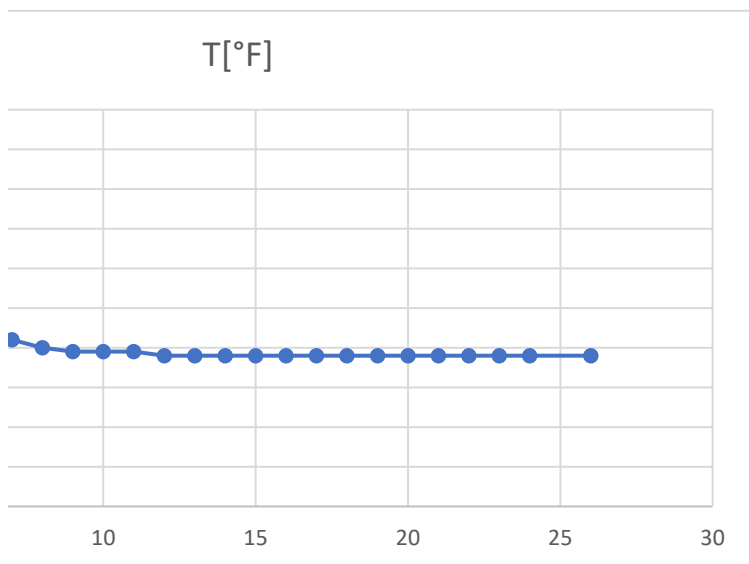


Ts[°F]	T0[°F]	k	t(hrs)	T[°F]
38	120	0,45	3	59

t(hrs)	T[°F]
1	90
2	71
3	59
4	52
5	47
6	44
7	42
8	40
9	39
10	39
11	39
12	38
13	38
14	38
15	38
16	38
17	38
18	38
19	38
20	38
21	38
22	38
23	38
24	38
26	38





del gráfico

