

# INSURANCE CLAIMS REPORT

GENDER SELECTION

F

M

Total Claimants

8.753K

Average Age

44.84

Average Income

\$61.5...

Average Amount of Claims

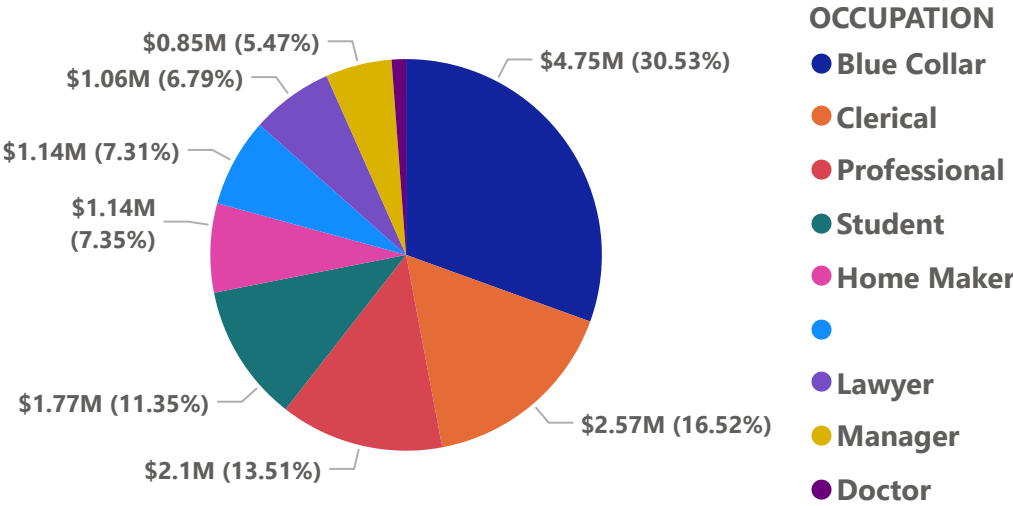
\$1.51...

Maximum value of bluebook

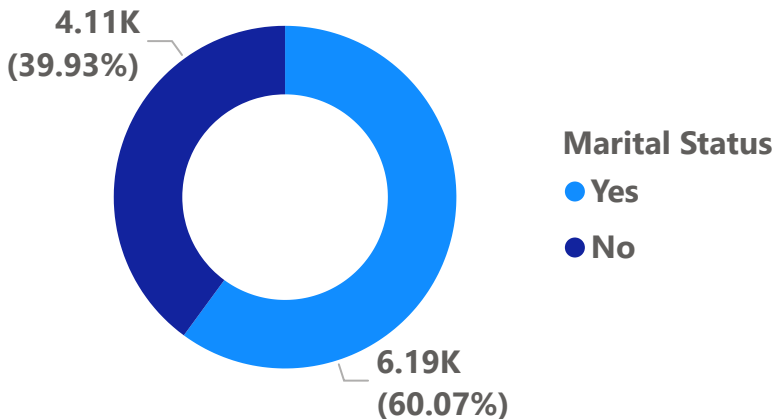
\$69.7...

Year	Sum of CLM AMT	Sum of INCOME	Sum of BLUEBOOK	Sum of HOME VA
1951	\$501,958	\$29,819,298	\$7,734,510	\$71,730,94
1952	\$523,147	\$28,234,600	\$7,125,790	\$76,029,75
1953	\$538,840	\$30,783,451	\$8,197,290	\$75,885,08
1954	\$665,664	\$27,005,970	\$7,302,090	\$69,837,87
1955	\$450,548	\$26,075,396	\$6,394,200	\$63,010,35
1956	\$580,273	\$26,180,764	\$6,872,390	\$62,051,58
1957	\$878,714	\$24,475,654	\$6,447,340	\$62,220,57
1958	\$561,451	\$23,700,267	\$6,658,530	\$58,836,14
1959	\$540,938	\$20,958,107	\$5,713,270	\$53,912,42
1960	\$752,362	\$19,866,794	\$5,625,440	\$51,572,09
1961	\$561,362	\$17,559,252	\$4,965,480	\$43,755,12
Total	\$15,569,067	\$599,219,417	\$161,328,530	\$1,503,045,40

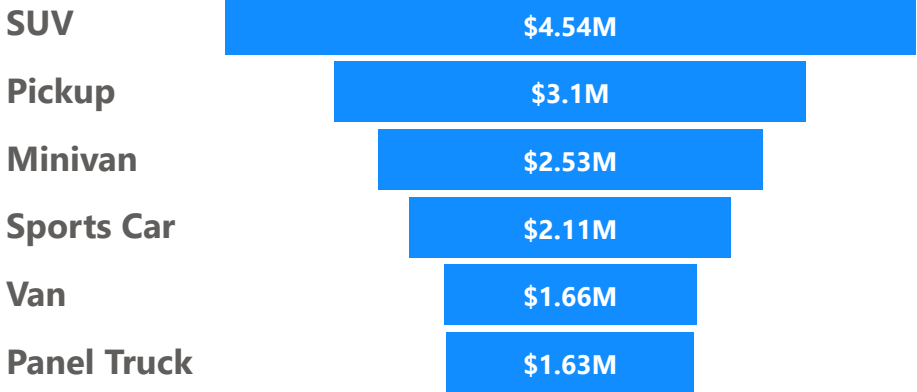
Occupation by Claims Amount



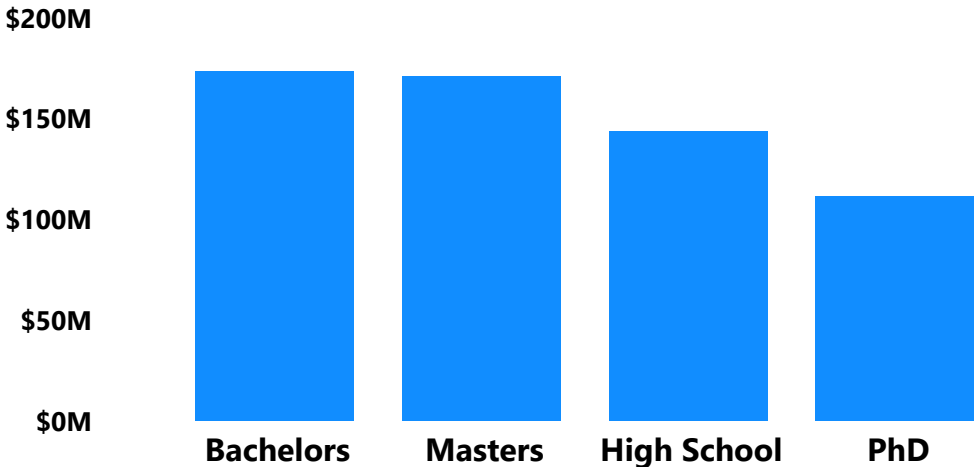
Claimants by Marital Status



Claim Amount by Car Type



Total Income by Education



Bluebook by City

