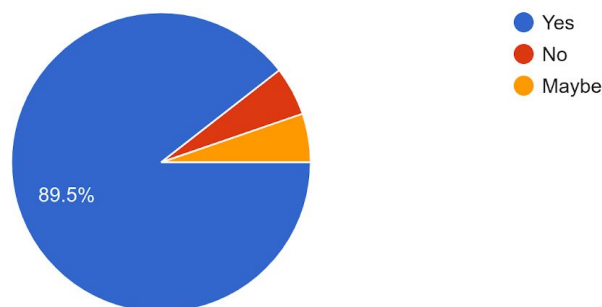


Descriptive Analysis of the Raw Data

The prepared questionnaire has received 57 organic response count. In this section we present the descriptive analysis on the dataset. There were around 12 questions in the questionnaire which can be quantitatively analyzed. Followings are the analysis summary.

Will you vote in the upcoming Presidential election?

57 responses

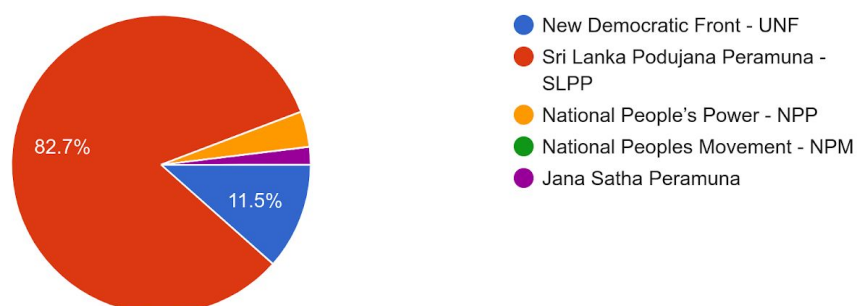


Out of the total respondents 89.5% are willing to vote in the upcoming presidential election.

When looking at the following 2 charts 82.7% of respondents says that SLPP candidate will win the upcoming presidential election in there area, But 79.2% of respondents are willing to SLPP candidate. There is a small portion of uncertainty in the given answers.

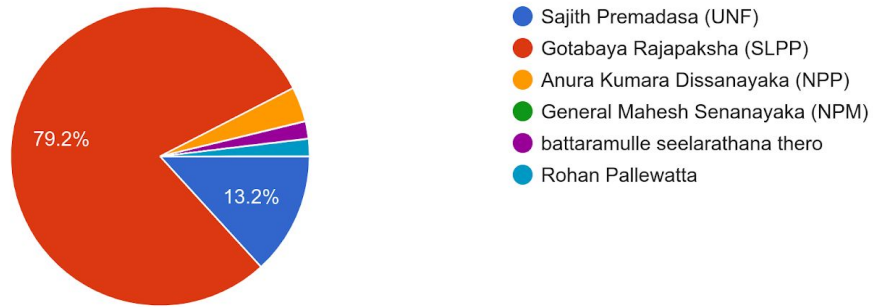
In your opinion, which party is more likely to win the next presidential election in your area?

52 responses



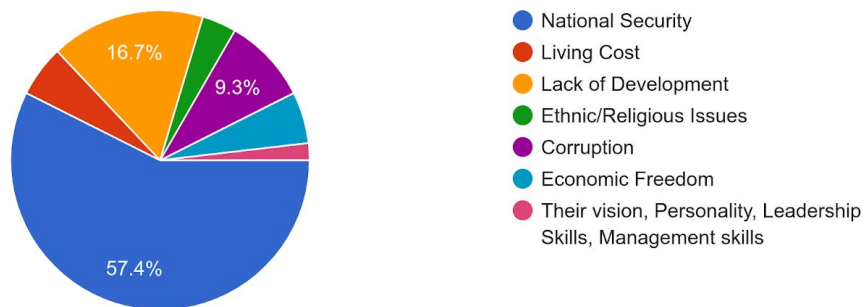
To whom you are voting in this election ?

53 responses



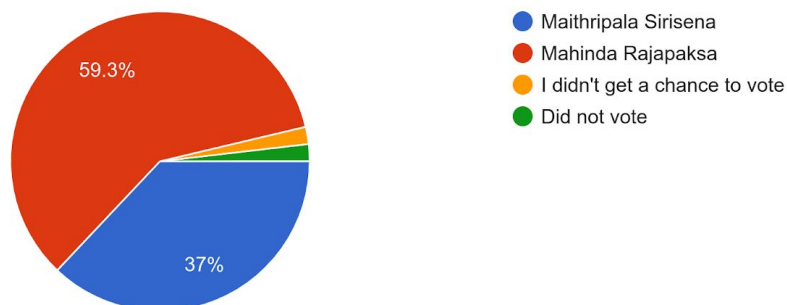
While deciding who to vote for in this presidential election, what is the most important electoral issue for you?

54 responses



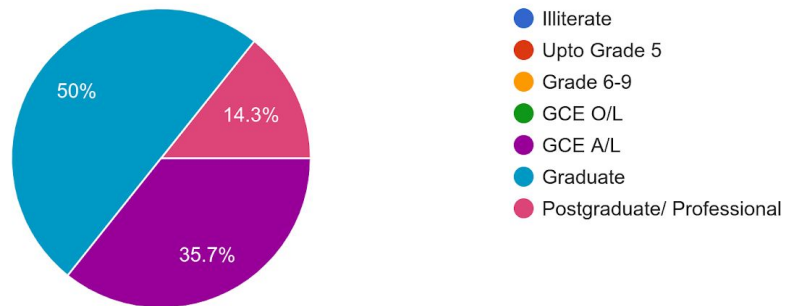
Who did you vote for in the last presidential election?

54 responses



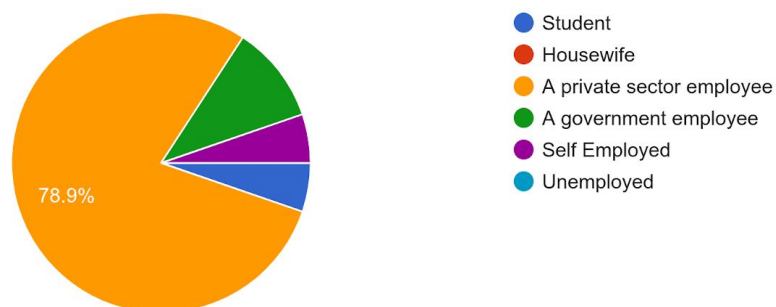
Your Highest Education level

56 responses



What is your current employment status?

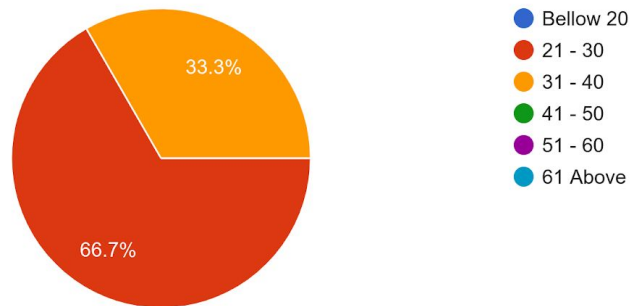
57 responses



Almost all respondents have education level at least GCE A/L, out of those around 64% are graduate or postgraduate qualified personnel. Also 78.9% of respondents are Private Sector Employees. According to those results we can identify most of the respondents are well educated people. Therefore this study will not represent all the sectors in Sri Lanka, but educated and mostly private sector employees opinion will be reflected.

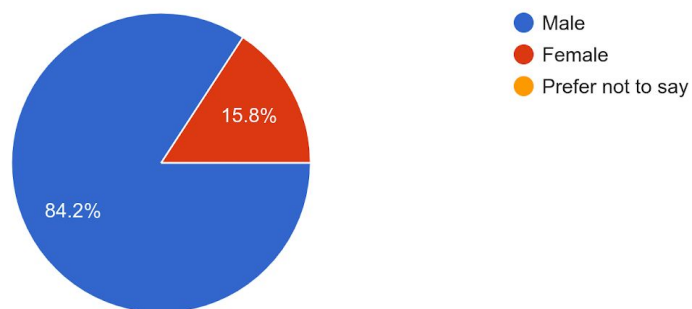
Age Group

57 responses



Gender

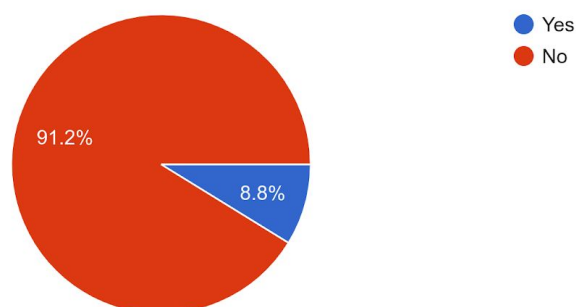
57 responses



All the respondents are in age between 21-40. Also 84.2% of respondents are male

Are you a first-time voter?

57 responses



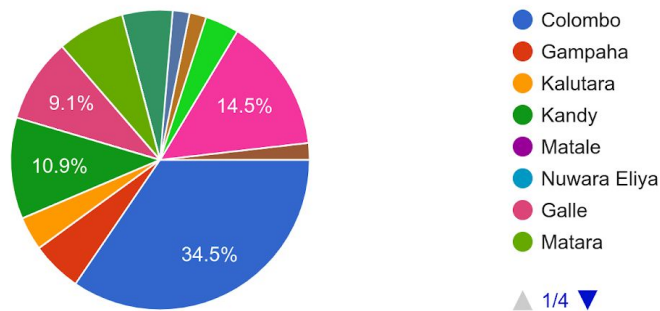
Ethnicity

57 responses



District

55 responses



All the respondents are Sinhalese and 8.8% are first time voters. Geographically 34.5% of respondents are from Colombo district.