

# Employee Insights

April, 2022

May, 2022

June, 2022

Attendance %

91.83%

WFH %

10.00%

SL %

1.10%

Total Working days

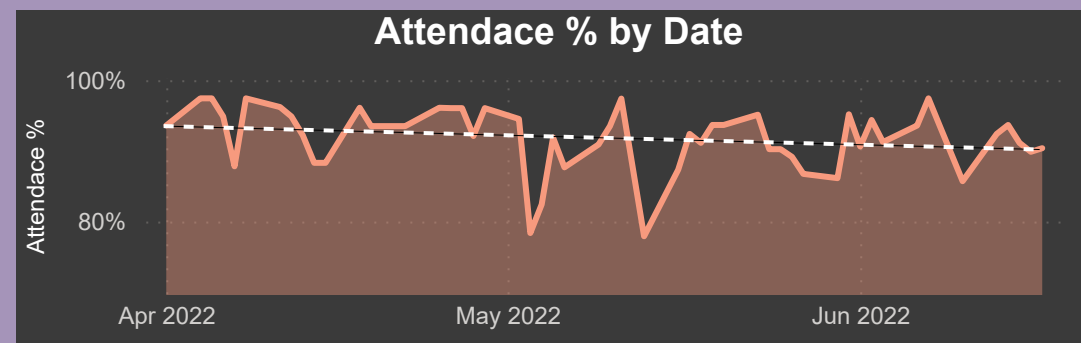
4369

Total Present days

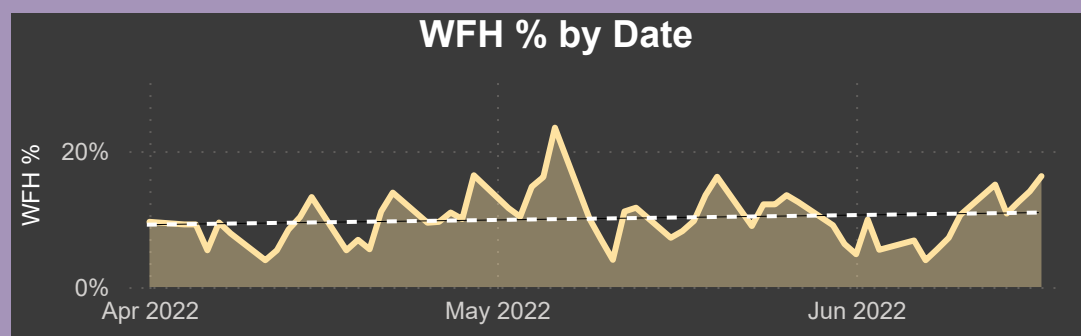
4,012

Name	Attendance %	WFH %	SL %
Mckayla Parker	91.07%	1.96%	5.36%
Myla Klein	91.07%	3.92%	1.79%
Nehemiah Diaz	91.07%	17.65%	1.79%
Rodrigo Price	91.07%	13.73%	1.79%
Sofia Solis	91.07%	0.00%	0.00%
Weston Horton	91.07%	1.96%	0.00%
Caylee Meadows	92.00%	13.04%	0.00%
Briley Orr	92.86%	5.77%	0.00%
Cason David	92.86%	1.92%	2.68%
Faith Hamilton	92.86%	0.00%	1.79%
Xiomara Ruiz	92.86%	1.92%	3.57%
Chad Macias	93.02%	17.50%	0.00%
Aditya Walls	93.33%	7.14%	0.00%
Kiana Mcmillan	93.33%	0.00%	0.00%
Kayleigh Kennedy	94.12%	0.00%	0.00%
Salvatore Hendrix	94.44%	44.12%	2.78%
Total	91.83%	10.00%	1.10%

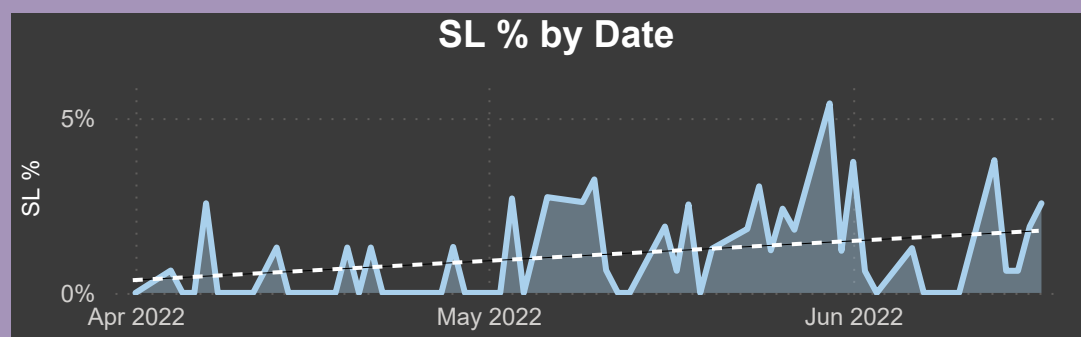
Name	01 April 2022	04 April 2022	05 April 2022	06 April 2022
Aditya Walls				
Adriel Pace	P	P	P	P
Adyson Moyer	P	P	P	P
Alexander Davenport				
Alyson Huber				
Ana Little	P	P	HPL	P
Andrew Cummings	P	P	P	P
April Ayers	P	P	P	P
Athena Rios				
Ayanna Atkins	WFH	P	P	P
Bo Cordova	P	P	P	P
Boston Morse	P	P	P	P
Briley Orr	P	P	P	P
Cason David	P	HSL	P	P
Caylee Meadows	P	P	P	P
Chad Macias	P	P	P	P
Total	HML	HPL	HPL	H



Day of Week	Attendance %
Mon	93.21%
Tue	93.03%
Wed	92.11%
Thu	90.72%
Fri	90.19%
Total	91.83%



Day of Week	WFH %
Tue	8.11%
Wed	8.43%
Mon	8.77%
Thu	11.51%
Fri	13.01%
Total	10.00%



Day of Week	SL %
Fri	0.70%
Mon	1.62%
Thu	1.05%
Tue	1.22%
Wed	0.93%
Total	1.10%