

# Personalized Finance Dashboard

2018

2019

2020

2021

Jan 18

Feb 18

Mar 18

Apr 18

May 18

Income  
₹ 1.5M

Expense  
78%

Savings  
22%

Networth  
₹ 325.5K

All Time

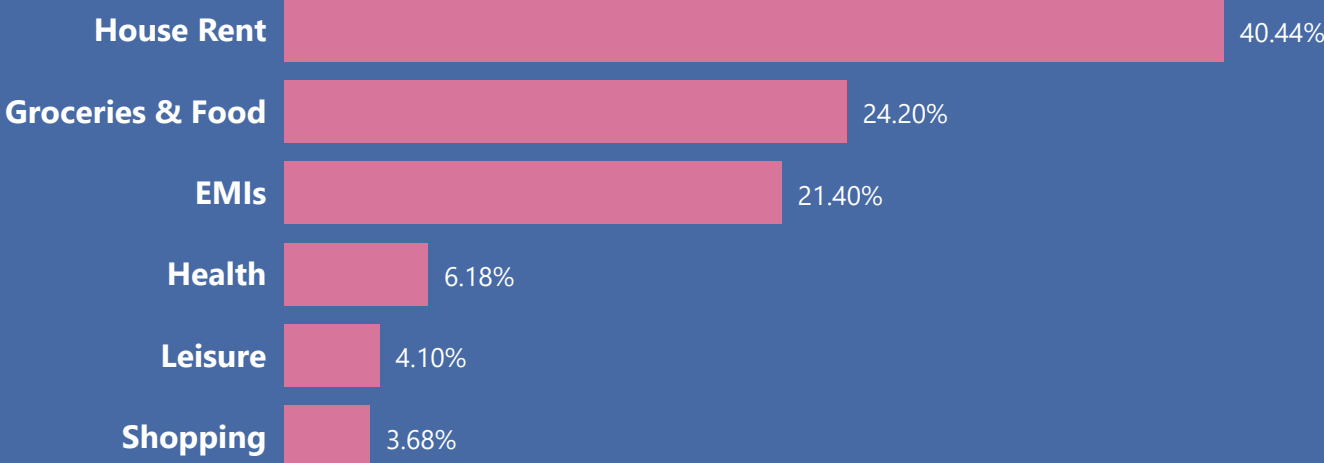
₹ 1.5M

78%

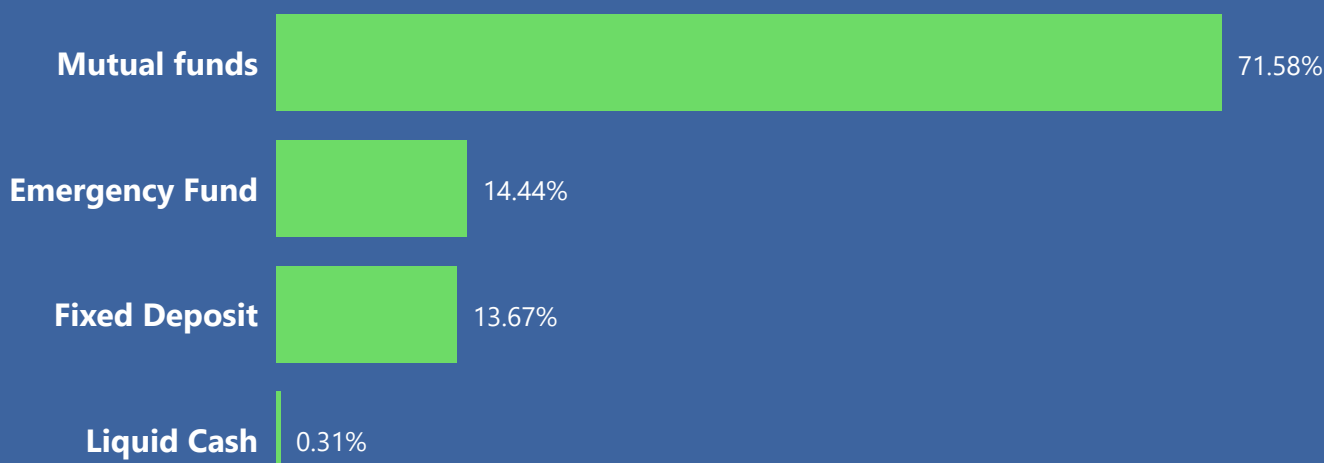
22%

₹ 325.5K

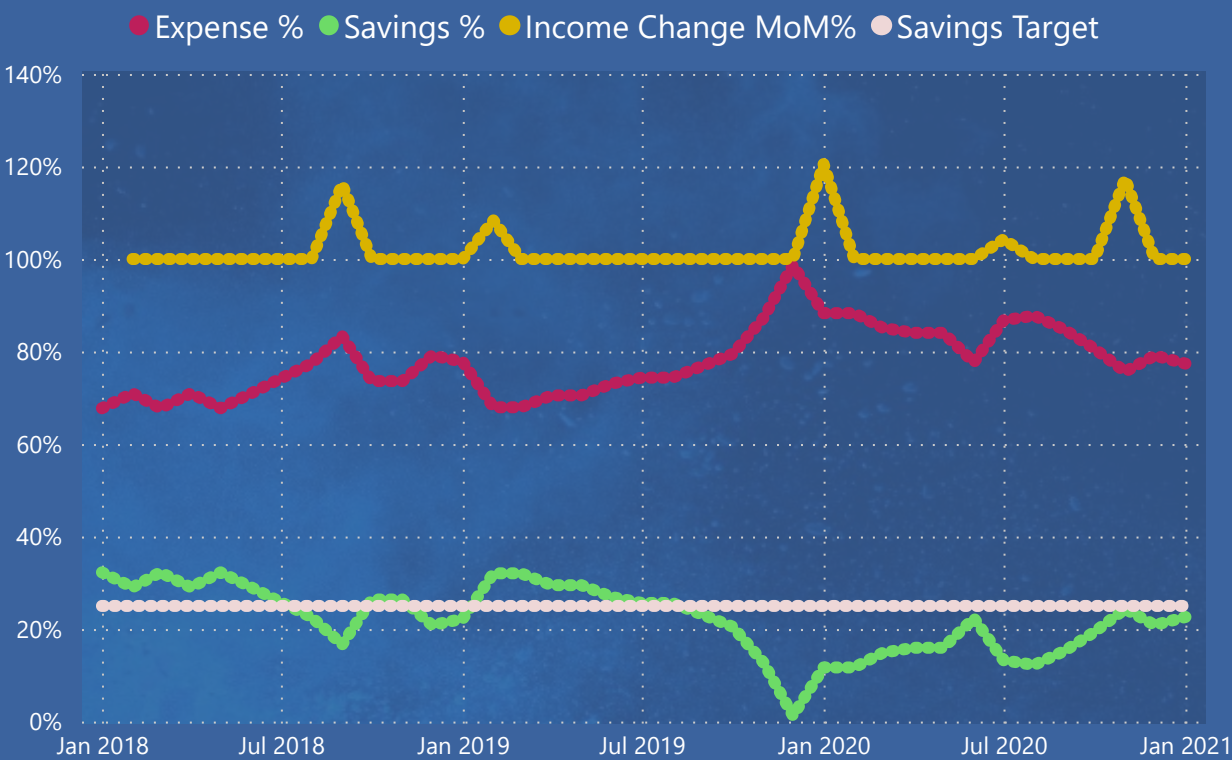
## Where do I Spend ?



## Where do I Save ?



## Do I spend/save according to what I earn ?



## Detailed Statement

Year	2018					
Type	Jan 18	Feb 18	Mar 18	Apr 18	May 18	Jun 18
Income	₹ 31,000.00	₹ 31,000.00	₹ 31,000.00	₹ 31,000.00	₹ 31,000.00	₹ 31,000.00
Salary	₹ 30,000.00	₹ 30,000.00	₹ 30,000.00	₹ 30,000.00	₹ 30,000.00	₹ 30,000.00
Source 2	₹ 1,000.00	₹ 1,000.00	₹ 1,000.00	₹ 1,000.00	₹ 1,000.00	₹ 1,000.00
Savings	₹ 10,000.00	₹ 9,000.00	₹ 10,000.00	₹ 9,000.00	₹ 10,000.00	₹ 9,000.00
Emergency Fund	₹ 2,000.00	₹ 2,000.00	₹ 2,000.00	₹ 2,000.00	₹ 2,000.00	₹ 2,000.00
Fixed Deposit	₹ 2,000.00	₹ 2,000.00	₹ 2,000.00	₹ 2,000.00	₹ 2,000.00	₹ 2,000.00
Liquid Cash	₹ 1,000.00	₹ 0.00	₹ 1,000.00	₹ 0.00	₹ 1,000.00	₹ 0.00
Mutual funds	₹ 5,000.00	₹ 5,000.00	₹ 5,000.00	₹ 5,000.00	₹ 5,000.00	₹ 5,000.00
Expense	₹ 21,000.00	₹ 22,000.00	₹ 21,000.00	₹ 22,000.00	₹ 21,000.00	₹ 22,000.00
EMIs	₹ 2,500.00	₹ 2,500.00	₹ 2,500.00	₹ 2,500.00	₹ 2,500.00	₹ 2,500.00
Groceries & Food	₹ 6,000.00	₹ 6,000.00	₹ 6,000.00	₹ 6,000.00	₹ 6,000.00	₹ 6,000.00
Health	₹ 1,000.00	₹ 1,000.00	₹ 1,000.00	₹ 1,000.00	₹ 1,000.00	₹ 1,000.00
House Rent	₹ 10,000.00	₹ 10,000.00	₹ 10,000.00	₹ 10,000.00	₹ 10,000.00	₹ 10,000.00
Leisure	₹ 500.00	₹ 1,500.00	₹ 500.00	₹ 1,500.00	₹ 500.00	₹ 1,500.00
Shopping	₹ 1,000.00	₹ 1,000.00	₹ 1,000.00	₹ 1,000.00	₹ 1,000.00	₹ 1,000.00
Total	₹ 62,000.00	₹ 62,000.00	₹ 62,000.00	₹ 62,000.00	₹ 62,000.00	₹ 62,000.00

## Total Expense, Total Income and Savings %

