

Employee Presence Analysis

92%

Present %

11%

WFH %

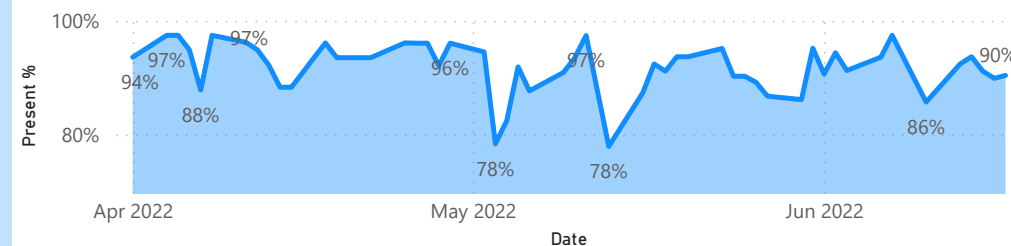
1.08%

Sick Leave %

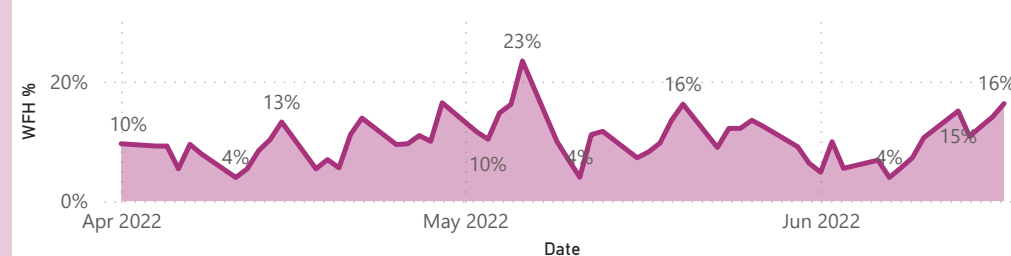
Name	Present %	WFH %	Sick Leave
Alexander Davenport	100%	100%	0.00
Gregory Carr	52%	100%	0.00
Gustavo Ritter	100%	100%	0.00
Leslie Navarro	100%	100%	0.00
Makai Hardy	100%	100%	0.00
Maximus Mckenzie	100%	100%	0.00
Zaiden Wheeler	93%	100%	0.00
Joel Cruz	83%	46%	0.00
Salvatore Hendrix	94%	44%	2.78
Chris Frye	98%	43%	0.00
Andrew Cummings	95%	40%	0.00
Kalev Fitzpatrick	91%	37%	0.00
Total	92%	11%	1.08

Name	1 April, 2022	2 April, 2022	3 April, 2022
Aditya Walls			
Adriel Pace	P	WO	WO
Adyson Moyer	P	WO	WO
Alexander Davenport			
Alyson Huber			
Total	HML	WO	WO

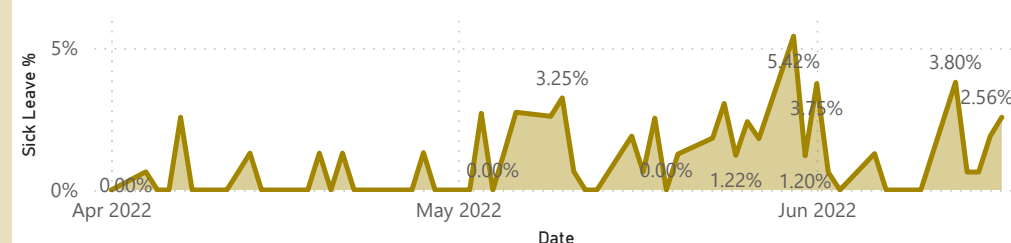
Present % by Date



WFH % by Date



Sick Leave % by Date



April
2022

May
2022

June
2022



week days Present %

week days	Present %
Fri	90%
Mon	93%
Thu	91%
Tue	93%
Wed	92%
Total	92%

week days WFH %

week days	WFH %
Wed	10%
Tue	9%
Thu	13%
Mon	10%
Fri	14%
Total	11%