

FILTER PANEL

Outlet Location ...

All

Outlet Size

All

Item Type

All



8523

NO OF ITEMS



\$141

AVG SALES



3.9

AVG RATING



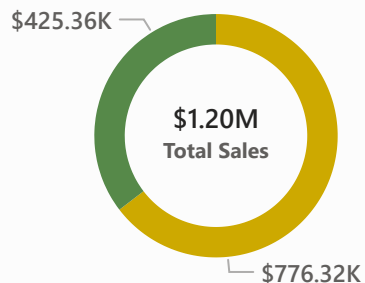
\$1.20M

TOTAL SALES



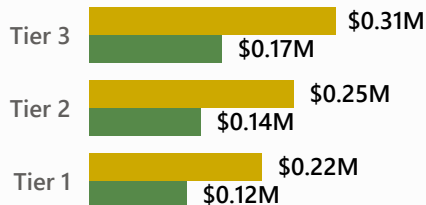
FAT CONTENT

Low Fat Regular

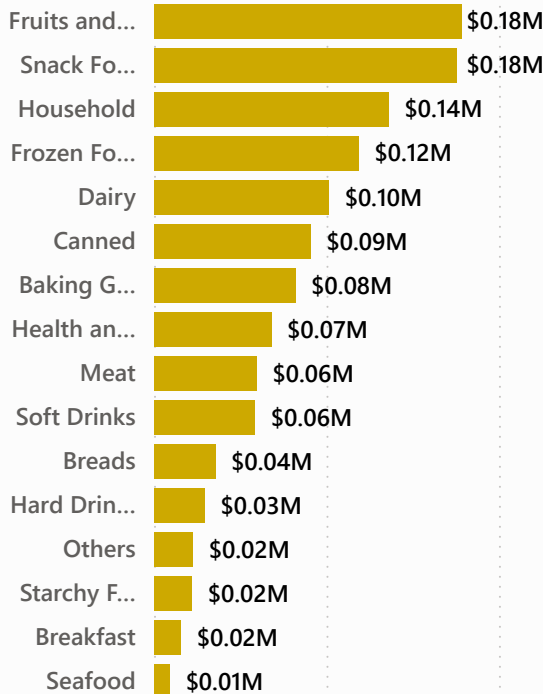


FAT BY OUTLET

Low Fat Regular

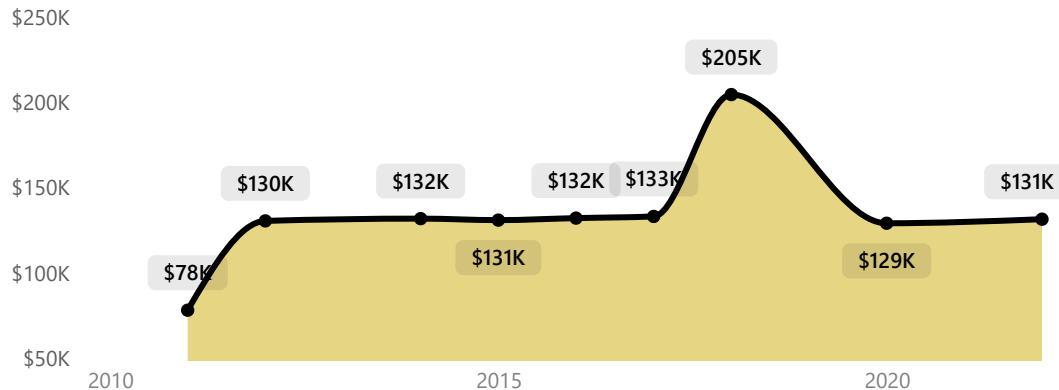


ITEM TYPE



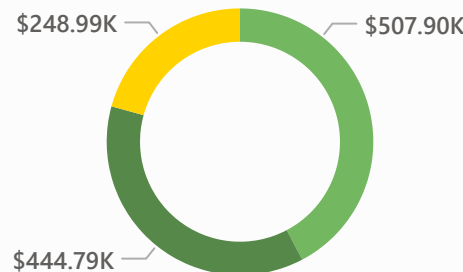
\$0.0M \$0.1M \$0.2M

OUTLET ESTABLISHMENT

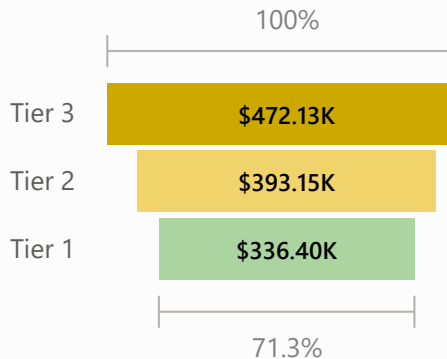


OUTLET SIZE

Medium Small High



OUTLET LOCATION



OUTLET TYPE

Outlet Type	Total Sales	No of Items	Avg Sales	Avg Rating	Item Visibility
Supermarket Type3	\$130.71K	935	\$140	4	0.06
Supermarket Type2	\$131.48K	928	\$142	4	0.06
Grocery Store	\$151.94K	1083	\$140	4	0.10
Supermarket Type1	\$787.55K	5577	\$141	4	0.06