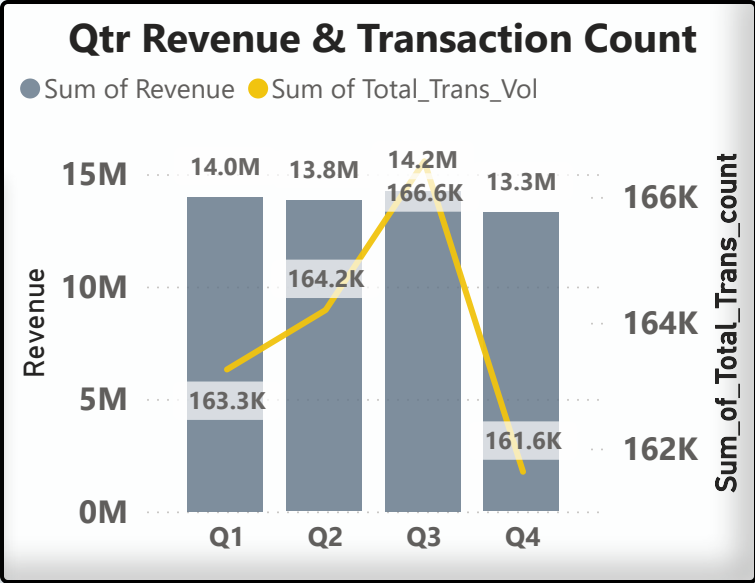
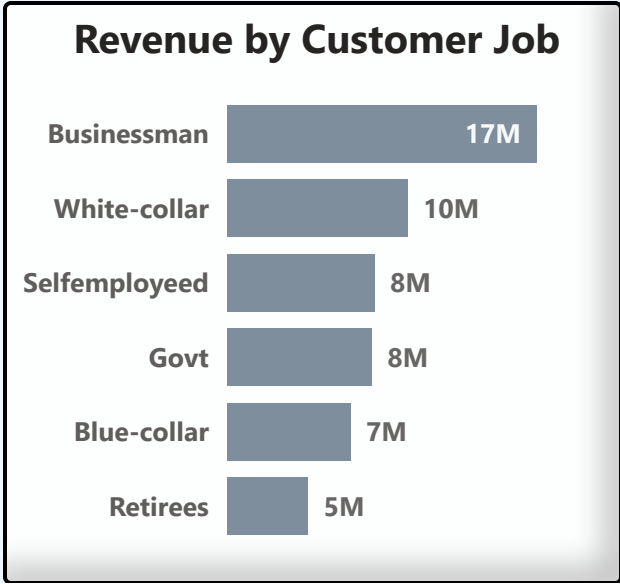
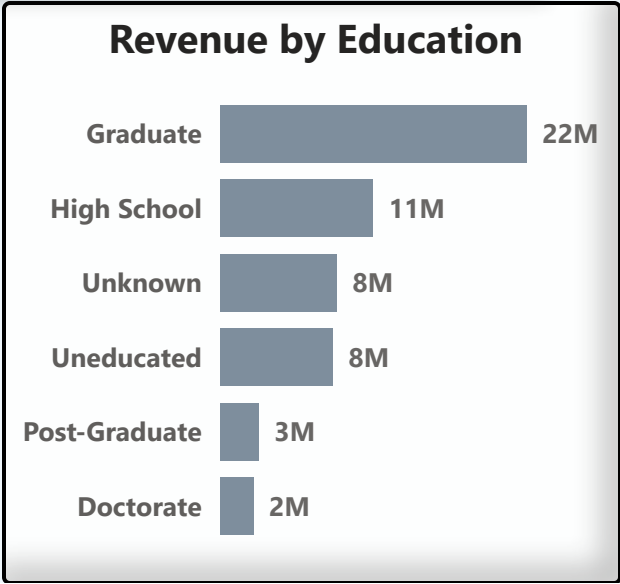
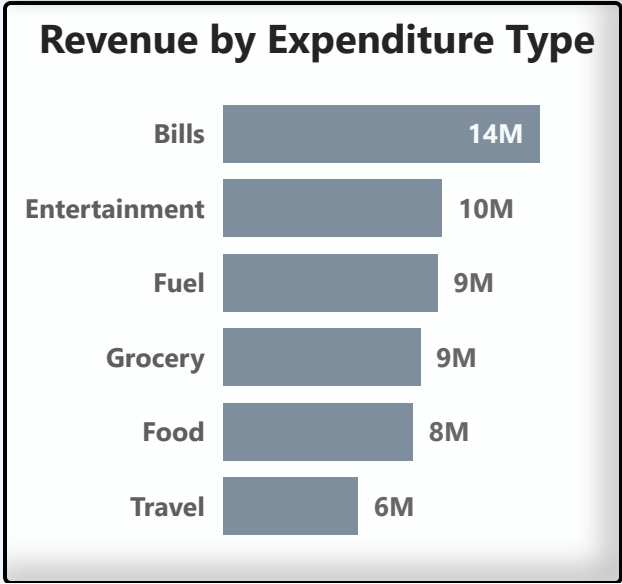


CREDIT CARD TRANSACTION REPORT

Total Revenue	Total Intrest	Transaction Amount	Transaction C...
55M	8M	45M	656K

Card_Category	Revenue	Sum of Interest_Earned	Sum of Annual_Fees
Blue	4,61,39,397.74	64,95,887.74	36957875
Gold	24,54,072.16	3,73,784.16	2024078
Platinum	11,35,608.05	1,61,629.05	953314
Silver	55,86,332.28	8,12,081.28	4586746
Total	5,53,15,410.23	78,43,382.23	44522013



Week_Start_Date

All

F

M

Silver

Blue

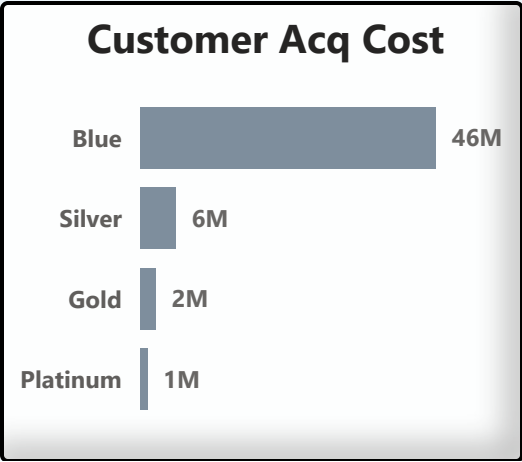
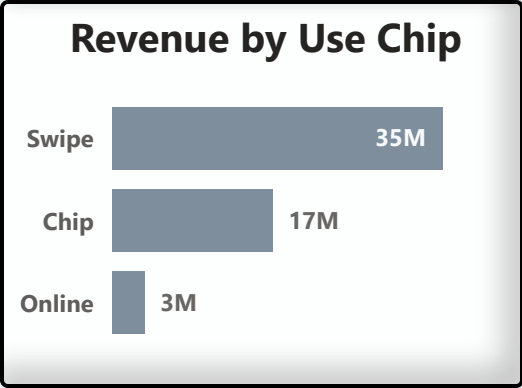
Gold

Platinum

Medium

Low

High



CREDIT CARD CUSTOMER REPORT

Total Revenue

55M

Total Intrest

8M

Income

576M

CSS

3.19

Q4

Q3

Q2

Q1

Week_Start_Date

All

Silver

Blue

Gold

Platinum

Medium

Low

High

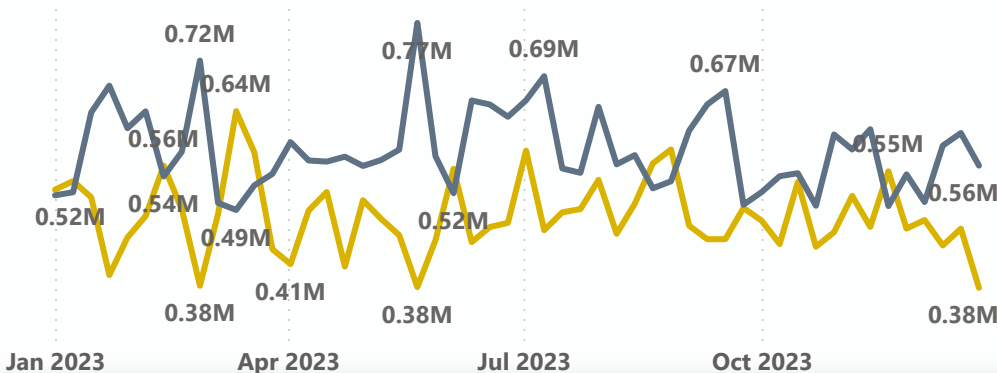
M

30M

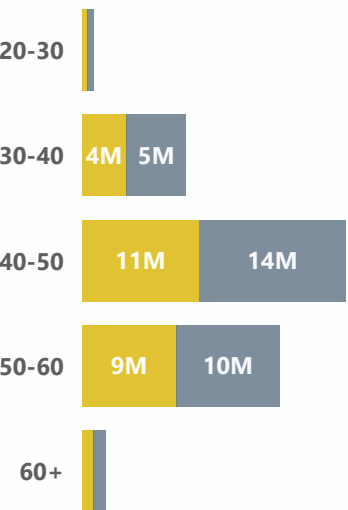
F

25M

Revenue Vs Gender

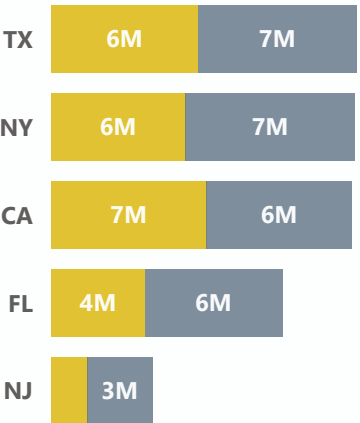


Age Group

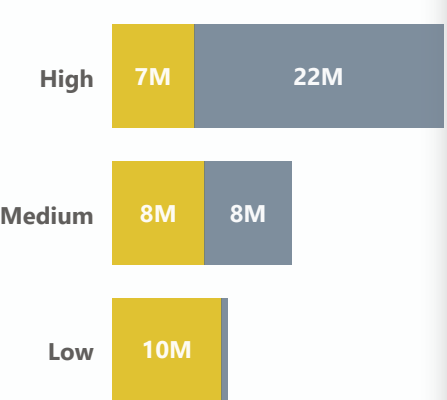


Customer_Job	Sum of Annual_Fees	Sum of Interest_Earned	Revenue
Blue-collar	5488838	9,52,800.57	72262158
Businessman	14285412	25,39,390.31	186959919
Govt	6507875	11,60,016.37	88773989
Retirees	3623120	6,30,359.24	48675030
Selfemployed	6395026	11,19,741.81	75313288
White-collar	8221742	14,41,073.93	103930055
Total	44522013	78,43,382.23	575914439

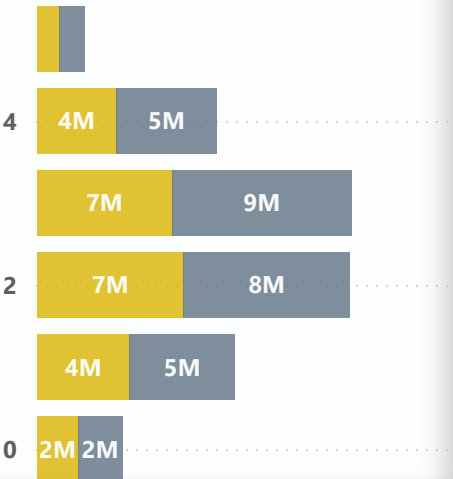
Top 5 States



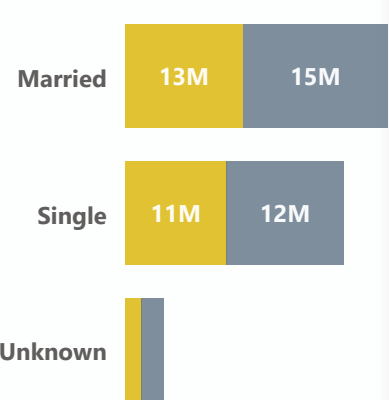
Salary Group



Dependent Count



Marital Status



Education Level

