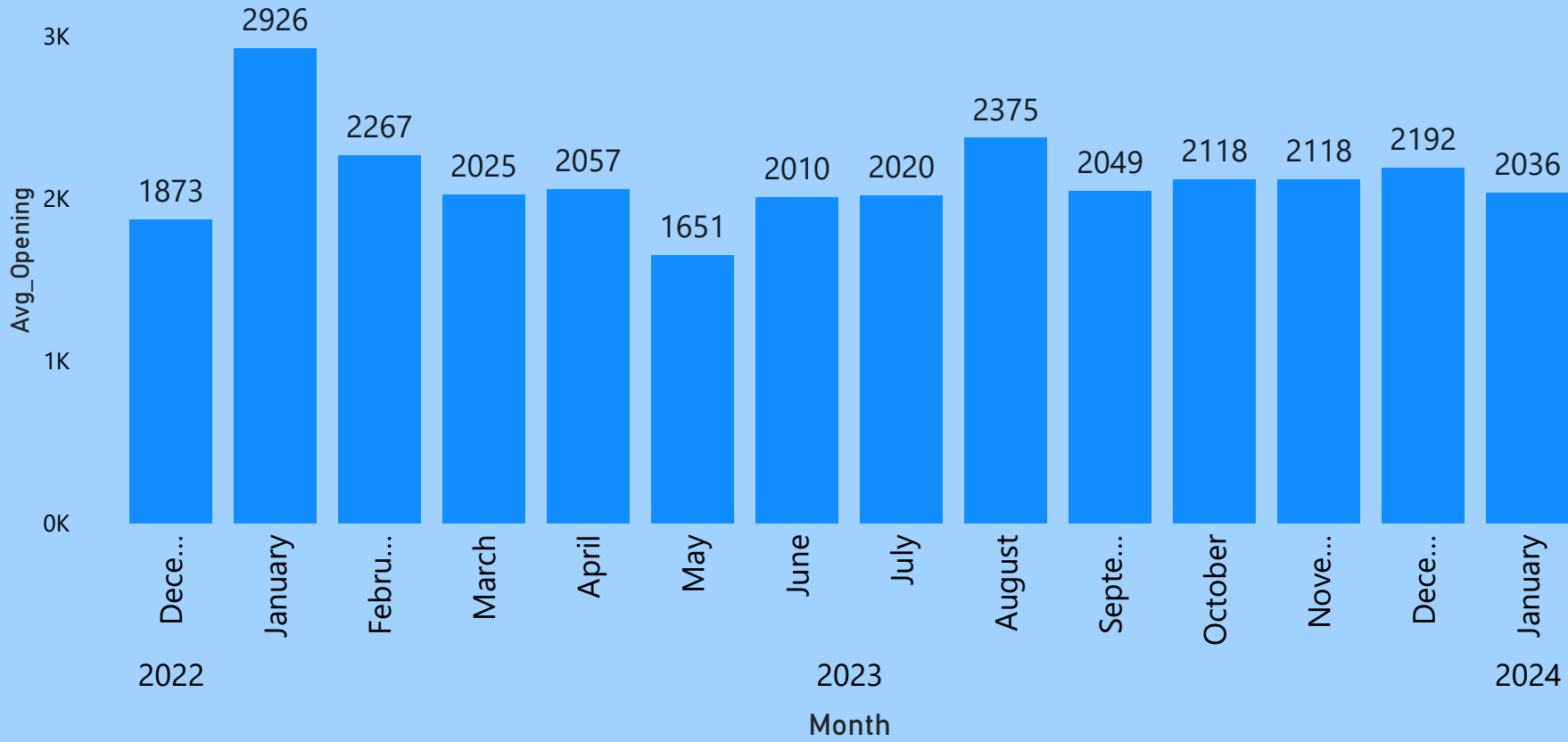
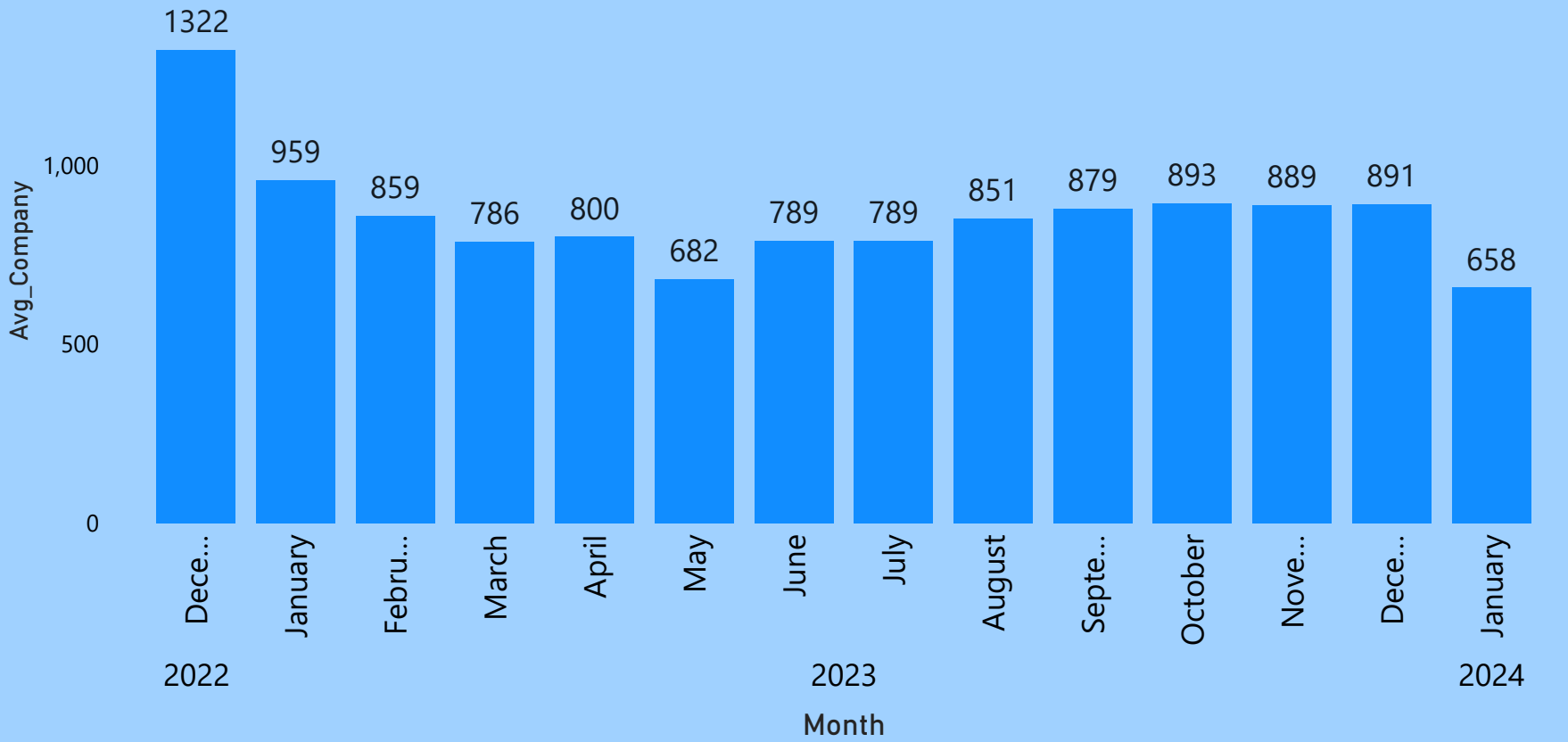


Avg\_Opening by Year and Month



Avg\_Company by Year and Month



JOB_TYPE	Hybrid		Onsite		Remote		Total	
Year	Countr	Job_Perc_type	Countr	Job_Perc_type	Countr	Job_Perc_type	Countr	Job_Perc_type
2022			1261	95.39	80	6.05	1322	100.00
2023	2317	1.79	120482	93.27	22463	17.39	129178	100.00
2024	10	0.25	3934	99.67	9	0.23	3947	100.00


Year	Top3 job domains in years
2023	Data Scientist,Data Analyst,Data Engineer
2022	Data Engineer,Data Analyst,Data Scientist
2024	Business Analyst,Data Analyst,Data Engine

COUNTRIES	2022	2023	2024	Job_Field
Puerto Riko		Software Engineer		Software Engineer
Singapura		Software Engineer		Software Engineer
Vermont		Senior Data Scientist		Senior Data Scientist
Greater Nottingham		Senior Data Engineer		Senior Data Engineer
Al-Ahsa Saudi Arabia		Data Scientist		Data Scientist
Greater Leicester Area		Data Scientist		Data Scientist
Idaho		Data Scientist		Data Scientist
Kalba - Sharjah - United Arab Emirates		Data Scientist		Data Scientist
Madinah Saudi Arabia		Data Scientist		Data Scientist

- JOB\_FIELD
- ☐ Business Analyst
- ☐ Cloud Engineer
- ☐ Data Analyst
- ☐ Data Engineer
- ☐ Data Scientist
- ☐ Machine Learning Engineer
- ☐ No Clear Specifications
- ☐ Senior Data Analyst
- ☐ Senior Data Engineer
- ☐ Senior Data Scientist
- ☐ Software Engineer

## JOB\_SKILLS



**JOB\_FIELD** 

- ☐ Business Analyst
- ☐ Cloud Engineer
- ☐ Data Analyst
- ☐ Data Engineer
- ☐ Data Scientist
- ☐ Machine Learning Engineer
- ☐ Senior Data Analyst
- ☐ Senior Data Engineer
- ☐ Senior Data Scientist
- ☐ Software Engineer