

Credit Card Customer Report

Revenue
55.32M

Total Interest
7.84M

Income
576M

CSS
3.19

Week Start Date

All

Swipe

Online

Chip

Silver

Blue

Gold

Platinum

Q4

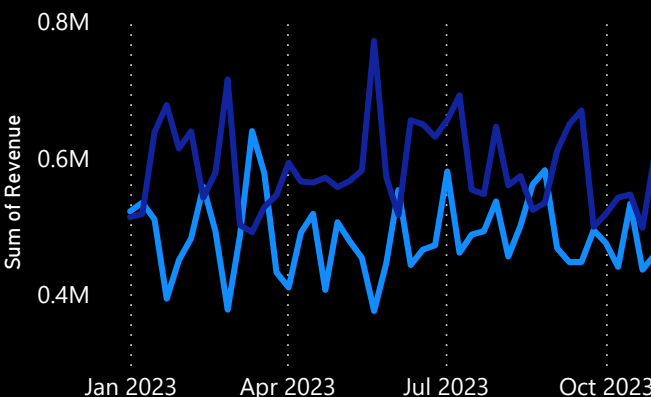
Q3

Q2

Q1

Customer_Job	Sum of Revenue	Sum of Interest_Earned	Sum of Income
Blue-collar	6904286	952808	72262158
Businessman	17387832	2539390	186959919
Govt	8111713	1160028	88773989
Retirees	4535185	630360	48675030
Selfemployeed	8261747	1119731	75313288
Total	55315433	7843405	575914439

Revenue by Week



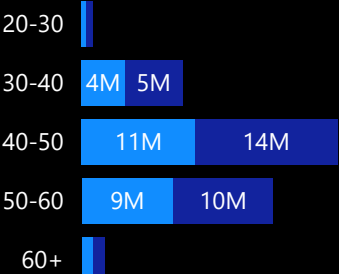
M

30.22M


F

25.09M


Revenue by Age Group



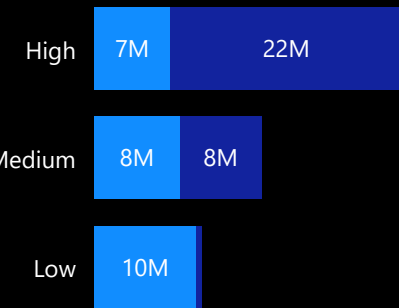
Top 5 State



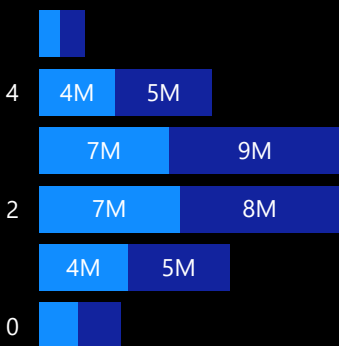
Revenue by Marital Status



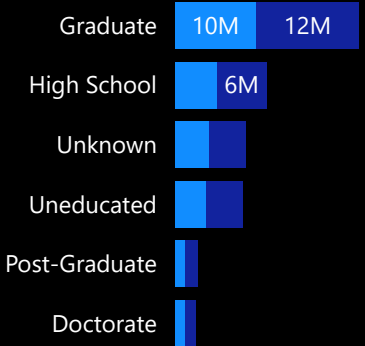
Revenue by Income Group



Revenue by Dependent Count



Revenue by Education Level



Credit Card Transaction Report

Revenue
55.32M

Transaction
Amount
45M

Total Interest
7.84M

Transaction
Count
656K

Week Start Date

All

F

M

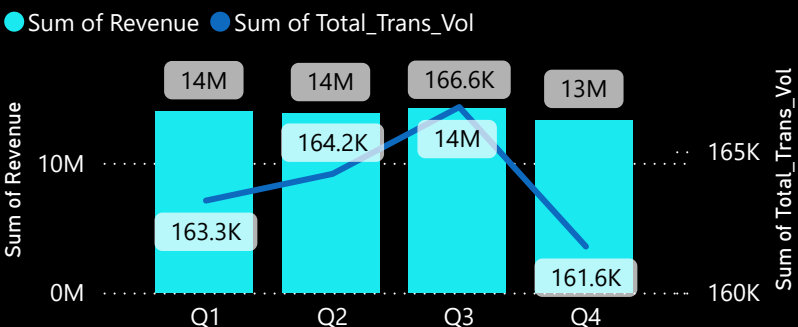
Medium

Low

High

Card_Category	Sum of Revenue	Sum of Total_Trans_Amt	Sum of Interest_Earned
Blue	46139418	36957875	6495908
Silver	5586334	4586746	812083
Gold	2454073	2024078	373785
Platinum	1135608	953314	161629
Total	55315433	44522013	7843405

Revenue and Total Transaction



Silver

Blue

Gold

Platinum

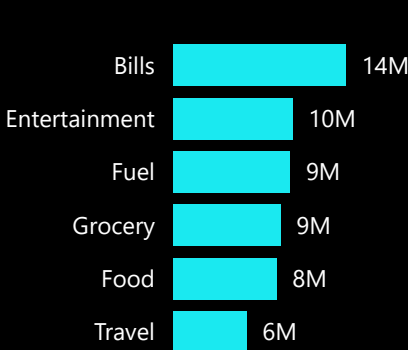
Q4

Q3


Q2

Q1

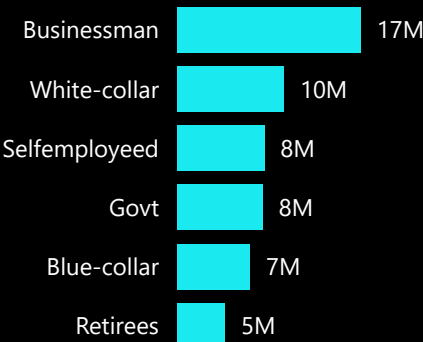
Revenue by Expenditure
Type




Revenue by Education Level



Revenue by Customer Job



Revenue by Card Category



Revenue by Use Chip

