

PROJECT REPORT DEMONSTRATION

1 INTRODUCTION

OVERVIEW

Professional business card


The Creating business card for college presentation using canva the project focus on business card to enhance the quality effectiveness of college presentation.

PURPOSE

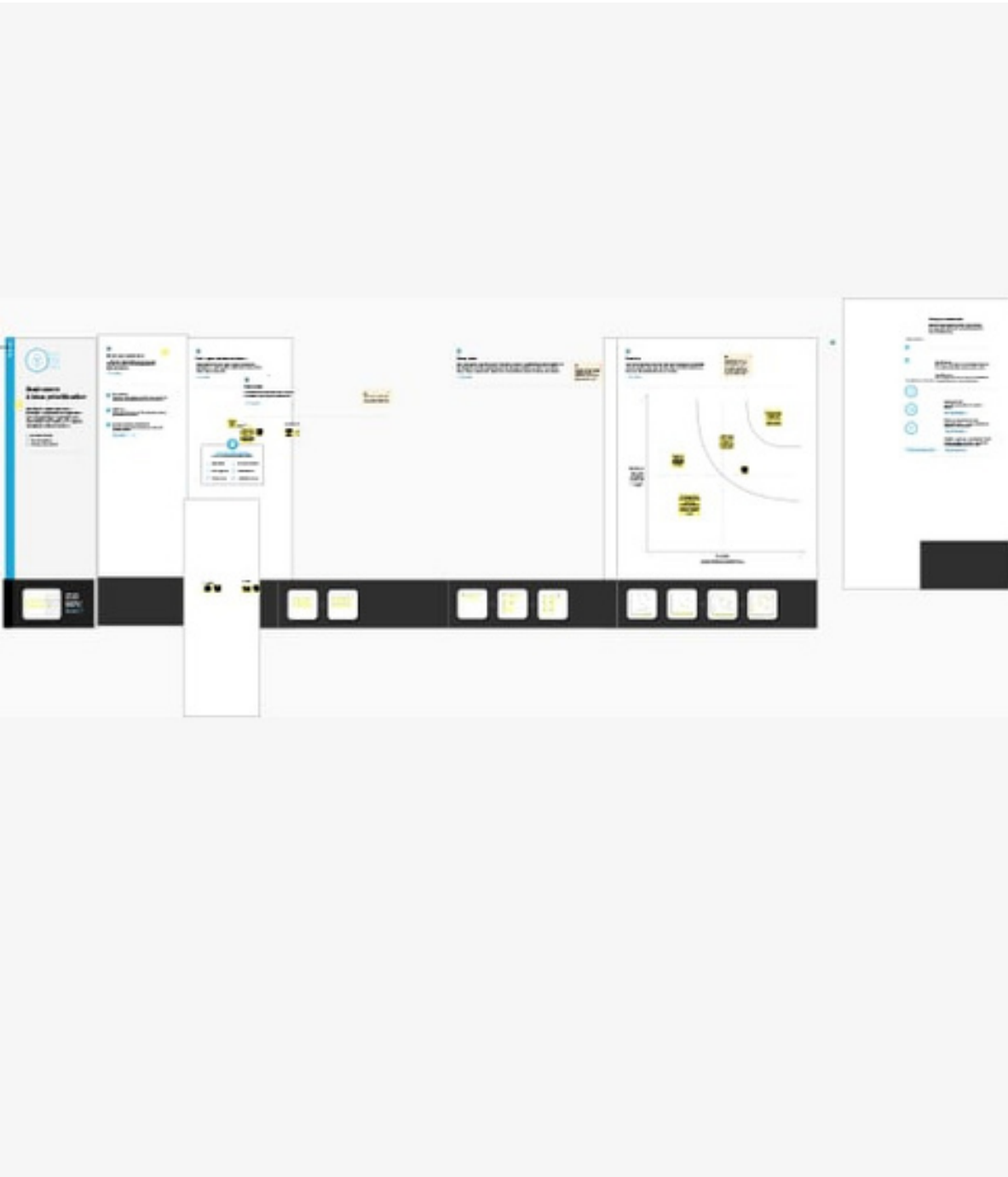
The Project assigned that the skills of using technology to create the designing book cover using Canva with help of canva application

2. PROBLEM DEFINITIONS AND DESIGNIN THINKING

EMPATHY MAP




BRAINSTORMING MAP



3. RESULTS

PROJECT NAME DESIGN INFRAGRAPHIS USING CANVA



4. ADVANTAGES AND DISADVANTAGES

ADVANTAGES	DISADVANTAGES
<div>1. It is used effectively in communication</div> <div>2. It is economical</div> <div>3. It is User-Friendly</div> <div>4. In Canva There are a lot of activities for presentation</div>	<div>1.Some logo ,images,designs are so costly</div> <div>2. E-mail Id is mandatory</div>

5 APPLICATION

THE CANVA Application is very useful to create my project easily . it helps with new templates

It will be useful in my future.

6 CONCLUSION

In NAAN MUDHALVAN SCHEME I am a student in Government Arts and Science College vedasandur, assigned my project professional business card buibe done with help of Canva Application.I have learned that usage of canva App well and It is very user-friendly.

Presented by
G.Moorthi

.