

College Database

**Texas Colleges
General**

TX College-Majors

**Student Success
Programs**

**Economic Mobility
Rating**

Assured Admissions

**No Application Fee
Colleges**

**Common App
Colleges**

College Ranking

Top Programs

Money Matters

DataVerse

**UT Austin
Admissions**



Texas Public 4-Year College Data

(THECB Almanac 2021)

Texas Colleges - Snapshot Data

4-year public institution

Search

- ☐ Angelo State University
- ☐ Lamar University
- ☐ Midwestern State University
- ☐ Prairie View A&M University
- ☐ Sam Houston State University
- ☐ Statewide
- ☐ Stephen F. Austin State Univ...
- ☐ Sul Ross State University
- ☐ Sul Ross State University Rio ...
- ☐ Tarleton State University
- ☐ Texas A&M International Uni...
- ☐ Texas A&M University
- ☐ Texas A&M University at Gal...
- ☐ Texas A&M University–Centr...
- ☐ Texas A&M University–Com...
- ☐ Texas A&M University–Corp...
- ☐ Texas A&M University–Kinas...

City	Total enrollment	% Accepted	SAT Math	SAT Reading	% of graduates completing 30 SCH or more at 2-yr colleges	4-year Grad Rate (2016)	% bachelor's degrees awarded to at-risk students
	667,046	72%	▲		34%	42%	61%

Top Major 1	Top Major 2	Top Major 3	Top Major 4	Top Major 5
▲				
Biological and Biomedical Sciences (102)	Transportation and Materials Moving (89)	Business, Management, Marketing, and Related Support Services (76)	Engineering (44)	Multi/Interdisciplinary Studies (43)

Total enrollment	Average tuition & fees	% receiving Pell Grants	Percent With Debt (FY2020)	Average Debt (FY 2020)
1,334,092	\$374,069	1649%	2281%	\$953,540

Total Funds Per Student	Students services and scholarships	Institutional support and OM	Instruction, research, and academic support	Other	Total research expenditures (FY 2020)
\$742,184	\$150,719	\$150,210	\$414,668	\$26,588	\$5,756,054,832



Texas Public 4-Year College Data

(THECB Almanac 2021)

Most Popular Majors

(based on Degrees Awarded on 2020)

College Major

Biological and Biomedical Sciences

Business, Management, Marketing, and Related Support Services

Engineering

Health Professions and Related Programs

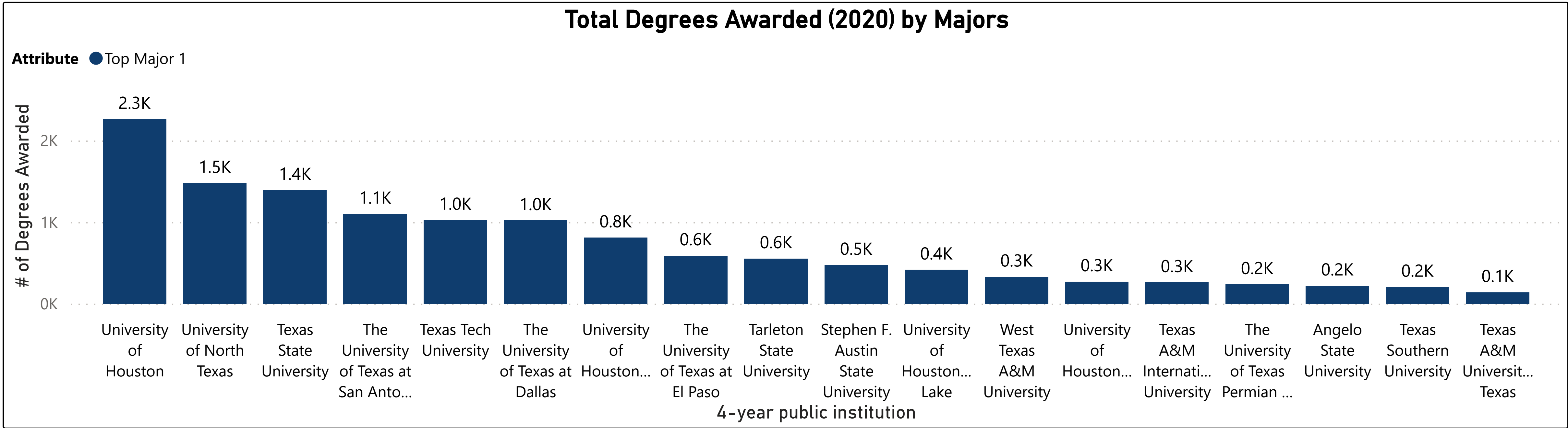
Homeland Security, Law Enforcement, Firefighting and Related Protect...

Ranking Within College

Top Major 1

Top Major 2

Top Major 3





This visual does not support exporting.



College Ratings by Economic Mobility.

Institution

Search

- ☐ Abilene Christian University
- ☐ Angelo State University
- ☐ Austin College
- ☐ Baylor University
- ☐ Concordia University Texas
- ☐ Dallas Baptist University
- ☐ East Texas Baptist University
- ☐ Hardin-Simmons University
- ☐ Houston Baptist University

State

TX

On average, low-income students attending institutions in the top mobility tier can recoup their educational costs within only 2.2 years. By comparison, it takes low-income students attending schools in Tier 5 over six times as long on average—13.7 years - to recoup their educational costs

College, % of Low Income , Net Cost, Earning Beyond Grad, Years to Pay Down Cost, % of Pell Grants and Mobility Index Rank by State



TIERS

1

2

3

4

5

Tier 1

Colleges that rate within the top 20% for economic mobility.

Tier 2

Colleges that rate within the 20% and 40% for economic mobility

Tier 3

Colleges that rate within the 40% and 60% for economic mobility


Tier 4

Colleges that rate within the 60% and 80% for economic mobility

Tier 5

Colleges that rate within the bottom list for economic mobility

Institution	EMI Rank	% Pell Grant Students	EMI Total	Years to Pay Down Total Net Cost	Total Cost	Earnings Premium Beyond a High School Grad
Abilene Christian University	1011	26%	32%	6.11	\$94,196.00	\$15,000.00



This visual does not support exporting.



No Application Fee Texas Colleges

College	City	Acceptance Rate	SAT Range ^
Austin College	Sherman, TX	52%	1160-1360
Hardin-Simmons University	Abilene, TX	81%	1000-1170
Houston Baptist University	Houston, TX	69%	1030-1190
Howard Payne University	Brownwood, TX	59%	930-1050
LeTourneau University	Longview, TX	47%	1060-1310
Paul Quinn College	Dallas, TX	54%	730-950
Remington College-Dallas Campus	Garland, TX	85%	
Remington College-North Houston Campus	Houston, TX	85%	
Southwestern University	Georgetown, TX	43%	1110-1320
St. Mary's University	San Antonio, TX	79%	1040-1230
Texas A & M International University	Laredo, TX	49%	930-1110
Texas A & M University-Commerce	Commerce, TX	34%	960-1150
Texas Lutheran University	Seguin, TX	48%	968-1150
Texas Wesleyan University	Fort Worth, TX	34%	930-1100
The University of Texas at El Paso	El Paso, TX	100%	920-1130
The University of Texas Rio Grande Valley	Edinburg, TX	80%	950-1120
University of Houston-Victoria	Victoria, TX	48%	930-1050
University of St Thomas	Houston, TX	80%	1070-1235
University of the Incarnate Word	San Antonio, TX	93%	940-1120

<

>



Common App. Colleges

(Common App. Members Report)

Common App Member

Search

- ☐ Abilene Christian University
- ☐ Agnes Scott College
- ☐ Albany College of Pharmacy ...
- ☐ Albertus Magnus College
- ☐ Albion College
- ☐ Albright College
- ☐ Alfred University
- ☐ Allegheny College
- ☐ Alma College
- ☐ Alvernia University
- ☐ AMDA College of the Perfor...
- ☐ AMDA The American Musica...
- ☐ American International Colle...
- ☐ American University
- ☐ American University in Bulga...
- ☐ American University of Beiru...
- ☐ Amherst College

Deadlines and Fees

Early Action	Early Action II	Early Decision	Early Decision II	Restricted Early Action	Regular/ Rolling	Application Fee
				▲ 11/1/2022	1/1/2023	85

Application Requirements

Personal Essay Req'd	Portfolio	Test Policy	SAT/ACTTests Used	Teacher Rec.	Counselor Rec.	Other Eval.	Mid. Year Report
Yes	SR	N	See Website	2	Y	Y	Y

Clarification Notes:

- **Common App Personal Essay (PE):** The Common Application Personal Essay may be submitted to any college. This column indicates whether the college requires the Personal Essay.
- **Minimum Standard Test Policy Key: (SAT/ACT Tests Used) :**
A: Tests Always Required, **F:** Test Flexible, **I:** Tests Ignored, **N:** Tests Never Required, **S:** Tests Sometimes Required.
- **Recommendations Key:**
(TE) number of Teacher Evaluations required, **(CR)** is Counselor Recommendation required. **(OE)** number of Other Evaluations required, **(MR)** is Mid Year Report required

[For those counselors submitting recommendations online, please note that all institutions now require the School Report and Final Report forms]



National College Data

(US News Best Colleges 2022)

Acceptance Rate

5%


100%



Rank

1

300



Top 10% Admitted Rate

1%

100%



SAT/ACT

(Blank)

1320-1460

1000-1180

1320-1480

1000-1190

1320-1510

1000-1200

1330-1500

1000-1210

1340-1520

Rank	School, State (*Public)	Acceptance Rate	SAT/ACT25th-75thpercentile	Top 10% of HS class	Alumni Giving Rate
300	Alliant International University (CA)	67%			
300	Colorado Technical University1				
300	Grand Canyon University1 (AZ)	77%			
300	Idaho State University1*				
300	Inter Amer. U. of Puerto Rico–Metrop. Campus1	26%			
263	Inter American U. of Puerto Rico–San German	45%			
300	Keiser University1 (FL)	85%			
300	Metropolitan State University1 (MN)*	56%			
300	National Louis University (IL)	97%			
300	Pontifical Catholic U. of Puerto Rico–Ponce1	93%			
300	U. Ana G. Mendez–Gurabo Campus1 (PR)				
300	Union Institute and University1 (OH)				
300	University of Phoenix1 (AZ)				
288	University of Puerto Rico–Rio Piedras1*	49%			
300	Wilmington University (DE)	99%			
300	Texas A&M University–Corpus Christi*	90%	1000-1180	16%	2%
196	Indiana University-Purdue U.–Indianapolis*	79%	1000-1190	17%	6%
288	Portland State University (OR)*	95%	1000-1190	16%	1%
249	Wayne State University (MI)*	68%	1000-1200		4%



National College Data
(US News Best Colleges 2022)

National Colleges - Top Programs & Specialties

Program

- ☐ BUSINESS
- ☐ COMPUTER SCIENCE
- ☐ ENGINEERING

Specialty

- ☐ (Blank)
- ☐ ACCOUNTING
- ☐ AEROSPACE / AERONAUTIC...
- ☐ ARTIFICIAL INTELLIGENCE
- ☐ BIOCOMPUTING/ BIOINFOR...
- ☐ BIOLOGICAL / AGRICULTURAL
- ☐ BIOMEDICAL / BIOMEDICAL ...
- ☐ BUSINESS ANALYTICS
- ☐ CHEMICAL
- ☐ CIVIL
- ☐ COMPUTER ENGINEERING
- ☐ COMPUTER SYSTEMS
- ☐ CYBERSECURITY
- ☐ DATA ANALYTICS / SCIENCE
- ☐ ELECTRICAL / ELECTRONIC /...
- ☐ ENTREPRENEURSHIP
- ☐ ENVIRONMENTAL / ENVIRO...

Rank	School (State) (*Public)	Program	Specialty
1	Babson College (Olin) (MA)	BUSINESS	ENTREPRENEURSHIP
1	Carnegie Mellon University (PA)	COMPUTER SCIENCE	ARTIFICIAL INTELLIGENCE
1	Carnegie Mellon University (PA)	COMPUTER SCIENCE	CYBERSECURITY
1	Carnegie Mellon University (PA)	COMPUTER SCIENCE	GAME / SIMULATION DEVELOP
1	Carnegie Mellon University (PA)	COMPUTER SCIENCE	PROGRAMMING LANGUAGES
1	Carnegie Mellon University (PA)	COMPUTER SCIENCE	SOFTWARE ENGINEERING
1	Carnegie Mellon University (Tepper) (PA)	BUSINESS	MANAGEMENT INFORMATION
1	Florida State University*	BUSINESS	INSURANCE / RISK MANAGEM
1	Georgia Institute of Technology*	ENGINEERING	INDUSTRIAL / MANUFACTURIN
1	Johns Hopkins University (MD)	ENGINEERING	BIOMEDICAL / BIOMEDICAL EN
1	Massachusetts Institute of Technology	ENGINEERING	AEROSPACE / AERONAUTICAL
1	Massachusetts Institute of Technology	COMPUTER SCIENCE	BIOCOMPUTING/ BIOINFORMA
1	Massachusetts Institute of Technology	ENGINEERING	CHEMICAL
1	Massachusetts Institute of Technology	ENGINEERING	COMPUTER ENGINEERING
1	Massachusetts Institute of Technology	COMPUTER SCIENCE	COMPUTER SYSTEMS
1	Massachusetts Institute of Technology	ENGINEERING	ELECTRICAL / ELECTRONIC / CC
1	Massachusetts Institute of Technology	ENGINEERING	MATERIALS
1	Massachusetts Institute of Technology	ENGINEERING	MECHANICAL
1	Massachusetts Institute of Technology	COMPUTER SCIENCE	MOBILE / WEB APPLICATIONS



National College Data

(US News Best Colleges 2022)

National Colleges - Money Matters

Top Schools Great Prices

Rank	School (State) (*Public)	% receiving grants	Average cost after grants
1	Yale University (CT)	100%	\$18,826
2	Massachusetts Institute of Technology	99%	\$19,422
3	Harvard University (MA)	100%	\$20,023
4	Princeton University (NJ)	100%	\$23,572
5	Rice University (TX)	98%	\$20,513
6	Brigham Young Univ.–Provo (UT)	83%	\$13,790
7	Columbia University (NY)	99%	\$25,614
8	Vanderbilt University (TN)	98%	\$23,036
9	Stanford University (CA)	97%	\$25,218

Top for Social Mobility


Rank	School (State) (*Public)	%of Pell recipients	Pell graduation rate
1.	University of California–Riverside*	52%	77%
10.	CUNY–City College*	63%	59%
100.	Mary Baldwin University (VA)	64%	41%
100.	New Mexico State University*	45%	45%
100.	Regent University (VA)	35%	53%
100.	Rochester Inst. of Technology (NY)	30%	67%
100.	Texas A&M Univ.–Kingsville*	57%	40%
100.	Texas A&M University–Commerce*	56%	34%
100.	Texas Wesleyan University	35%	45%

Least Debt Schools


School (State) (*Public)	% of students with loans	Median debt of graduates
Alliant International University (CA)	52%	\$12,563
Brigham Young Univ.–Provo (UT)	12%	\$12,000
Brown University (RI)	19%	\$15,000
California Institute of Technology	5%	\$11,242
California State University–Fresno*	25%	\$14,974
Cornell University (NY)	35%	\$14,661
CUNY–City College*	7%	\$11,500
Dartmouth College (NH)	23%	\$15,000

Most Debt Schools

School (State) (*Public)	% of Students with loans	Median debt of graduates
Barry University (FL)	71%	\$28,500
Cardinal Stritch University (WI)	70%	\$29,500
Central Michigan University*	77%	\$27,000
Clark Atlanta University	87%	\$27,000
Colorado Technical University	76%	\$31,250
Duquesne University (PA)	70%	\$27,000
Gannon University (PA)	71%	\$27,000
Husson University (ME)	84%	\$27,000



This visual does not support exporting.



This visual does not support exporting.