

Sum of Survived  
342

Key influencers

Top segments

When is Survived more likely to be 

Low

 ?

This is the analysis  
of Titanic dataset



Running analysis



342

Sum of Survived

female

233

Sum of Survived

male

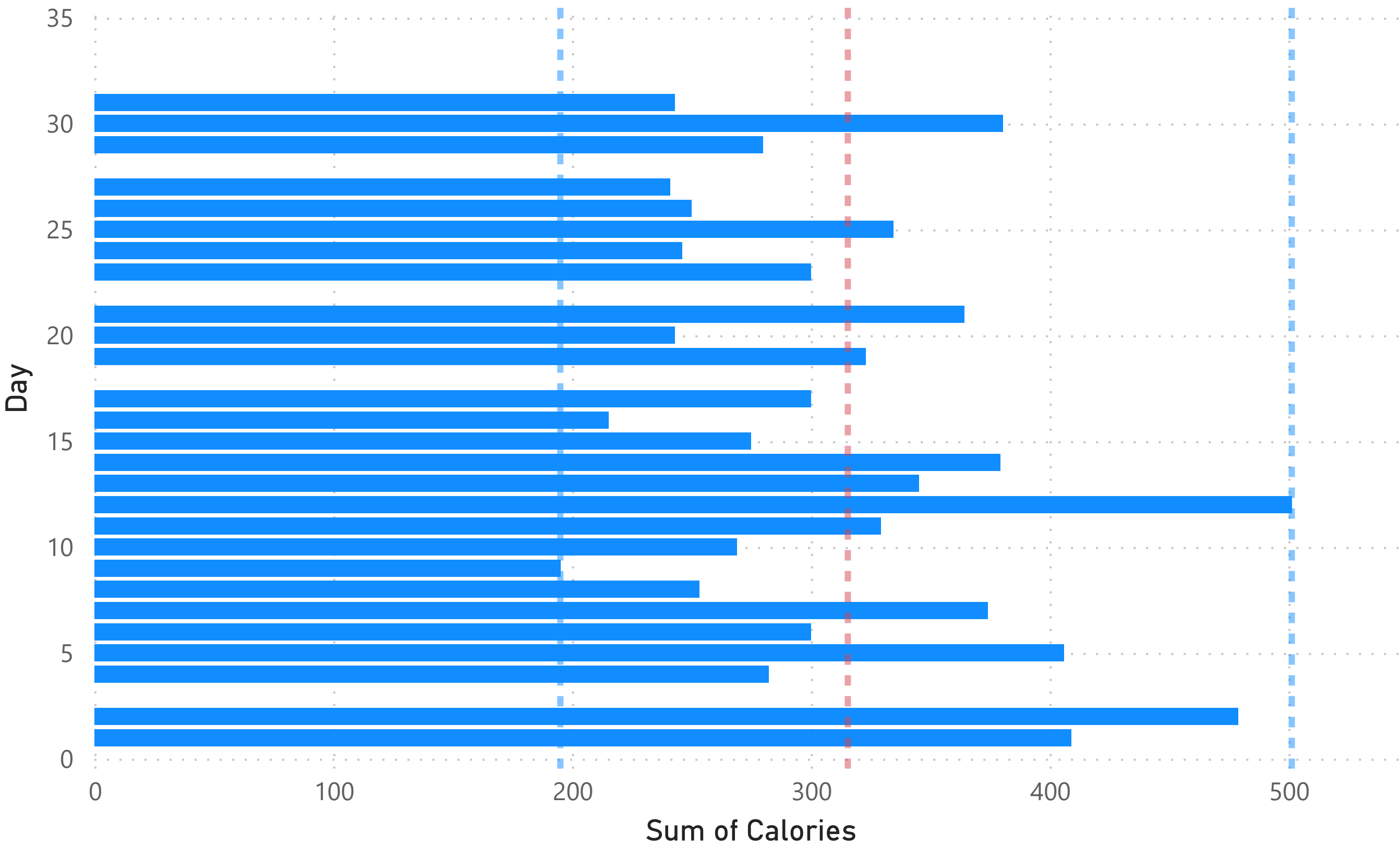
109

Sum of Survived

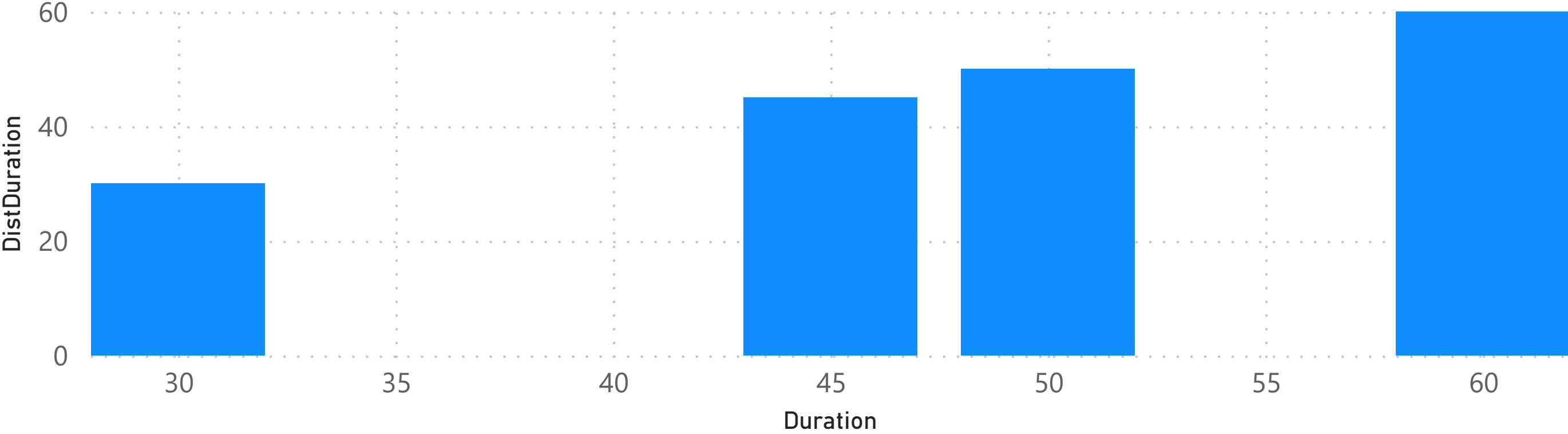
Embarked	Sum of Fare	Sum of Age	Ticket
	160.00	100.00	113572
C	75.25	60.00	110813
C	115.96	60.00	111361
C	30.00	26.00	111369
C	26.55	35.00	111426
C	31.00	40.00	112277
C	39.60		112379
C	27.75	30.00	113051
C	211.50	27.00	113503
C	61.98	65.00	113509
C	31.00	30.00	113798
C	39.60	48.00	11755
C	55.44	25.00	11765
C	166.32	80.00	11767
C	29.70	58.00	11771
C	29.70		11774
C	76.29	32.00	11813
Total	28,693.95	21,205.17	

479....  
MaxCalories

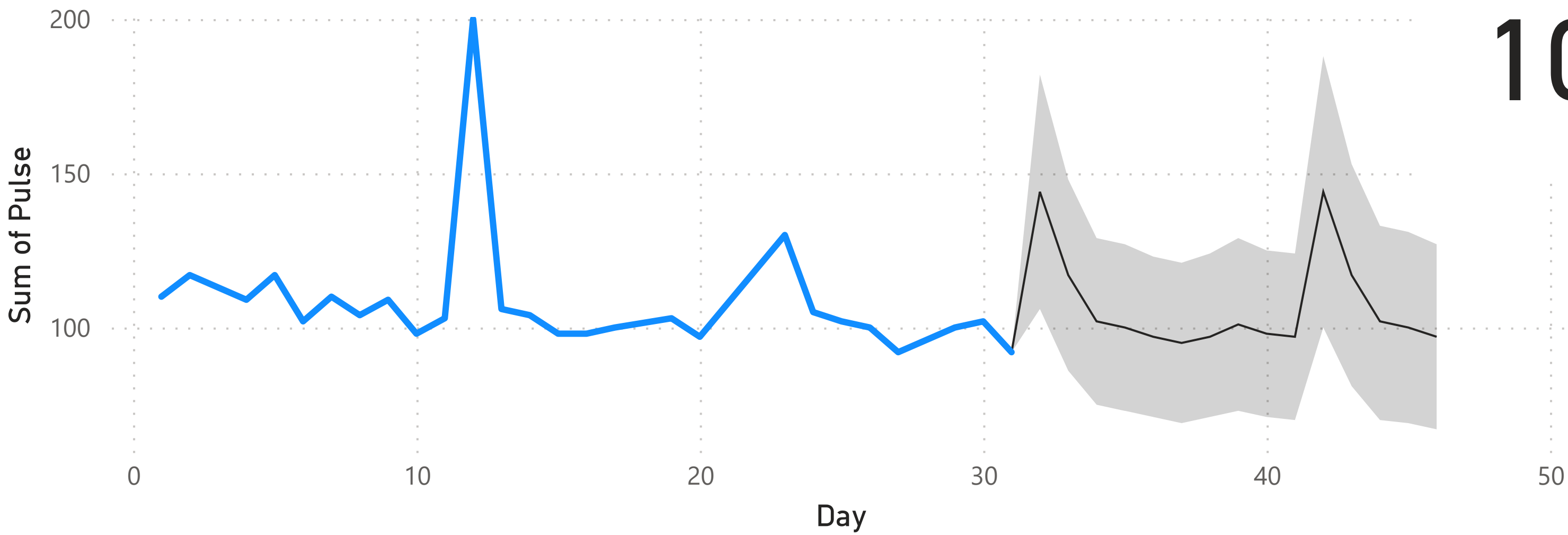
Sum of Calories by Day



DistDuration by Duration



Sum of Pulse by Day



10/16/2022 4:38:30 PM

CDate

Sex

All

Team and Medal

Medal ●Bronze ●Gold ●NA ●Silver



60.55

VarPuse