

01: Horizontal photos in Gallery are shown pressed to the top of the page during slideshow

Horizontal photos in Галерея are shown pressed to the top of the page during slideshow

Attach

Add a child issue

Link issue



Description

Preconditions:

1. Navigate to presBeton.site
2. Open "Галерея" in the navigation menu.

Steps to reproduce:

1. Click on any horizontal photo in the "Галерея".
2. Examine the position of a photo on the screen.

Actual result: A horizontal photo is pressed to the top of the page, leaving too much of space to the bottom.

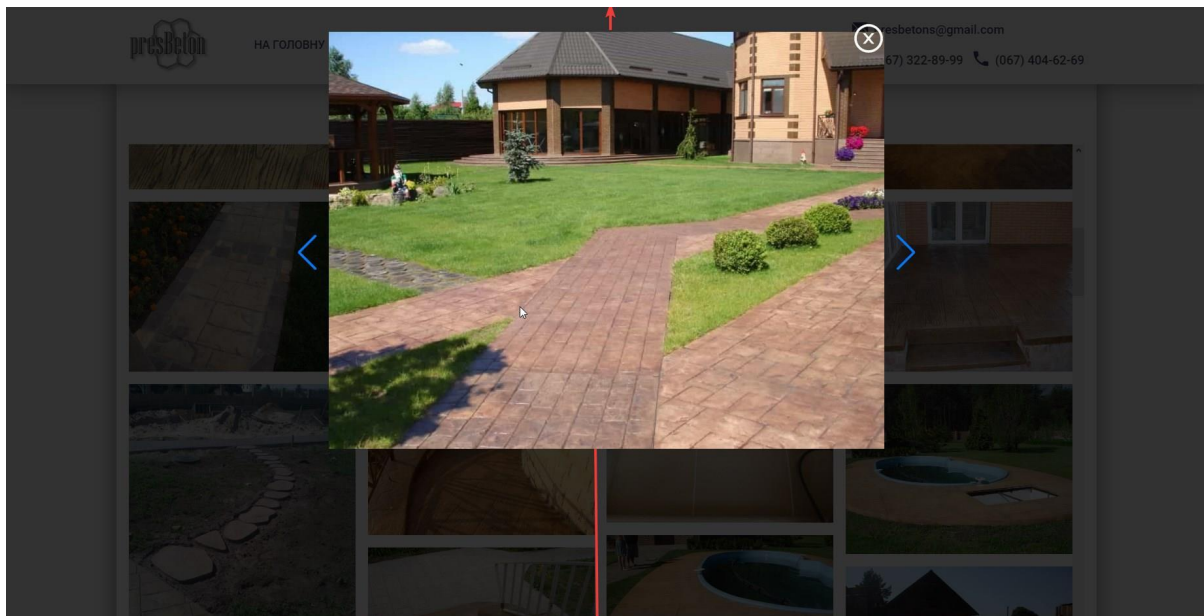
Expected result: A horizontal photo is aligned to center vertically, with equal distance to the top and bottom of the page.

Severity

Minor

Priority

Medium



02: Vertical photos in Галерея get cropped in the bottom during slideshow

Vertical photos in Галерея get cropped in the bottom during slideshow

Attach

Add a child issue

Link issue



Description

Preconditions:

1. Navigate to presBeton.site
2. Open "Галерея" in the navigation menu.

Steps to reproduce:

1. Click on any vertical photo in "Галерея".
2. Examine the position of a photo on the screen.

Actual result: A vertical photo is pressed to the top of the page and is shown to a user being cut down from the bottom.

Expected result: A vertical photo is aligned to center vertically, with equal distance to the top and bottom of the page, and is shown in its full size without being cropped.

Severity

Minor






Priority

Medium




03: "Close" button is situated differently on the photos of different sizes in Gallery

"Close" button is situated differently on the photos of different sizes in Gallery

 Attach  Add a child issue  Link issue  

Description

Preconditions:

1. Navigate to  presBeton.site
2. Open "Галерея" in the navigation menu.

Steps to reproduce:

1. Click on any photo in the "Галерея".
2. Examine the position of a "Close" button.

Actual result: "Close" button is either situated outside the photo, or is placed in the upper right corner. "Close" button should be put outside the photo, preferably in the upper right corner of the slideshow mode so that the size of a photo wouldn't affect the location of the button.


Expected result: "Close" button is located on the same spot regardless of the size of the photo.

Severity

Minor

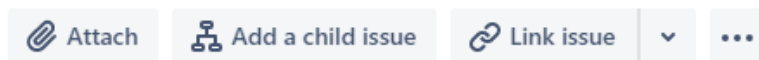
Priority

 Medium



04: Photo in Gallery is not closed by click on backdrop

Photo in Галерея is not closed by click on backdrop



Description

Preconditions:

1. Navigate to presBeton.site
2. Open "Галерея" in the navigation menu.

Steps to reproduce:

1. Click on any photo in "Галерея".
2. Click on the backdrop to close the photo.

Actual result: There is no reaction on the backdrop click, photo does not close.

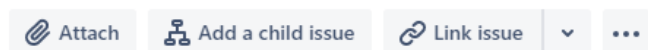
Expected result: A photo is closed, "Галерея" page is displayed.

Severity Minor

Priority = Medium

05: Contact information links do not change the color when hovered over on the Contact page

Contact information links do not change the color when hovered over on the Contact page



Description

Preconditions:

1. Navigate to presBeton.site

Steps to reproduce:

1. Open any site version.
2. Open "Контакты"/"Контакты" page.
3. Hover the mouse cursor over the phone numbers.
4. Hover the mouse cursor over the email address.

Actual result: When hovered over, mouse cursor changes to mouse pointer, but no color change happens upon hover, although phone numbers and email address are links.

Expected result: Phone numbers and email address are links. Therefore, when hovered over, mouse cursor changes to mouse pointer and the link changes color to indicate the hover.


Severity Minor

Priority = Medium

06: Orthographic mistake in the text on Контакти page on the Ukrainian version

Orthographic mistake in the text on Контакти page on the Ukrainian version

 Attach


 Add a child issue

 Link issue



Description

Preconditions:

1. Navigate to  presBeton.site
2. Choose the Ukrainian version.

Steps to reproduce:

1. Click on "Контакти" in the navigation menu.
2. Scroll down to the bottom of the page.
3. Examine the timetable information.

Actual result: Text misspells word "Працюємо" by writing it as "Працюємо", and uppercase letter "З" staying next to the digits may make a user thinking it's not a letter but a digit. It's better to make a letter lowercase in order to not confuse a user.

Expected result: Text says: "Працюємо без вихідних з 09:00 до 21:00"

Severity

Minor

Priority

 Lowest








Працюємо без вихідних

З 9:00 до 21:00

07: Orthographic and syntax mistakes in the text in Feedback forms on Контакти page on both site versions

Orthographic and syntax mistakes in the text in Feedback forms on Контакти page on both site versions

 Attach  Add a child issue  Link issue  

Description

Preconditions:

1. Navigate to  presBeton.site

Steps to reproduce:

1. Open any site version.
2. Open "Контакти"/"Контакты" page.
3. Examine the headings in the "Форма зворотного зв'язку" and/or "Форма обратной связи".

Actual result: Text is hard to read, and full of mistakes. There's a mistake in spelling word: 'напрямү', as it should be written as one word, and the dot between the sentences is not to be used here. The text should be split into two sentences for better comprehension. It could be the following: "Ви зацікавилися, або у вас залишилися питання? Зв'яжіться з нами напрямү за вказаними нижче контактами або скористайтесь нашою формою зворотного зв'язку".

Expected result: Text is clear and easy to read. It says: "Якщо ви зацікавилися, або у вас залишилися питання, зв'яжіться з нами напрямү за вказаними нижче контактами або скористайтесь нашою формою зворотного зв'язку".

Severity

Minor

...

...

КОНТАКТИ

Якщо ви зацікавились, чи у вас залишились питання. Зв'яжіться з нами на пряму по вказаним нижче контактам, або скористайтесь нашою формою зворотного зв'язку.


08: Feedback form in English on the Ukrainian and Russian site versions

Feedback form in English on the Ukrainian and Russian site versions

 Attach  Add a child issue  Link issue  

Description

Preconditions:

1. Navigate to  presBeton.site
2. Choose the Ukrainian version of the site.

Steps to reproduce:

1. Click on "Контакти" in the navigation menu.
2. Examine the "Форма зворотного зв'язку" in the page.
3. Switch to the Russian version of the site.
4. Examine the "Форма обратной связи" in the page.

Actual result: Fields names and placeholders of the "Форма зворотного зв'язку" and "Форма обратной связи" remain in English despite the language chosen on the site.

Expected result: Fields names and placeholders of the "Форма зворотного зв'язку" and "Форма обратной связи" change according to the site language chosen.

Severity

Minor

Priority

Medium

Якщо ви зацікавились, чи у вас залишились питання. Зв'яжіться з нами на пряму по вказаним нижче контактам, або скористайтесь нашою формою зворотного зв'язку.

ЗВ'ЯЖІТЬСЯ З НАМИ



presbetons@gmail.com



(067) 322-89-99 / (067) 404-62-69

Email

Email Address

Name

Full Name

Phone

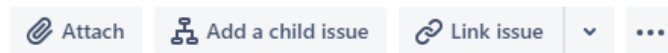
Phone number

Message

Message...

09: Languages drop-down list does not have hover properties and does not open by click on down arrow icon

Languages drop-down list does not have hover properties and does not open by click on down arrow icon



Description

Preconditions:

1. Navigate to presBeton.site

Steps to reproduce:

1. Click on Language switcher's down arrow icon in the Header to reveal the list of languages.

Actual result: Drop down list arrow icon is not clickable as expected. Instead, a user should click on globe to open the list of languages. Where to click is not an obvious fact since the mouse cursor does not change to the mouse pointer. Globe and arrow icons should be both clickable.

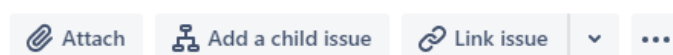
Expected result: When a user hovers over the language switcher, the mouse cursor changes to the mouse pointer. Click on down arrow icon expands the list of languages to choose from.

Severity Minor

Priority  Low

10: Languages drop-down list remains open if no action has been done to it

Languages drop-down list does not close by itself if no action has been done to it



Description

Preconditions:

1. Navigate to presBeton.site

Steps to reproduce:

1. Click on Language switcher's down arrow icon in the Header to reveal the list of languages.

Actual result: Languages drop-down list can be only closed by click outside the list, it does not close by itself so the list remains open if user does other actions on the site.

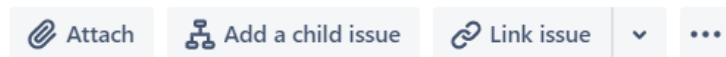
Expected result: If a user opens languages drop-down list, but does not choose anything, the list can be closed by click outside the list, or the list can automatically close in a few seconds by itself.

Severity Minor

Priority  Medium

11: Default chosen category button is not displayed as active on “Продукція”/”Продукция” page in both site versions

Default chosen category button is not displayed as active on “Продукція”/”Продукция” page on both site versions



Description

Preconditions:

1. Navigate to presBeton.site
2. Open “Продукція”/”Продукция” page on any site version.

Steps to reproduce: Pay attention to the categories buttons on the page.

Actual result: The relevant article “Декоративний бетон”/”Декоративный бетон” is shown on the page, but the corresponding category button is not highlighted and is not shown active on the page to show which category a user is on right now.

Expected result: By default, “Декоративний бетон”/”Декоративный бетон” category is chosen, and the relevant article about it is shown on the page. The corresponding category button is highlighted in gray.

Severity Minor

Priority  Low

12: Russian language page after refresh switches back to Ukrainian language

Russian language page after refresh switches back to Ukrainian language



Attach



Add a child issue




Link issue



Description

Preconditions:

1. Navigate to  presBeton.site
2. Choose the Russian version of the site.

Steps to reproduce:

1. Open any page - "Главная", "Продукция", "Галерея", "Контакты".
2. Refresh the page by pressing F5 or Refresh button in the browser.

Actual result: After refresh, the site switches back to the Ukrainian version.

Expected result: The page and site overall remain in the language chosen by a user.

Severity

Major

Priority



Medium

13: Orthographic mistake in the text on “Продукція”/”Продукция” page on both versions of the site

Orthographic mistake in the text on “Продукція”/”Продукция” page on both versions of the site

Attach

Add a child issue

Link issue

▼

...

Description

Preconditions:

1. Navigate to presBeton.site
2. Choose any version of the site.
3. Open “Продукція”/”Продукция” page.

Steps to reproduce:

1. Examine the “Декоративний набризок” / “Декоративный набрызг” category.
2. Scroll down to the bottom of the page.
3. Examine the timetable information.

Actual result: In the Ukrainian version, the heading of the article is written with mistake as “Декоративний набризк” and does not correspond to the button name. In the Russian version, the heading of the article is written with a mistake as “Декоративный набрызк” while button reads: “Декоративный набрызг”.

Expected result: In the Ukrainian version, “Декоративний набризок” category is identical to the heading of the article below. In the Russian version, button and heading should have the same name as follows: “Декоративный набрызг”

Severity

Minor

ПРОДУКЦІЯ

Декоративний бетон

Декоративний набризк

Вертикальне декорування



ДЕКОРАТИВНИЙ НАБРИЗК


Набризк на бетонне покриття - це унікальний матеріал, який може перетворити звичайний бетон на витвір мистецтва.

Ось кілька причин, чому варто замовити набризк на бетонне покриття:

14: Orthographic mistakes in the text on the "Головна" page on the Ukrainian version

Orthographic mistakes in the text on the "Головна" page on the Ukrainian version

 Attach

 Add a child issue


 Link issue

▼

...

Description

Preconditions:

1. Navigate to  presBeton.site
2. Choose Ukrainian version of the site.
3. Open "Головна" page.

Steps to reproduce:

1. Scroll down to the bottom of the page.
2. Examine the text about the company.

Actual result: The text contains orthographic mistakes in two sentences: "Працюємо лише з якісними матеріалами" and "Висока якість виготовлення".

Expected result: The text says: "Працюємо лише з якісними матеріалами" and "Висока якість виготовлення".

Severity

Minor

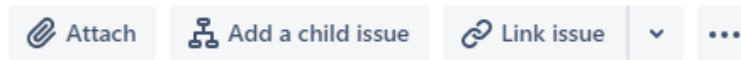
Priority

📄 Lowest

- ✓ Ми майстри своєї справи
- ✓ Працюємо тільки з якісними матеріалами
- ✓ Виконання робіт у термін
- ✓ Висока якість виготовлення

15: [Regression] Category button remains with the same style properties when hovered over

[Regression] Category button remains with the same style properties when hovered over



Description

Preconditions:

1. Navigate to presBeton.site
2. Open "Продукция"/"Продукция" page on any site version.

Steps to reproduce: Hover the mouse cursor over any category button that is not active/chosen at the moment



Actual result: The button of the category remains white after hover.

Expected result: When mouse cursor hovers over the button, it changes to the mouse pointer. The button itself becomes dark gray.

Severity Minor

Priority  Medium

ПРОДУКЦИЯ



16: Pagination bullets blend with the photo in the banner slideshow on the "Головна" page

Pagination bullets blend with the photo in the banner slideshow on the "Головна" page

 Attach  Add a child issue  Link issue  

Description

Preconditions:

1. Navigate to  presBeton.site

Steps to reproduce: 1. Click on pagination bullets to go to another photo in the banner slideshow.

2. Examine the pagination bullets on the last fourth slide.

Actual result: Pagination bullets are not seen on the fourth photo of the slideshow. The photo or the color of the pagination bullets should be changed. For better convenience of a user, right and left arrow icons should be added so a user could choose the way of switching between the slides.

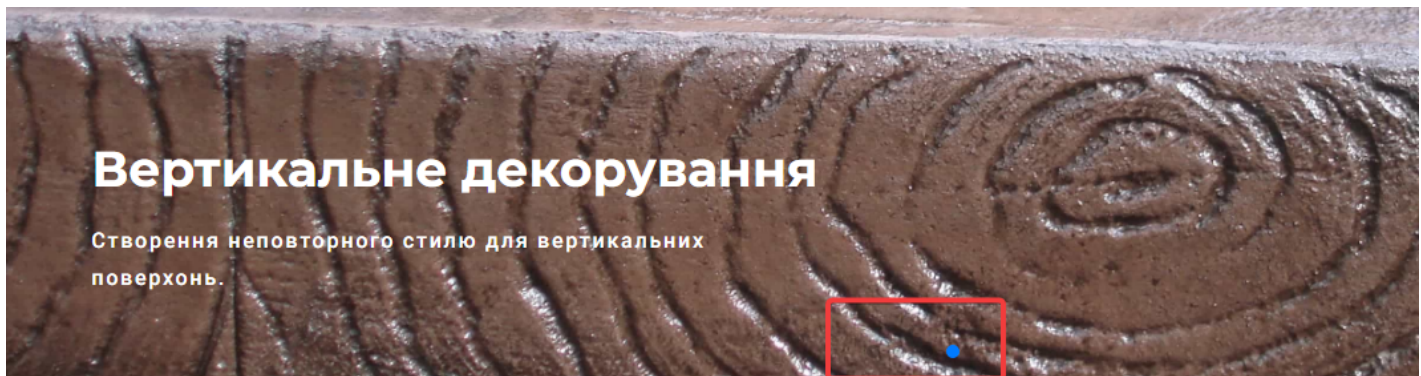
Expected result: Pagination bullets should be clearly visible on any photo in the banner.

Severity

Minor

Priority

 Low



17: Photos of different categories are situated differently on the screen in Галерея

[Regression] Photos of different categories are situated differently on the screen in Галерея

Attach Add a child issue Link issue

Description

Preconditions:

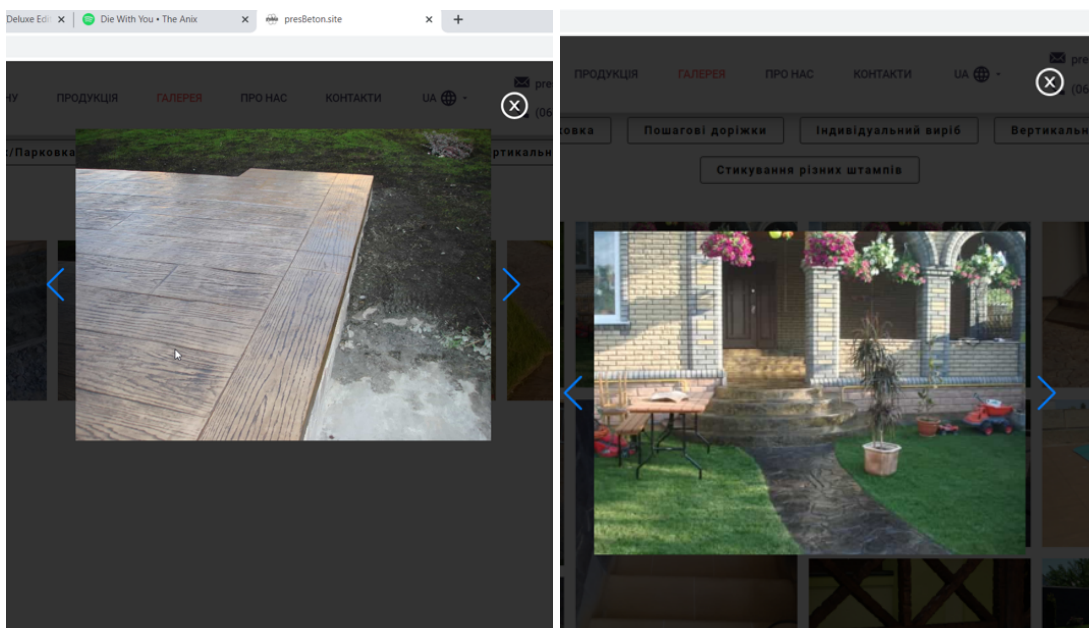
1. Navigate to presBeton.site
2. Open "Галерея" in the navigation menu.

Steps to reproduce:

1. Open any category among the following: "Заїзд в гараж/Парковка", "Відмостка", "Басейн", "Тераса", "Вертикальне декорування", "Стикування різних штампів".
2. Open any photo and go through the Gallery by pressing on right or left arrow icon.
3. Examine the position of a photo on the screen.
4. Open any category among the following: "Сходи", "Поріг", "Парапет", "Доріжки", "Набриз", "Покрокові доріжки", "Індивідуальний виріб".
5. Open any photo and go through the Gallery by pressing on right or left arrow icon.
6. Examine the position of a photo on the screen.






Actual result: In one group of categories, a horizontal photo is pressed to the top of the page, leaving too much of space to the bottom with the "Close" button next to the upper right corner of a photo. In the other group of categories, a horizontal photo is aligned to center vertically, but the "Close" button is situated far higher. The "Close" button should be put in the upper right corner of the slideshow mode and the photos should be in the same place aligned to center vertically.

Expected result: In every category, a horizontal photo is aligned to center vertically, with equal distance to the top and bottom of the page. The "Close" button is situated always next to the upper right corner of the photo.




18: Chosen photo category in Галерея switches to "Bci" category after page refresh on any site version

Chosen photo category in Галерея switches to "Bci" category after page refresh on any site version

 Attach  Add a child issue  Link issue  

Description

Preconditions:

1. Navigate to  presBeton.site
2. Open "Галерея" in the navigation menu.

Steps to reproduce:

1. Click on any category in the "Галерея" page.
2. Refresh the page by pressing F5 or Refresh button in the browser.

Actual result: After refresh, the "Галерея" page displays photos in the category "Bci" instead of the category selected before the refresh.

Expected result: On the refreshed page, the chosen photo category remains chosen and displays photos of the selected category.

Severity






Minor

Priority

 High


19: Photos in slideshow are displayed in random order on Галерея page with last photo reached before all photos are seen

Photos in slideshow are displayed in random order in Галерея page with last photo reached before all photos are seen

 Attach  Add a child issue  Link issue  

Description

Preconditions:

1. Navigate to  presBeton.site
2. Open "Галерея" in the navigation menu.

Steps to reproduce:

1. Click on any category on the "Галерея".
2. Open any photo and go through the Gallery by pressing on "Next" button.
3. Compare the next photo in the slideshow mode to the photo that is located next to the starting photo on the category page.

Actual result: Photos are shown in the slideshow mode in a random order that does not coincide with the order they are placed in on the category page. A user can click through the photos and reach the last photo in the category that disables the "Next" button without having seen all the photos of the category.

Expected result: Photos are shown in the order they are placed in on the category page. A user can click through all the photos from the beginning till the end. The last photo in the category disables the "Next" button indication the end.

Severity

Minor

20: Fields in Feedback form on both site versions lack the "required" sign

Fields in Feedback form on both site versions lack the "required" sign

 Attach

 Add a child issue

 [Link issue](#)

...

Description

Preconditions:

1. Navigate to presBeton.site
2. Choose any version of the site.

Steps to reproduce:

1. Click on "Контакти"/"Контакты" in the navigation menu.
2. Fill in the field "Електронна пошта"/"Электронная почта".
3. Leave the fields "Телефон", "Ім'я" та "Залиште своє повідомлення" ("Телефон", "Имя", "Оставьте свое сообщение") empty.
4. Press "Відправити"/"Отправит".
5. Fill in the fields "Електронна пошта"/"Электронная почта" and "Ім'я"/"Имя". The rest of fields are empty.
6. Press "Відправити"/"Отправит".
7. Fill in the fields "Електронна пошта"/"Электронная почта", "Ім'я"/"Имя" and "Телефон". "Залиште своє повідомлення"/"Оставьте свое сообщение" field is empty.
8. Press "Відправити"/"Отправит".

Actual result: Fields are not marked with the red sign * as an indicator that ALL the fields are required.


Expected result: All the required fields are marked with the sign * to let a user know what is mandatory for the Feedback form. The notification appears: "Fill in this field" next to "Залиште своє повідомлення" / "Оставьте свое сообщение" field.

Required fields sign missing

ЗВ'ЯЖІТЬСЯ З НАМИ



presbetons@gmail.com



(067) 322-89-99 / (067) 404-62-69



Працюємо без вихідних
з 9:00 до 21:00

Електронна пошта

Електронна пошта

Ім'я

Повне ім'я

Телефон

+380669900000






Залиште своє питання

Залиште своє питання...

Відправити


21: Same sentence repeated in two subsequent clauses on Продукция page in Russian version of the site

Same sentence repeated in two subsequent clauses on Продукция page in Russian version of the site

 Attach  Add a child issue  Link issue  

Description

Preconditions:

1. Navigate to  presBeton.site
2. Choose the Russian version.

Steps to reproduce:

1. Click on “Продукция” in the navigation menu.
2. Scroll down to the bottom of the page.
3. Examine the timetable information.

Actual result: Clauses No. 6 and No. 7 contain the same text: “Декоративный штампованный бетон может быть выполнен в разных цветах и текстурах, что позволяет уникальные и индивидуальные дизайнерские решения”. Moreover, there is a word missing between the words “позволяет” and “уникальные”.

Expected result: Each and every clause about the “Декоративный бетон” in the relevant article is unique and conveying an atomic thought.

22: 404 error page contains an orthographic mistake

404 error page contains an orthographic mistake

Attach

Add a child issue

Link issue

Description

Preconditions:

1. Navigate to presBeton.site

Steps to reproduce:

1. Click on any page in the navigation menu.

2. Place the cursor in the URL row in the browser.

3. Add some extra symbols to the URL of the page.

4. Press "Enter".

Actual result:

Text on the page contains a mistake: "Not Found" is written without the space between the words as "NotFound".

Expected result:


The page appears with text "404 Not Found".

Severity

Minor

Priority

Lowest




НА ГЛАВНУЮ


ПРОДУКЦИЯ



ГАЛЕРЕЯ

О НАС

КОНТАКТЫ

RU 

 presbetons@gmail.com

 (067) 322-89-99  (067) 322-89-99






404

NotFound

404
NotFound


23: Orthographic mistake in the modal window when “Форма зворотнього зв'язку” is successfully sent in the Ukrainian version.

Orthographic mistake in the modal window when “Форма зворотнього зв'язку” is successfully sent in Ukrainian version.

 Attach  Add a child issue  Link issue  

Description

Preconditions:

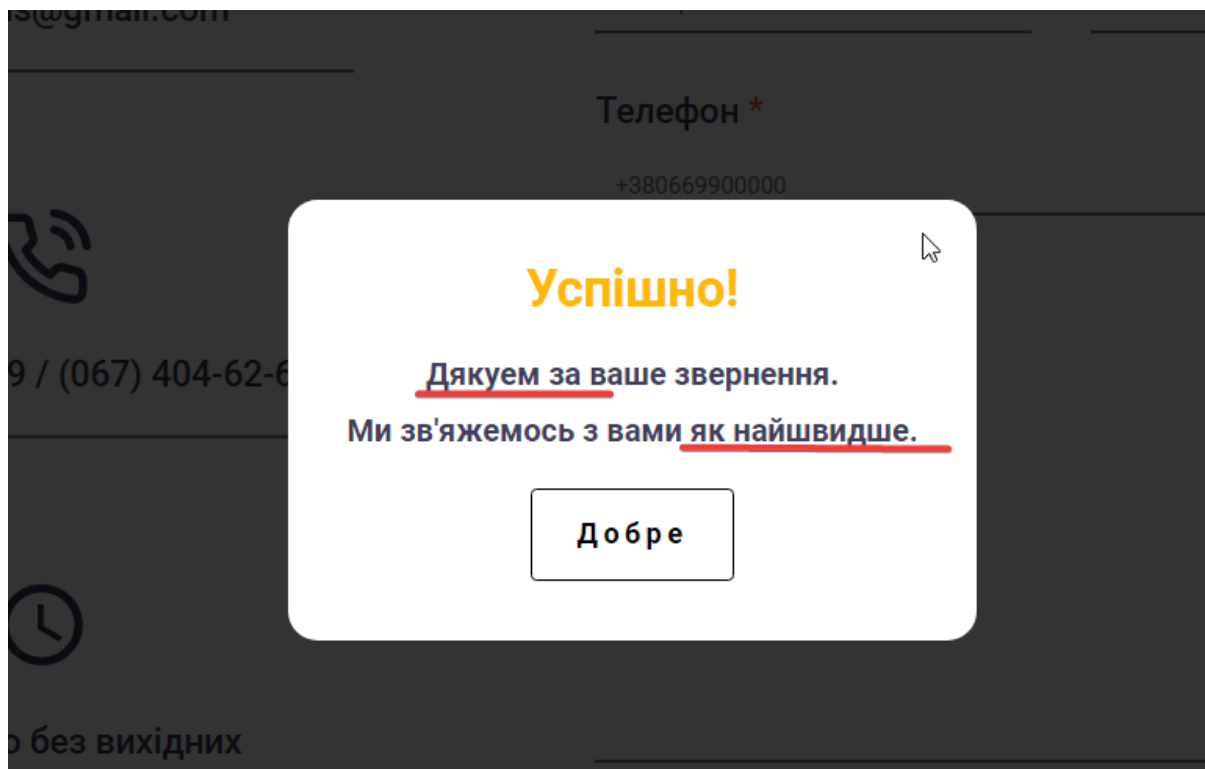
1. Navigate to  presBeton.site
2. Choose the Ukrainian version.

Steps to reproduce:

1. Click on “Контакти” in the navigation menu.
2. Fill in the “Форма зворотнього зв'язку” with valid data.
3. Press “Відправити”.

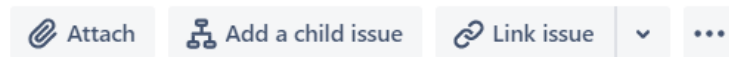
Actual result: The text in the appearing modal window contains orthographic mistakes: “Дякуем” instead of “Дякуємо”, “якнайшвидше” is written as “як найшвидше”. It is better to use “Відпралено!” instead of “Успішно!” at the beginning of the message.

Expected result: Modal window appears with the text: “Відпралено! Дякуємо за ваше звернення. Ми зв'яжемося з вами якнайшвидше.”



24: Modal window after Feedback form is sent lacks the "Close" button and does not close on backdrop click

Modal window after Feedback form is sent lacks the "Close" button and does not close on backdrop click.



Description

Preconditions:

1. Navigate to presBeton.site
2. Choose the Ukrainian version.

Steps to reproduce:

1. Click on "Контакти" in the navigation menu.
2. Fill in the "Форма зворотнього зв'язку" with valid data.
3. Press "Відправити".

Actual result: Modal window can be closed by pressing "Добре" button. "Close" button should be added, as well as the ability to close the window by clicking on backdrop so a user could choose the way to deal with the modal window.

Expected result: Modal window can be closed by pressing "Добре" button, by clicking on backdrop and "Close" button in the upper right corner of the modal window.