

Elections in Southwestern PA:  
Then and Now

by Moses Hertford

Trump won PA by 44,000 votes.

His margin in rural Southwestern counties was 55,000 higher than Romney's in 2012

"Reagan Democrats" Narrative

HEADLINE


HEADLINE

HEADLINE

---

Many historically-minded analysts have argued that Trump won by gaining support from white working class "Reagan Democrats"


## Pre-Reagan (1976)



In 1976, every PA county south or west of Pittsburgh voted for Democrat Jimmy Carter




## Trump (2016)




In 2016, every ~~county~~ rural + suburban county in the region voted for Trump

# "Reagan Democrats": Expected Results




Actual  
1976



Expected  
1984

=




Actual  
2016



The "Reagan Democrat" theory posits that Trump's electoral map in 2016 would look similar to Reagan's in 1980 or 1984



# Actual 1984 Results



1976 = 1984




2016

Trump won Pennsylvania ~~because of~~ by winning the Southwest  
— but there were never "Reagan Democrats" there

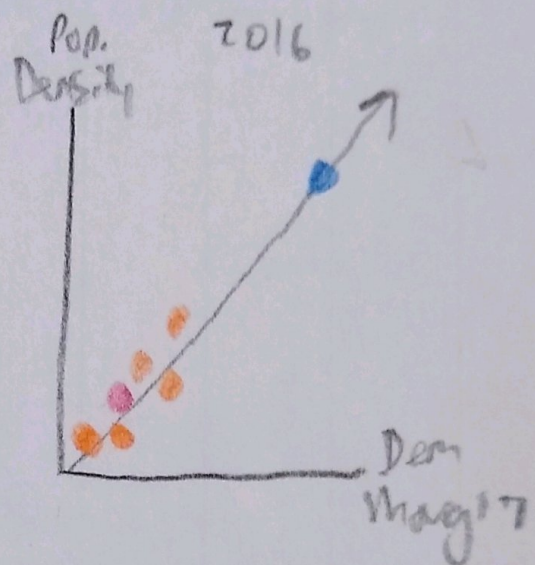
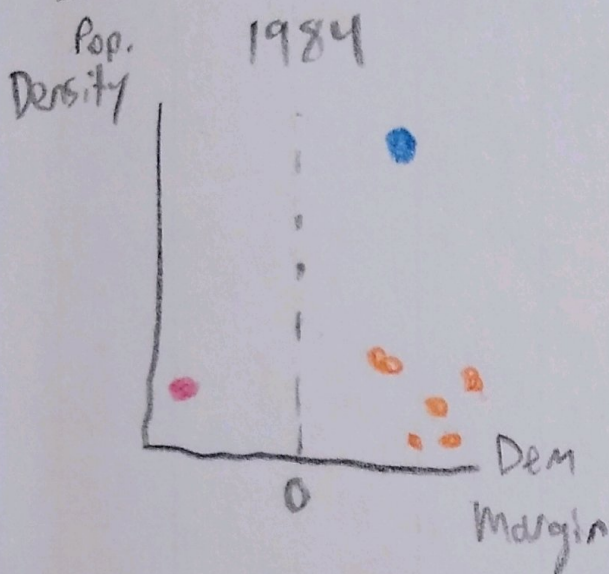
Trump's Margin in SW PA part of a larger trend,  
not an exception or a throwback

% Dem Margin






## Trump's New Rural-Suburban Coalition



Trump's coalition is not a return to Reagan's, but the conclusion of a long realignment process based on population density

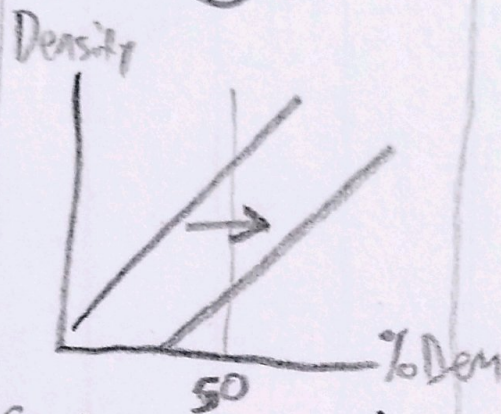
## Democratic Options in 2020

①



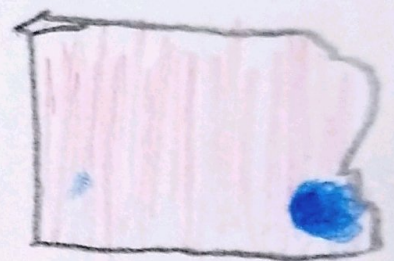
Reverse the trend by bringing rural voters back to the party

②



Shift the curve by increasing Democratic turnout across the board without fundamentally changing the coalition

③



Focus on increasing turnout in Philly ~~and~~ and cede Western PA to Trump