

# Global Terrorism Analytical Report

**Overview Report**

**Attack /Weapon  
Report**

**Attack /Weapon  
Report**

**Drillthrough  
Report**

# Overview Analytical Report

Attack  
/Weapon...

Insight  
Report

TOTAL ATTACK

182K

TOTAL SUCSESFUL  
ATTACK

162K

TOTAL DEATH

412K

TOTAL WOUNDED

524K

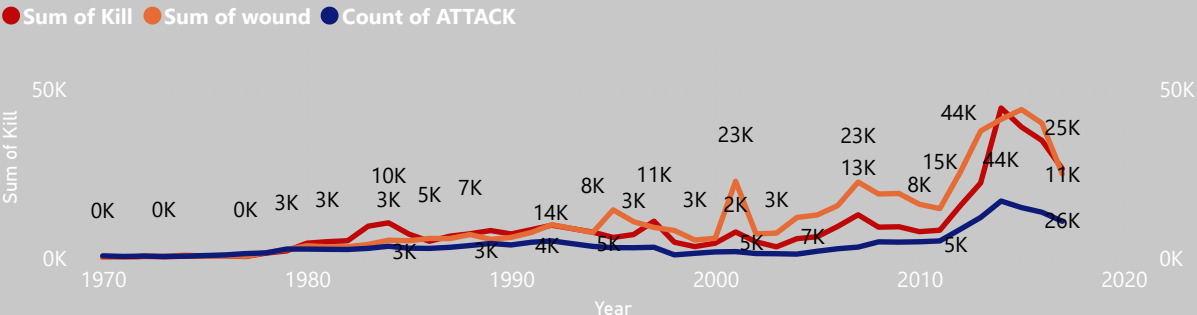
YEAR

All

COUNTRY

All

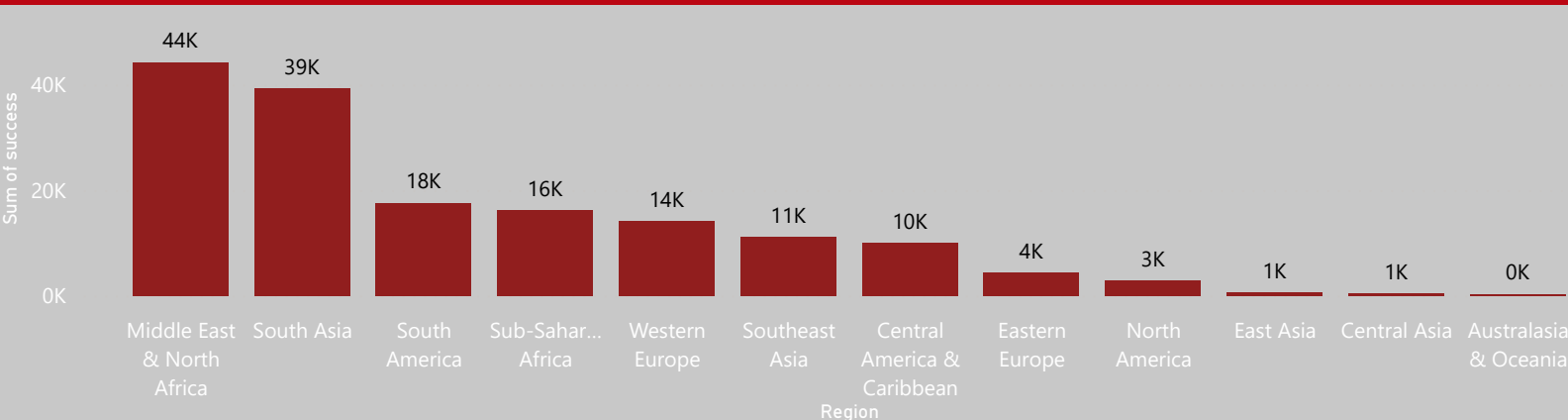
SUM OF KILL, WOUND AND COUNT OF ATTACK BY YEAR



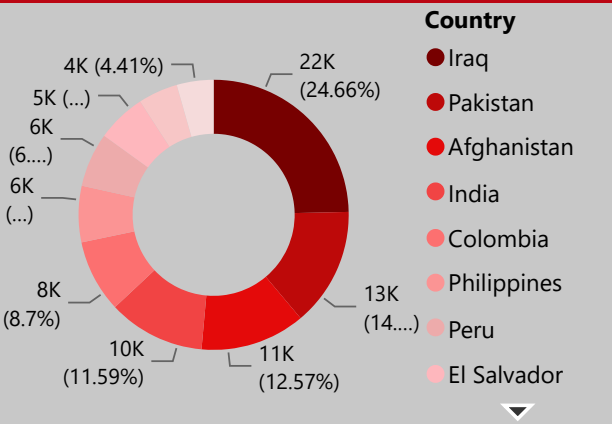
COUNT OF ATTACK BY COUNTRY AND REGION



SUCCESS BY REGION



SUCCESS BY COUNTRY



# Attack types and Weapons Analytical Report

Overview  
Report

Insight  
Report

TOTAL COUNTRIES  
ATTACKED

205

NO. OF GANGS

3537

HIGHEST ATTACK BY

Taliban

7478

EXPLOSION BY SUCIDE

6214

YEAR

All

COUNTRY

All

WEAPON TYPES

12

weapon type

Vehicle (not to include  
vehicle-borne explosives,  
i.e., car or truck bombs)

Unknown

Sabotage Equipment

Radiological

Other

Melee

Incendiary

Firearms

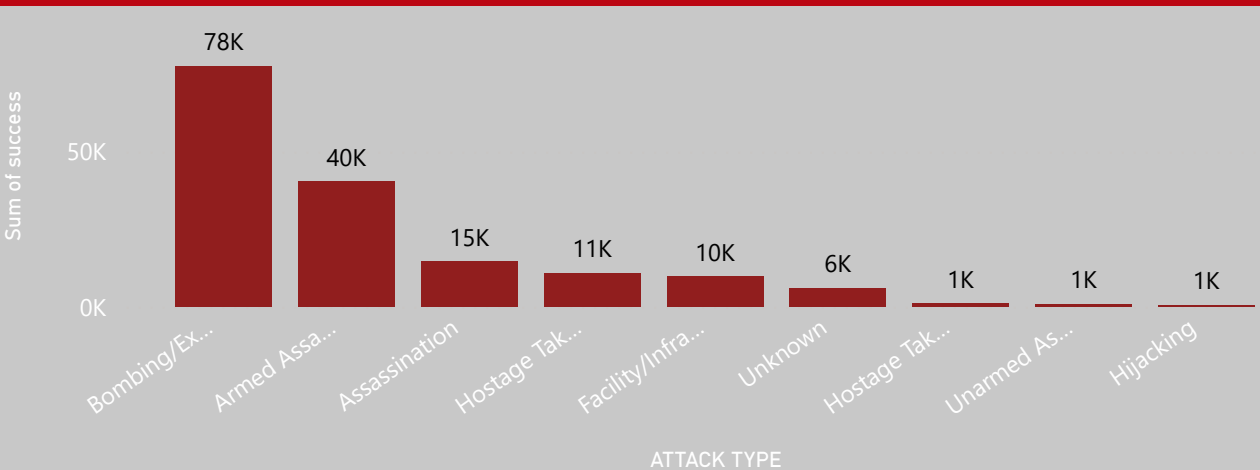
Fake Weapons

Explosives

Chemical

Biological

## SUCCESS BY ATTACK TYPE

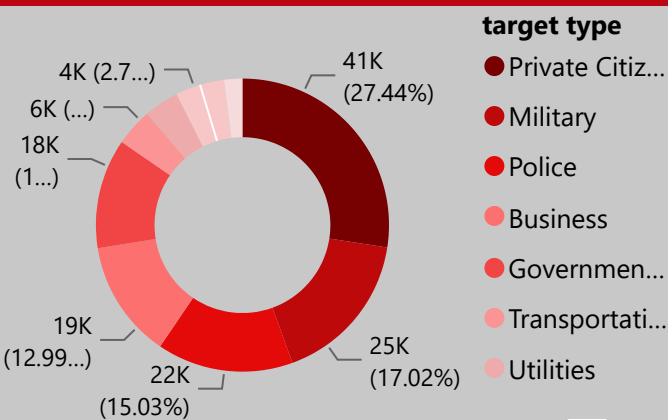


## ATTACK TYPE

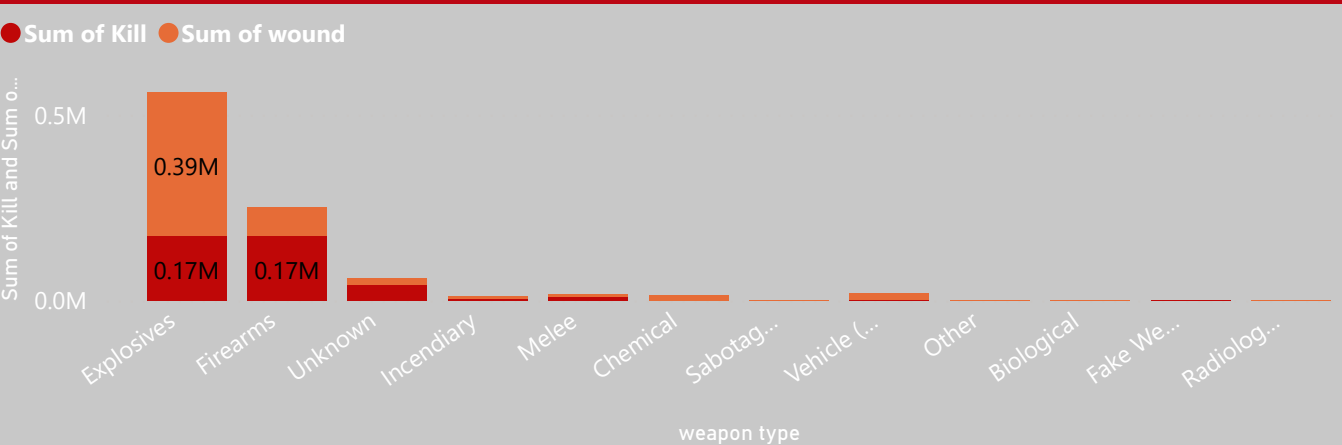
## Count of ATTACK

Bombing/Explosion	88255
Armed Assault	42669
Assassination	19312
Hostage Taking (Kidnapping)	11158
Facility/Infrastructure Attack	10356
Unknown	7276
Unarmed Assault	1015
Hostage Taking (Barricade Incident)	991
Hijacking	659
Total	181691

## SUCCESS BY TARGET TYPE



## SUM OF KILL, WOUND AND COUNT OF ATTACK TYPE BY WEAPON



# Insights

Overview  
Report

Attack  
/Weapon..

## Global report Insights

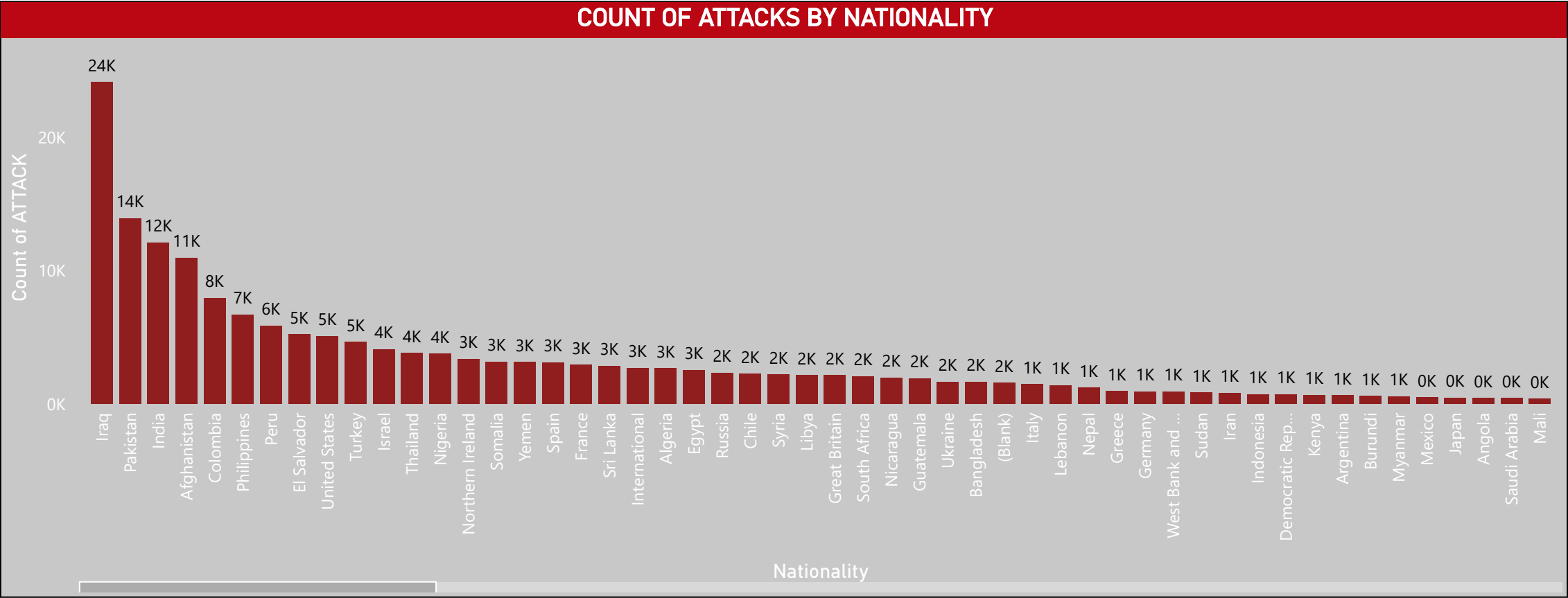
- **Total attacks** made from 2070 to 2017 were **182K**, out of which **162 K were successful**.
- Total **deaths** and **wounded** are **412K** and **524K** respectively.
- It can be visualized that the **attacks** have gradually **increased** upto **2014(Highest)**. **After 2014**, there is a **decrease** in count Of attacks. This shows that the countries have started taken necessary actions towards the problem.
- **Middle east and north Africa region** is the **highest** prone area for attacks. **Iraq, Pakistan, Afghanistan, India and Columbia** are the **top countries** having highest number of attacks in order. These countries should majorly work on the security to keep their citizens safe.

## Attack Type and Weapon Insights

- **205 Countries** have been **attacked** globally by different groups for multiple reasons.
- Total number of **terrorist groups** are **3537**. **Taliban group** is the dangerous group which has made **7478** Attacks globally I.e. the highest.
- Total 12 type of weapons are used. Most **commonly used weapon is explosives** since the year 1970. There are cases were **explosions** are done **by suicide** method and that is about **6214 attacks**.
- Also, **explosion** method have created the **most impact** as the no. killed and wounded is the highest.
- It can be seen that the **Top 5 target** types are **Private Citizens, Military, Police, Government and Businessmen**



# Count of Events By Nationality



TOTAL ATTACK

182K

TOTAL SUCCESFUL  
ATTACK

182K

Reset