

Banking Loan Dashboard



Year

2021

Month Name

All

Grade

All

Purpose

All

State

All

Loan Application

MTD

39K

MOM

6.91%

4K

Funded Amount

MTD

436M

MOM

13.0...

54M

Amount Received

MTD

473M

MOM

15.84%

58M

AVG Interest Rate

MTD

12.05%

MOM

3.47%

0.12

AVG DTI

MTD

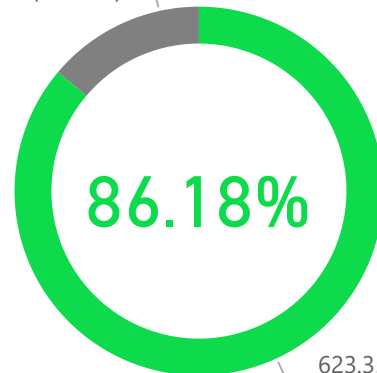
13.33%

MOM

3.47%

0.14

100.00% (13.82%)



623.35%
(86.18%)

435786170

Good A...

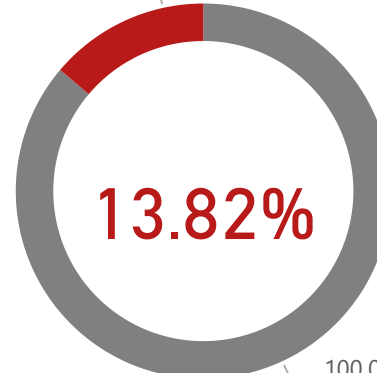
33243

Good Loan...

370224850

Good Fun...

16.04% (13.82%)



100.00%
(86.18%)

37284763

Bad Amount Received

65532225

Bad Funded Amount

5333

Bad Loan Application

Loan Status	Total Loan Application	Total Funded Amount	Total Amount Received	MTD Funded Amount	MTD Amount Received	AVG Interest Rate	AVG DTI
Fully Paid	32,145	351,358,350	411,586,256	41302025	47815851	11.64%	13.17%
Charged Off	5,333	65,532,225	37,284,763	8732775	5324211	13.88%	14.00%
Current	1,098	18,866,500	24,199,914	3946625	4934318	15.10%	14.72%
Total	38,576	435,757,075	473,070,933	53981425	58074380	12.05%	13.33%

Banking Loan Dashboard



Loan Application

MTD **39K** MOM **6.91%**
4K

Funded Amount

MTD **436M** MOM **13.04%**
54M

Amount Received

MTD **473M** MOM **15.84%**
58M

AVG Interest Rate

MTD **12.05%** MOM **3.47%**
0.12

AVG DTI

MTD **13.33%** MOM **3.47%**
0.14

Year

2021

Month Name

All

Grade

All

Purpose

All

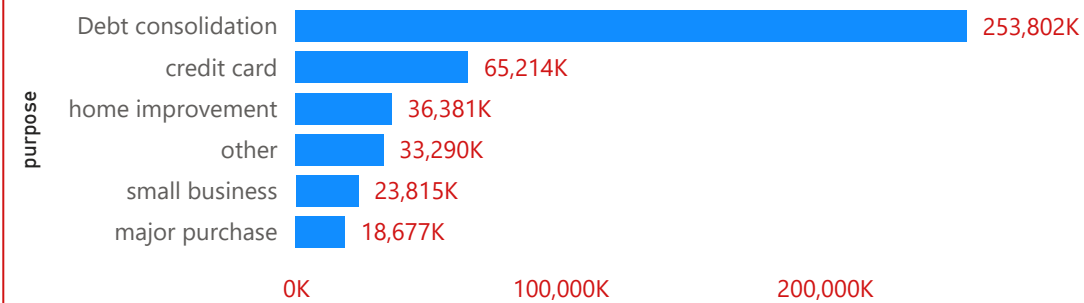
State

All

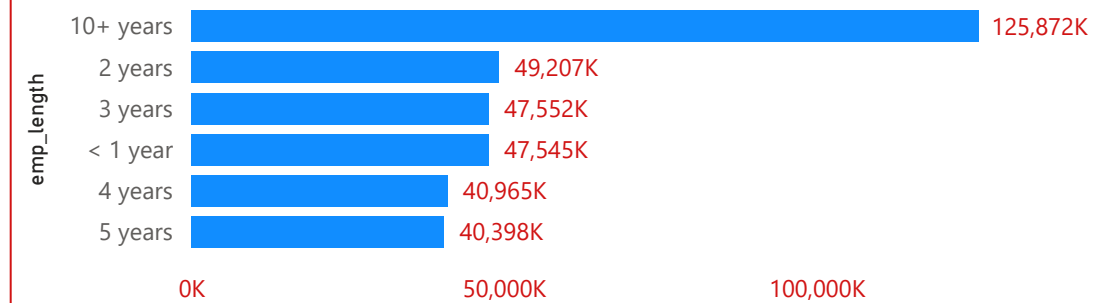
Parameter

Total Amount Receiv...

Total Amount Received By Purpose



Total Amount Received By Emp length



Total Amount Received By Month

