

St John's Medical College Hospital



Total Hospitals



4623

Total Patients



4812

Avg Staying Days



12

Diseases Type



116

Total Recovered



4024

States Covered



2947

Year

All

Month

All

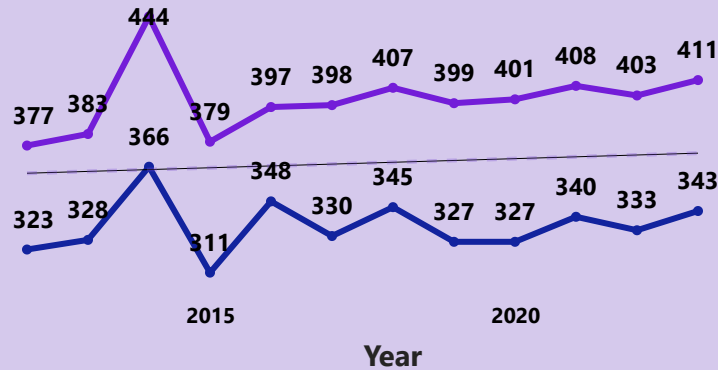
State

All

Method

All

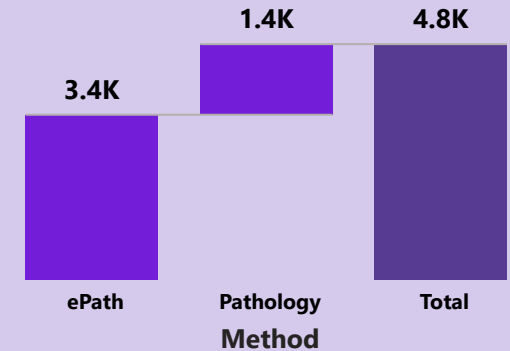
Total Patients/Recovered by Date



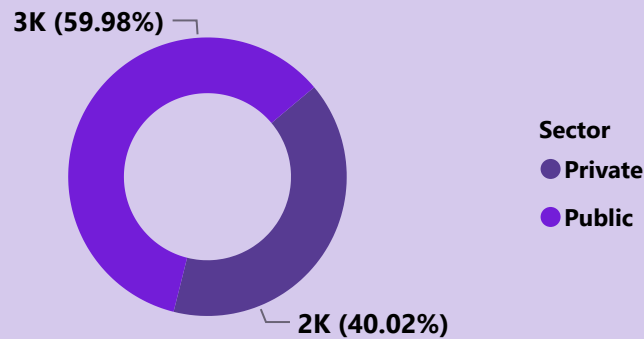
Total Recovered



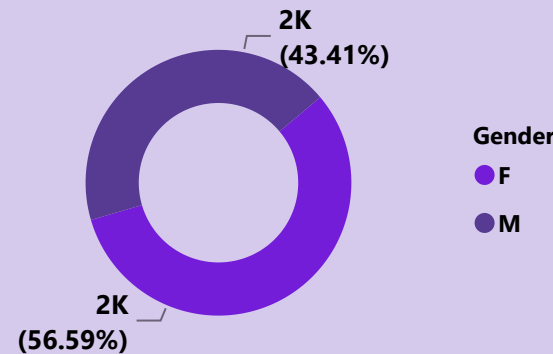
Total Patients by Method



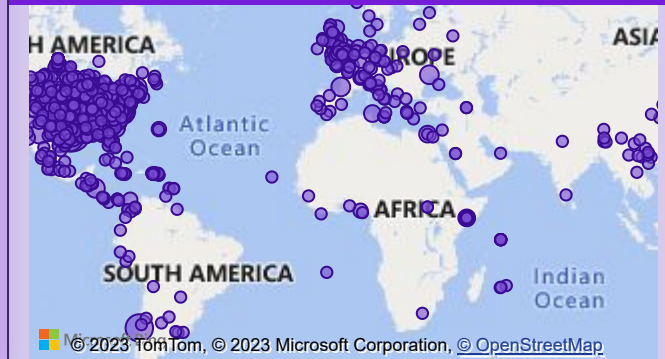
Total Patients by Sector



Total Recovered by Gender



Total Death by State



Total Patients trended down, resulting in a 11.86% decrease between 2012 and 2023.

Total Patients jumped from 118 to 128 during its steepest incline between 2012 and 2022.

ABBEVILLE 2 ▲ 2

ABERDEEN 4 ▲ 3

ABILENE 3 ▲ 1

ABINGDON 1 1

ABINGTON 1 ▲ 1

Hospital Name

ABBEVILLE AREA MEDICAL CENTER

Date of Diagnosis

01 January 2012

Total Hospitals

4623

Total Patients

4812

Total Recovered

4024

Total Death

726