




Online Retail Dashboard _TATA PROJECT

[Overview](#)[Details](#)

In November, Total Revenue peaked at 1,496,432, surpassing April's lowest revenue of 505,007 by 196.32%. November also contributed 15.02% to the overall revenue, while the Quantity ranged from 110,480 to 4,263,829 across all five countries.



Total Order

542K



Total Revenue

9.97M



Total Quantity

5176K



Year

2010

2011

Month

All

Country

All

CustomerID

All



Online Retail Dashboard _TATA PROJECT

Overview

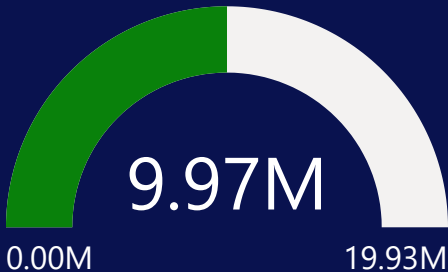
Details



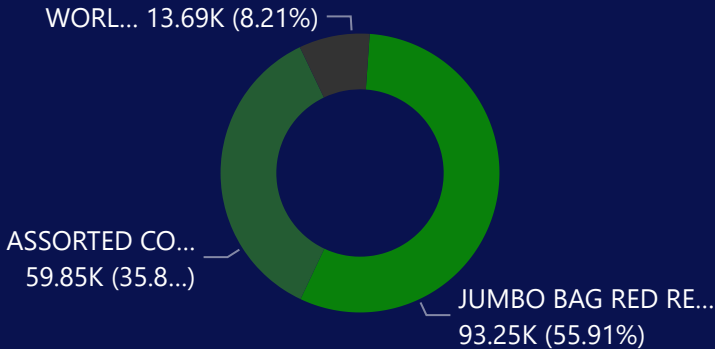
Revenue by Date



Total Revenue



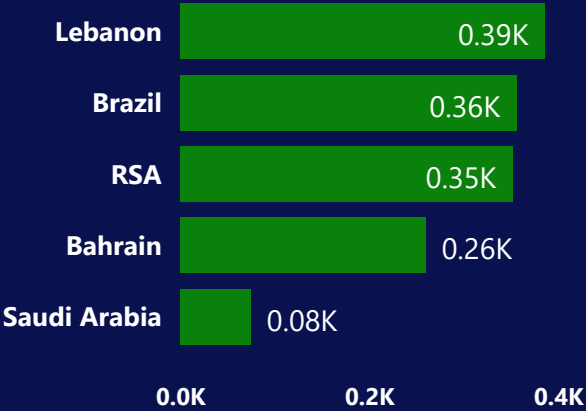
Top3 Product by Revenue




Top5 Country by Sales



Bottom5 Country by Sales



Top5 Customer by Order



Total Order by Country

