



Hotel Name

All

Origin Country

All

Destination Coun...

All

State

All



Overview

Report



Total State

219



Total Pepoles

266K



Total Hotel

614

Avg of Hotel Rating

★★★★☆ 4.29

Total Bookings trended up, resulting in a 98.06% increase between 2010 and 2019.

At 221, Grand Hyatt had the highest Total Bookings and was 202.74% higher than The Cottage Motel, which had the lowest Total Bookings at 73.

Across all 614Hotel Name, Total Bookings ranged from 73 to 221.

Total Bookings started trending up on 2014, rising by 60.90% (3596) in 5years.

Total Bookings jumped from 5905 to 9501 during its steepest incline between 2014 and 2019.

Year	Month	Hotel Name	State	Origin Country	Destination Country	Total Bookings	Total Destinatic
2017	March	Roadside	Johor	Malaysia	Japan	2	
2016	February	Amuser Suites	Central	Singapore	Canada	2	
2015	August	Belmond Hotel Splendido	Central	Singapore	Israel	2	
2013	July	Red Velvet Hotel	Johor	Malaysia	Iceland	2	
2019	August	Park Central Hotel	Qui Nhon	Vietnam	China	2	
2013	October	Rancho Valencia Resort & Spa	Central	Singapore	Iceland	2	
2013	March	Americana Hotel	Central	Singapore	Egypt	2	
2011	October	Hampton Inn & Suites	Central	Singapore	New Zealand	2	
2015	April	Blue Fantasy Inns	Central	Singapore	Italy	2	
2018	December	Ballyfin	North	Singapore	France	2	
2019	February	The Peninsula Beverly Hills	Central	Singapore	Kenya	2	
2017	May	Summer Haven	Sarawak	Malaysia	Mexico	2	
2012	May	The Worldly Traveler	Central	Singapore	Iran	2	
2018	May	The Unwashed Inn	Central	Singapore	Brazil	2	
Total						66535	2



Motiranjana Travels

Female

Male

Overview

Report



Total Bookings



67K

Total Price(GST)



11.13M

Total Destinations



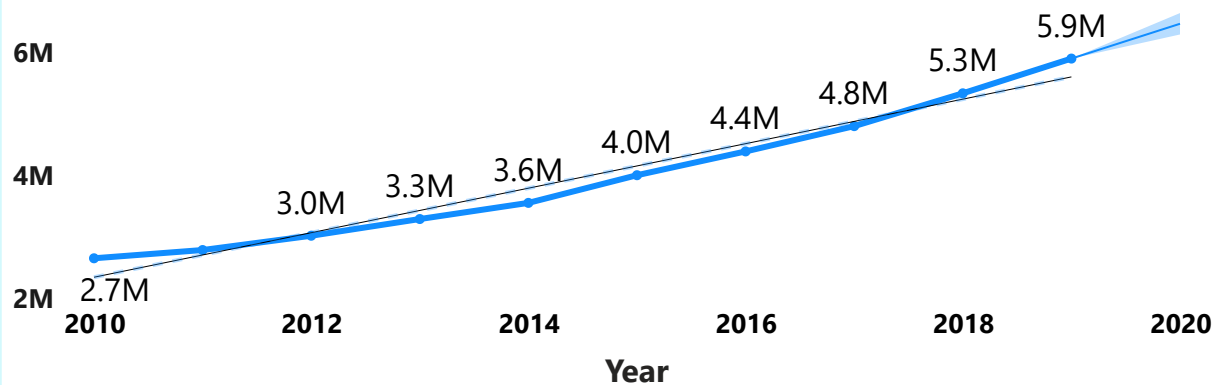
228

Avg Age



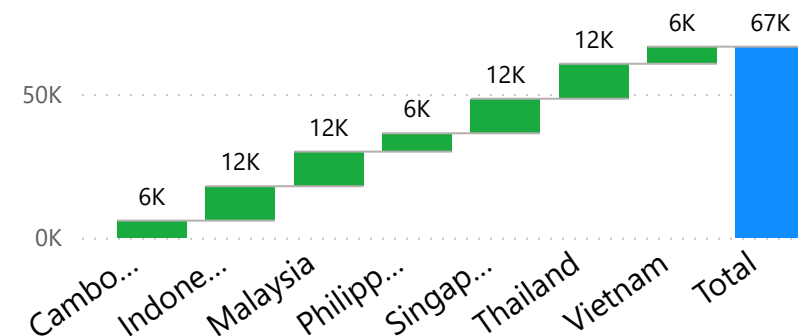
38.44

Revenue by Year

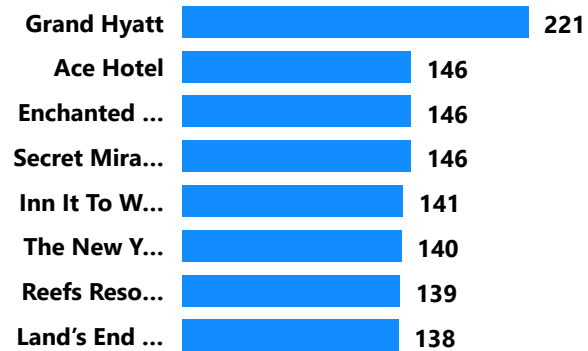


Customer by Origin Country

● Increase ● Decrease ● Total

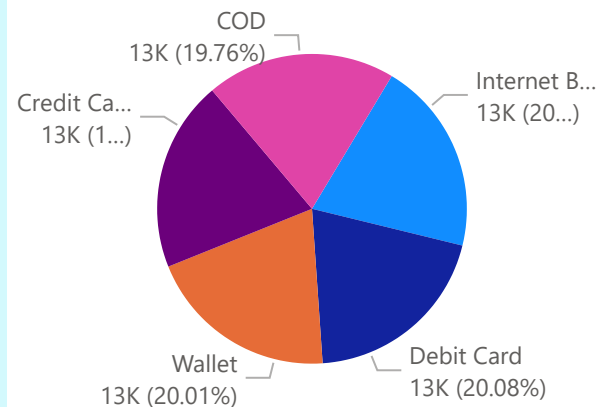


Top 10 Bookings by Hotel



Total Bookings

Payment Mode by Customer



Bookings by Location



Year

All

Month Name

All

Age

All

Destination Co...

All