



Report on project

BY

Thurakapudi Mounika

Reg No: 120131704026

Pydah Degree College

BER

DAY -1

Bug Bounty

Task -1

Step -1

hackerone. Com

Step -2

Domain name exploring

Step -3

I choose accenture.nl

Domain name

Step -4

Osi nt frame work

in another tab

Step -5

Domain name - whois records - whois

Step -6

Whois redirects to new tab

Step -7

Paste the domain name

Step -8

I got some information of that site

Domain name: accenture.nl

Status: active

Registrar:

Corporation Service Company Limited

5 Churchill Place, Canary WHARF

E14 5HU London

United Kingdom of Great Britain & N Ireland

Creation Date: 2000-10-26

Updated Date: 2023-03-22

DNSSEC: yes

Domain nameservers:

cfans1001.accenture.com

cfans1002.accenture.com

amrns1501.accenture.com

apans3501.accenture.com

emens3501.accenture.com

Record maintained by: SIDN BV

As the registrant's address is not in the Netherlands, the registrant is obliged by the General Terms and Conditions for .nl Registrants to use SIDN's registered office address as a domicile address. More information on the use of a domicile address may be found at

https://www.sidn.nl/downloads/procedures/Domicile_address.pdf

Copyright notice

No part of this publication may be reproduced, published, stored in a retrieval system, or transmitted, in any form or by any means, electronic, mechanical, recording, or otherwise, without prior permission of SIDN.

These restrictions apply equally to registrars, except in that reproductions and publications are permitted insofar as they are reasonable, necessary and solely in the context of the registration activities referred to in the General Terms and Conditions for .nl Registrars.

Any use of this material for advertising, targeting commercial offers or similar activities is explicitly forbidden and liable to result in legal action. Anyone who is aware or suspects that such activities are taking place is asked to inform SIDN.

(c) SIDN BV, Dutch Copyright Act, protection of authors' rights

(Section 10, subsection 1, clause 1).

Information Updated: 2023-07-11 06:25:13

Day-1

Task -2

Finding vulnerable sites

Step -1

Securitytrails. Com

Step -2

Some sites will be shown

In contents

Step -3

Vulnerable sites

> CTFlearn

> bWAPP

> Google Gruyere

> Hellbound Hackers

> OWASP Multilidae | |

> HackThis!!

DAY -2

Foot printing and reconnaissance

Step-1

Search for domain name

I took

<https://marketplace.appsmart.com>

Step-2

Osint frame work

Step-3

Domain name - who is records - Domain tools whois

Step-4

Paste the domain name

Step-5

I got results of this site

Step-6

Registrant Domain Admin / This Domain is For Sale

Registrant Org HugeDomains.com

Registrant Country US

Registrar TurnCommerce, Inc. DBA NameBright.com

IANA ID: 1441

URL: <http://www.NameBright.com>

Whois Server: whois.NameBright.com(p)

Registrar Status clientTransferProhibited

Dates 4,250 days old

Created on 2011-11-21

Expires on 2025-11-21

Updated on 2020-11-15

Name Servers NSG1.NAMEBRIGHTDNS.COM (has 4,700,935 domains)

NSG2.NAMEBRIGHTDNS.COM (has 4,700,935 domains)

Tech Contact Domain Admin / This Domain is For Sale

HugeDomains.com

2635 Walnut Street,

Denver, CO, 80205, US

(p)

IP Address 52.71.57.184 - 813,907 other sites hosted on this server

IP Location United States - Virginia - Ashburn - Amazon Technologies Inc.

ASN United States AS14618 AMAZON-AES, US (registered Nov 04, 2005)

Domain Status Registered And No Website

IP History 227 changes on 227 unique IP addresses over 14 years

Registrar History 4 registrars with 2 drops

Hosting History 10 changes on 6 unique name servers over 14 years

Whois Record (last updated on 2023-07-12)

Domain Name: AppsSmart.com

Registry Domain ID: 1688302902_DOMAIN_COM-VRSN

Registrar WHOIS server: whois.NameBright.com

Registrar URL: <http://www.NameBright.com>

Updated Date: 2020-11-15T00:00:00.000Z

Creation Date: 2011-11-21T19:21:43.000Z

Registrar Registration Expiration Date: 2025-11-21T00:00:00.000Z

Registrar: TurnCommerce, Inc. DBA NameBright.com

Registrar IANA ID: 1441

Registrar Abuse Contact Email:

Registrar Abuse Contact Phone: +1.7204960020

Domain Status: clientTransferProhibited

<https://www.icann.org/epp#clientTransferProhibited>

Registry Registrant ID: Not Available From Registry

Registrant Name: Domain Admin / This Domain is For Sale

Registrant Organization: HugeDomains.com

Registrant Street: 2635 Walnut Street

Registrant City: Denver

Registrant State/Province: CO

Registrant Postal Code: 80205

Registrant Country: US

Registrant Phone: +1.3038930552

Registrant Phone Ext:

Registrant Fax:

Registrant Fax Ext:

Registrant Email:

Registry Admin ID: Not Available From Registry

Admin Name: Domain Admin / This Domain is For Sale

Admin Organization: HugeDomains.com

Admin Street: 2635 Walnut Street

Admin City: Denver

Admin State/Province: CO

Admin Postal Code: 80205

Admin Country: US

Admin Phone: +1.3038930552

Admin Phone Ext:

Admin Fax:

Admin Fax Ext:

Admin Email:

Registry Tech ID: Not Available From Registry

Tech Name: Domain Admin / This Domain is For Sale

Tech Organization: HugeDomains.com

Tech Street: 2635 Walnut Street

Tech City: Denver

Tech State/Province: CO

Tech Postal Code: 80205

Tech Country: US

Tech Phone: +1.3038930552

Tech Phone Ext:

Tech Fax:

Tech Fax Ext:

Tech Email:

Name Server: nsg1.namebrightdns.com

Name Server: nsg2.namebrightdns.com

DAY -3

Finding ports on - nmap

Step -1

Open kali linux

Step -2

Open terminal

Step -3

nmap track.amazon.com

Starting Nmap 7.94 (<https://nmap.org>) at 2023-07-13 10:45 IST

Nmap scan report for track.amazon.com (44.215.131.30)

Host is up (0.23s latency).

rDNS record for 44.215.131.30: ec2-44-215-131-30.compute-1.amazonaws.com

Not shown: 998 filtered tcp ports (no-response)

PORT

STATE SERVICE

\$1

80/tcp open http

443/tcp open https

Nmap done: 1 IP address (1 host up) scanned in 19.92 seconds

Step -4

I got 2 open ports

80/tcp http

443/tcp https

Step -5

Using chat gpt or google i got this information about those 2 open ports

80 HTTP, 443 HTTPS, they are used by web servers.

Can you hack something through port 80/443? It depends on the specific service that runs on

those ports (which specific web server, i.e. nginx), and on the content which is provided by the web

server. Usually it's latter which is vulnerable (sql injection, IDOR, look at OWASP top 10), even

though also the web server can be configured wrongly

It is used


Port 80 is used for unencrypted web traffic and port 443 is used for encrypted web traffic.

Port-443 allows data transmission over a secured network, while Port 80 enables data transmission in plain text.

Users will get an insecure warning if he tries to access a non-HTTPS web page. Port 443 encrypts network data packets before data transmission takes place.

What is TCP 443 used for?

The Internet Engineering Task Force (IETF) recognizes the TCP port number 443 as the default HTTPS protocol. It **provides an encryption algorithm for exchanging information between web servers and browsers.** HTTPS port 443 works by securing network traffic packets before the data transmission occurs.



DAY -4

Exploitation of vulnerabilities

Step -1

testphp.vulnweb.com

Step-2

In terminal

nmap testphp.vulnweb.com

Starting Nmap 7.94 (<https://nmap.org>) at 2023-07-14 13:50 IST

Nmap scan report for testphp.vulnweb.com

(44.228.249.3)

Host is up (0.28s latency).

CVSSV3.1:

rDNS record for 44.228.249.3: ec2-44-228-249-3.us-west-2.compute.amazonaws.com

Not shown: 999 filtered tcp ports (no-response) CVE-ID: CVE-2022-417

PORT STATE SERVICE

CWE-ID: CWE-125-Ouch

80/tcp open http

Exploit availability: No

Nmap done: 1 IP address (1 host up) scanned in 21.04 seconds

Step -3

Take ip address of domain and

nmap -sV 44.228.249.3 -p 80

nginx 1.0.7-1.23.1

\$ nmap -sV 44.228.249.3 -p 80

Starting Nmap 7.94 (<https://nmap.org>) at 2023-07-14 13:51 IST

ec2-44-228-249-3.us-west-2.compute.amazonaws.com (44.228.249.3)

Nmap scan report for

Host is up (0.30s latency).

PORT STATE SERVICE VERSION

80/tcp open http nginx 1.19.0

che 2.3 an

External links

Service detection performed. Please report any incorrect results at <https://nmap.org/submit/>

Nmap done: 1 IP address (1 host up) scanned in 23.10 seconds

Step -4

Copied the version

nginx 1.19.0 and

Pasted it in google

The results is

PHuiP-FPizdaM

What's this

This is an exploit for a bug in php-fpm (CVE-2019-11043). In certain nginx + php-fpm configurations, the bug is possible to trigger from the outside. This means that a web user may get code execution if you have vulnerable config (see [below](#the-full-list-of-preconditions)).

What's vulnerable

If a webserver runs nginx + php-fpm and nginx have a configuration like

```
location ~ [^/]\.php(/|$) {
```

```
...
```

```
fastcgi_split_path_info ^(.+?\.php)(/.*)$;
```

```
fastcgi_param PATH_INFO    $fastcgi_path_info;
```

```
fastcgi_pass  php:9000;
```

```
...
```

}which also lacks any script existence checks (like try_files), then you can probably hack it with this sploit.

The full list of preconditions

1. Nginx + php-fpm, location ~ [^/]\.php(/|\$) must be forwarded to php-fpm (maybe the regexp can be stricter, see [#1](https://github.com/neex/phuip-fpizdam/issues/1)).
2. The fastcgi_split_path_info directive must be there and contain a regexp starting with ^ and ending with \$, so we can break it with a newline character.
3. There must be a PATH_INFO variable assignment via statement fastcgi_param PATH_INFO \$fastcgi_path_info;. At first, we thought it is always present in the fastcgi_params file, but it's not true.
4. No file existence checks like try_files \$uri =404 or if (-f \$uri). If Nginx drops requests to non-existing scripts before FastCGI forwarding, our requests never reach php-fpm. Adding this is also the easiest way to patch.
5. This exploit works only for PHP 7+, but the bug itself is present in earlier versions (see [below](#about-php5)).

Isn't this known to be vulnerable for years?

A long time ago php-fpm didn't restrict the extensions of the scripts, meaning that something like /avatar.png/some-fake-shit.php could execute avatar.png as a PHP script. This issue was fixed around 2010.

The current one doesn't require file upload, works in the most recent versions (until the fix has landed), and, most importantly, the exploit is much cooler.

How to run

Install it using

go get github.com/neex/phuip-fpizdam

If you get strange compilation errors, make sure you're using go >= 1.13. Run the program using phuip-fpizdam [url] (assuming you have the \$GOPATH/bin inside your \$PATH, otherwise specify the full path to the binary). Good output looks like this:

2019/10/01 02:46:15 Base status code is 200

2019/10/01 02:46:15 Status code 500 for qsl=1745, adding as a candidate

2019/10/01 02:46:15 The target is probably vulnerable. Possible QSLs: [1735 1740 1745]

2019/10/01 02:46:16 Attack params found: --qsl 1735 --pisos 126 --skip-detect

2019/10/01 02:46:16 Trying to set "session.auto_start=0"...

2019/10/01 02:46:16 Detect() returned attack params: --qsl 1735 --pisos 126 --skip-detect <-- REMEMBER THIS

2019/10/01 02:46:16 Performing attack using php.ini settings...

2019/10/01 02:46:40 Success! Was able to execute a command by appending "?a=/bin/sh+-c+'which+which'&" to URLs

2019/10/01 02:46:40 Trying to cleanup /tmp/a...

2019/10/01 02:46:40 Done!

`After this, you can start appending `?a=<your command>` to all PHP scripts (you may need multiple retries).

Playground environment

If you want to reproduce the issue or play with the exploit locally, do the following:

- 1. Clone this repo and go to the `reproducer` directory.**
- 2. Create the docker image using `docker build -t reproduce-cve-2019-11043 .`. It takes a long time as it internally clones the php repository and builds it from the source. However, it will be easier this way if you want to debug the exploit. The revision built is the one right before the fix.**
- 2. Run the docker using `docker run --rm -ti -p 8080:80 reproduce-cve-2019-11043`.**
- 3. Now you have `http://127.0.0.1:8080/script.php`, which is an empty file.**
- 4. Run the exploit using `phuip-fpizdam `http://127.0.0.1:8080/script.php``**
- 5. If everything is ok, you'll be able to execute commands by appending `?a=` to the script: `http://127.0.0.1:8080/script.php?a=id`. Try multiple times as only some of php-fpm workers are infected.**

About PHP5

The buffer underflow in php-fpm is present in PHP version 5. However, this exploit makes use of an optimization used for storing FastCGI variables, `[_fcgi_data_seg]`(<https://github.com/php/php->

src/blob/5d6e923/main/fastcgi.c#L186). This optimization is present only in php 7, so this particular exploit works only for php 7. There might be another exploitation technique that works in php 5.

Credits

Original anomaly discovered by

[d90pwn](https://twitter.com/d90pwn) during Real World CTF. Root clause found by me (Emil Lerner) as well as the way to set php.inioptions. Final php.ini options set is found by [beched](https://twitter.com/ahack_ru).

DAY -5

Session hijacking attack

Step -1

Go to browser and search

Crosssite scripting clean sheet

Then select tags

Then copy the code

```
<noscript><img title="</noscript><img src  
onerror=alert(1)>"></noscript>
```

Step -2

Then take a domain name and search it in new tab

Then paste the code in that site

```
<noscript><img title="</noscript><img src  
onerror=alert(1)>"></noscript>
```

Then you will get a popup raised and gives 1

After that again search for

That code this time remove alert(1)

And replace it by

```
windows.location='http://127.0.0.1:1337/?cookie='+document.cookie  
,
```

Step -5

```
<script>alert("windows.location='http://127.0.0.1:1337/?cookie='+document.cookie");</script>
```

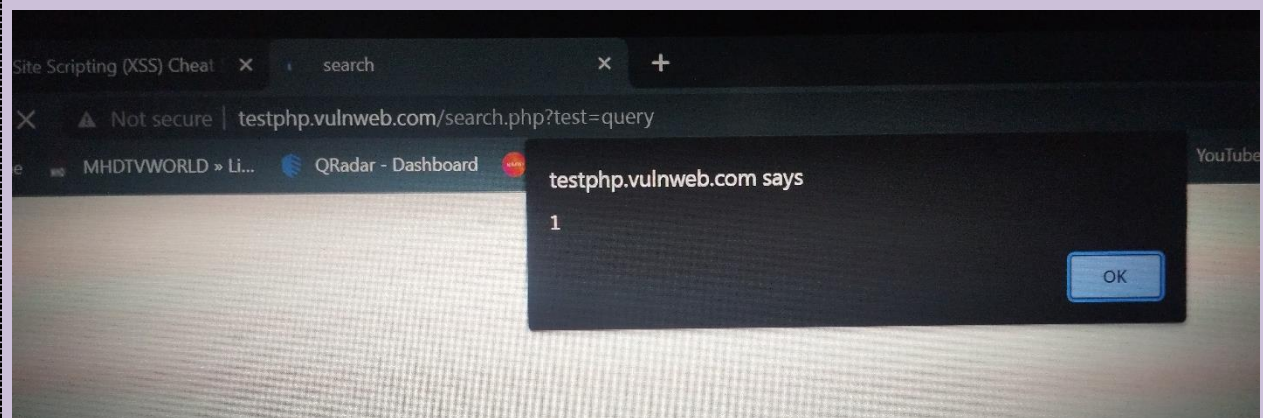
Step -6

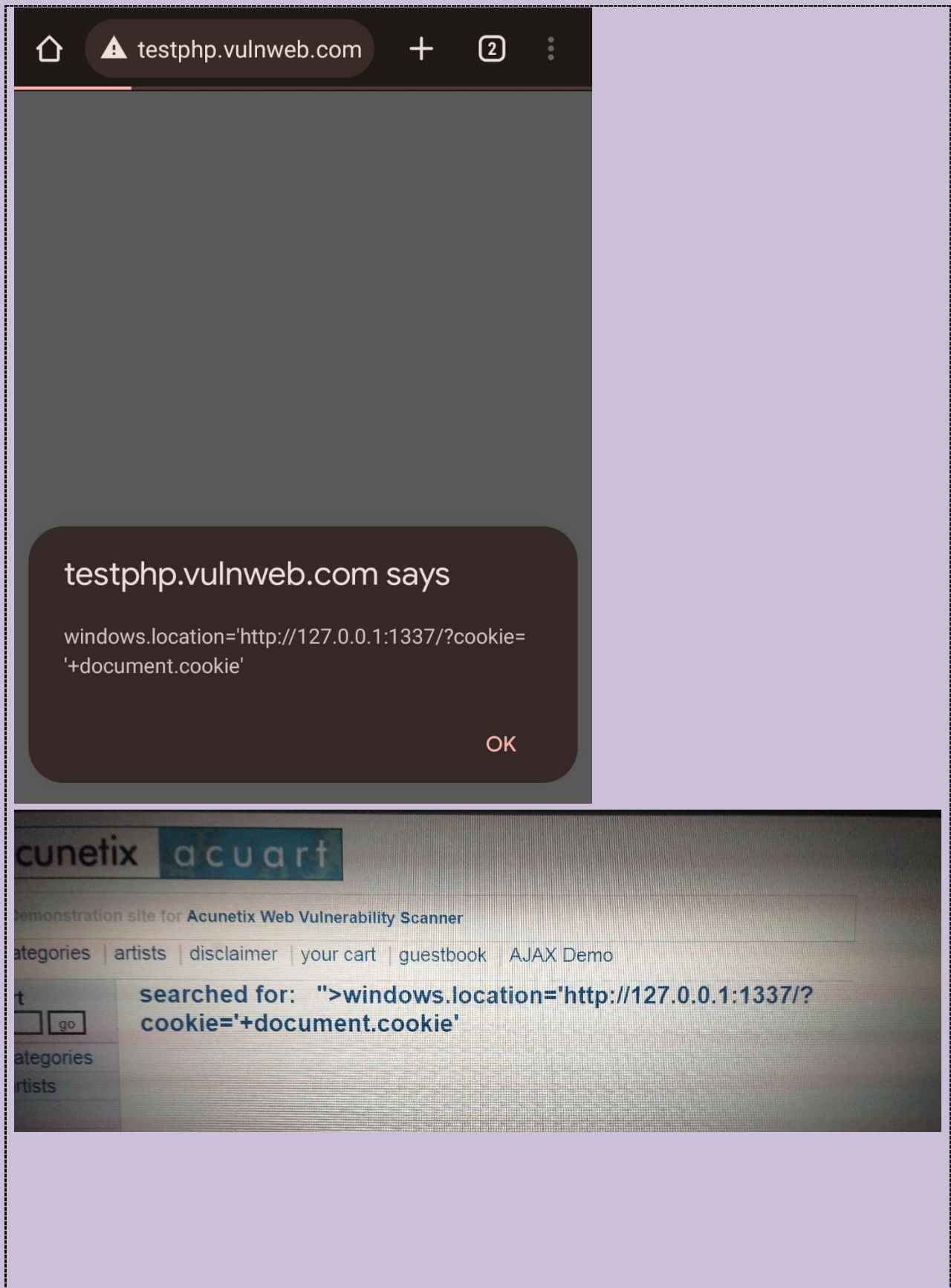
We got in popup

A testphp.vulnweb.com + 2

testphp.vulnweb.com says

```
windows.location='http://127.0.0.1:1337/?cookie='  
'+document.cookie'
```





DAY -6

Nmap checking connected devices to our network

Step -1

Open kali linux

Step -2

Open terminal and

Update sudo apt packages

Step -3

Sudo su

Step -4

Enter password

Step -5

Enter cmnd

Apt update

It updates packages

Step -6

Enter cmnd

Apt upgrade

packages are upgraded

step -7

Enter command

Nmap -Pn 192.168.0.0/24

To scan connected devices to our network

@kali)-[-]

nmap 192.168.0.0/24

Starting Nmap 7.94 (<https://nmap.org>) at 2023-07-18 14:34 IST

Nmap done: 256 IP addresses (0 hosts up) scanned in 105.08 seconds

nected devices to our network

DAY -7

Owasp to 10 vulnerabilities understanding

Broken Access Control

Broken Access Control is a type of cyber attack that exploits vulnerabilities in a web application's access control mechanisms. It can allow attackers to gain unauthorized access to sensitive data or functionality. Broken Access Control can be caused by a lack of input validation, poor session management, or insufficient authorization checks. To prevent Broken Access Control attacks, developers should implement proper access controls, enforce strong authentication and authorization policies, and regularly test their applications for vulnerabilities. Attackers can use Broken Access Control to steal sensitive data, modify or delete data, or take control of an application. Broken Access Control can be prevented by using strong passwords, implementing multi-factor authentication, and regularly updating software and security systems.

Attackers can exploit broken access control to steal sensitive data, modify or delete data, or take control of an application. Broken access control can be prevented by implementing proper access controls, using secure network protocols, and following best practices for secure coding. Developers should ensure that only authorized users

have access to sensitive data and functionality. Other measures include implementing role-based access control, using encryption, and using secure session management techniques. Developers should also ensure that access controls are properly tested and monitored to detect any vulnerabilities.

Cryptographic failures

Cryptographic failure is a type of security vulnerability that occurs when encryption and decryption mechanisms are not implemented correctly. Cryptographic failure can be caused by weak encryption algorithms, improper key management, or flawed implementation of encryption protocols. Cryptographic failure can lead to data breaches, identity theft, and other types of cyber attacks. To prevent cryptographic failure, developers should use strong encryption algorithms, implement secure key management, and follow best practices for encryption implementation. Attackers can exploit cryptographic failure to decrypt sensitive data, impersonate legitimate users, or execute other types of cyber attacks.

Cryptographic failure can be prevented by using strong encryption algorithms, implementing secure key management, and regularly updating software and security systems.

Injection

Injection is a type of cyber attack that involves the insertion of malicious code into a web application. Injection attacks can be used to steal sensitive data, modify or delete data, or take control of an application. Common types of injection attacks include SQL injection, cross-site scripting (XSS) attacks, and command injection. To prevent injection attacks, developers should use input validation, parameterized queries, and other security measures. Attackers can use injection attacks to steal sensitive data, modify or delete data, or take control of an application. Injection attacks can be prevented by using secure coding practices, regularly testing applications for vulnerabilities, and implementing security protocols.

insecure Design

Insecure design is a type of security vulnerability that occurs when a web application is designed with security flaws. Insecure design can be caused by poor software architecture, lack of security controls, or failure to follow best practices for secure design. Insecure design can lead to data breaches, identity theft, and other types of cyber attacks. To prevent insecure design, developers should follow secure design

principles, implement secure coding practices, and regularly test their applications for vulnerabilities. Attackers can exploit insecure design to steal sensitive data, modify or delete data, or take control of an application. Insecure design can be prevented by using secure coding practices, following best practices for secure design, and regularly updating software and security systems.

Security misconfiguration

Security misconfiguration is a type of security vulnerability that occurs when a web application is not configured correctly. Security misconfiguration can be caused by weak passwords, unsecured network protocols, or failure to follow best practices for secure configuration. Security misconfiguration can lead to data breaches, identity theft, and other types of cyber attacks. To prevent security misconfiguration, developers should follow secure configuration principles, implement secure coding practices, and regularly test their applications for vulnerabilities. Attackers can exploit security misconfiguration to steal sensitive data, modify or delete data, or take control of an application. Security misconfiguration can be prevented by using secure passwords, following best practices for secure configuration, and regularly updating software and security systems.

Vulnerable and outdated Components

Vulnerable and outdated components are a type of security vulnerability that occurs when a web application uses outdated or insecure software components. Vulnerable and outdated components can be caused by failure to update software, use of deprecated software, or use of software with known vulnerabilities. Vulnerable and outdated components can lead to data breaches, identity theft, and other types of cyber attacks. To prevent vulnerable and outdated components, developers should use up-to-date software components, implement secure coding practices, and regularly test their applications for vulnerabilities. Attackers can exploit vulnerable and outdated components to steal sensitive data, modify or delete data, or take control of an application. Vulnerable and outdated components can be prevented by using up-to-date software components, following best practices for secure coding, and regularly updating software and security systems.

identification and authentication failures

Identification and authentication failures are a type of security vulnerability that occurs when a web application fails to properly

identify and authenticate users. Identification and authentication failures can be caused by weak passwords, lack of multi-factor authentication, or failure to follow best practices for secure identification and authentication. Identification and authentication failures can lead to data breaches, identity theft, and other types of cyber attacks. To prevent identification and authentication failures, developers should follow secure identification and authentication principles, implement secure coding practices, and regularly test their applications for vulnerabilities. Attackers can exploit identification and authentication failures to steal sensitive data, modify or delete data, or take control of an application. Identification and authentication failures can be prevented by using strong passwords, implementing multi-factor authentication, and following best practices for secure identification and authentication.

software and data integrity failures

Software and data integrity failures are a type of security vulnerability that occurs when a web application fails to maintain the integrity of its software and data. Software and data integrity failures can be caused by failure to follow best practices for secure software development, use of unsecured network protocols, or failure to implement secure coding practices. Software and data integrity failures can lead to data breaches, identity theft, and other types of

cyber attacks. To prevent software and data integrity failures, developers should follow secure software development principles, implement secure coding practices, and regularly test their applications for vulnerabilities. Attackers can exploit software and data integrity failures to steal sensitive data, modify or delete data, or take control of an application. Software and data integrity failures can be prevented by using secure software development practices, following best practices for secure coding, and regularly updating software and security systems.

Security logging and monitoring failures

Security logging and monitoring failures are a type of security vulnerability that occurs when a web application fails to properly log and monitor security events. Security logging and monitoring failures can be caused by failure to implement secure logging and monitoring practices, use of unsecured network protocols, or failure to follow best practices for secure coding. Security logging and monitoring failures can lead to data breaches, identity theft, and other types of cyber attacks. To prevent security logging and monitoring failures, developers should follow secure logging and monitoring principles, implement secure coding practices, and regularly test their applications for vulnerabilities. Attackers can exploit security logging and monitoring failures to steal sensitive data, modify or delete data, or take control of an application. Security logging and monitoring

failures can be prevented by using secure logging and monitoring practices, following best practices for secure coding, and regularly updating software and security systems.

server - side request forgery

Server-side request forgery (SSRF) is a type of security vulnerability that occurs when an attacker is able to send a request from a vulnerable web application to an external server. SSRF can be caused by failure to validate user input, use of unsecured network protocols, or failure to follow best practices for secure coding. SSRF can lead to data breaches, identity theft, and other types of cyber attacks. To prevent SSRF, developers should follow secure coding practices, implement secure network protocols, and regularly test their applications for vulnerabilities. Attackers can exploit SSRF to steal sensitive data, modify or delete data, or take control of an application. SSRF can be prevented by validating user input, using secure network protocols, and following best practices for secure coding.