

Filter by city

All

Filter by room type

All

Filter by month-year

May, 2022

June, 2022

July, 2022

Filter by week

W 19

W 20

W 21

W 22

W 23

W 24

W 25

W 26

W 27

W 28

W 29

W 30

W 31

Revenue

1.69bn

↑ 0.2%

RevPar

7,337

↑ 0.2%

DSRN

2528

↑ 0.2%

Occupancy %

57.8%

↑ 0.0%

ADR

12.70K

↑ 0.2%

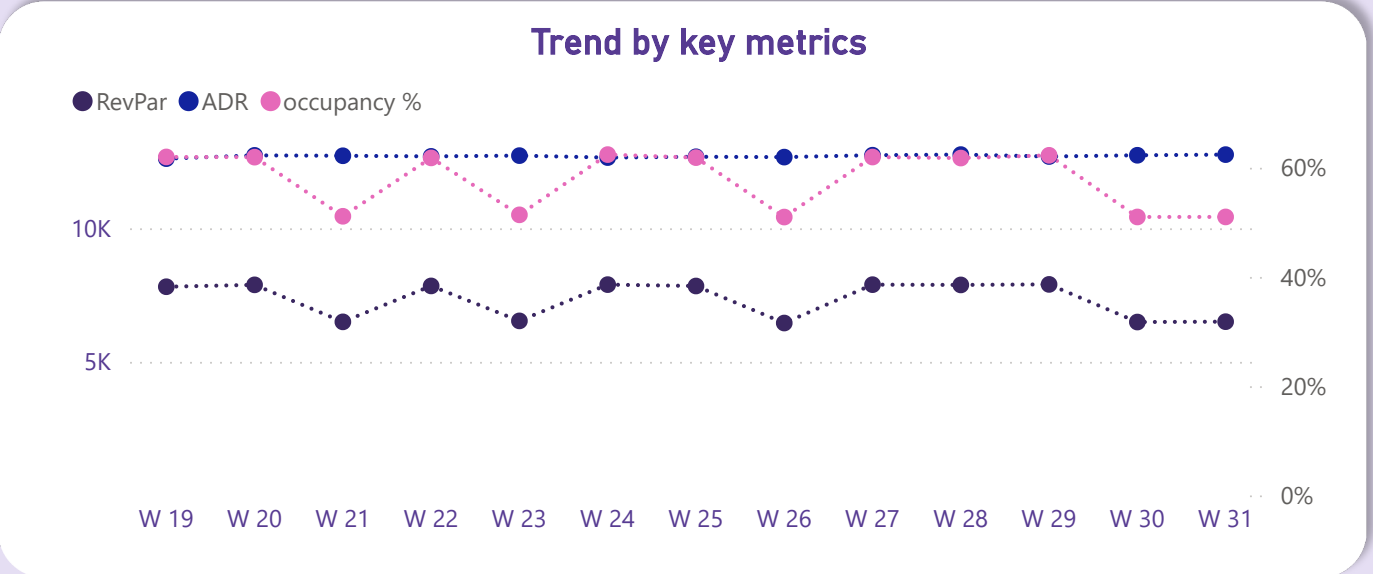
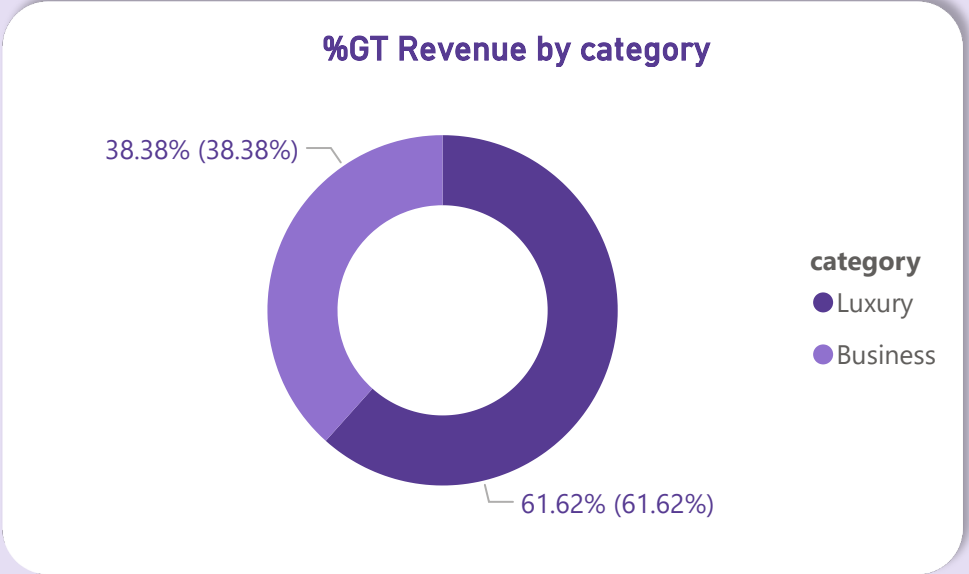
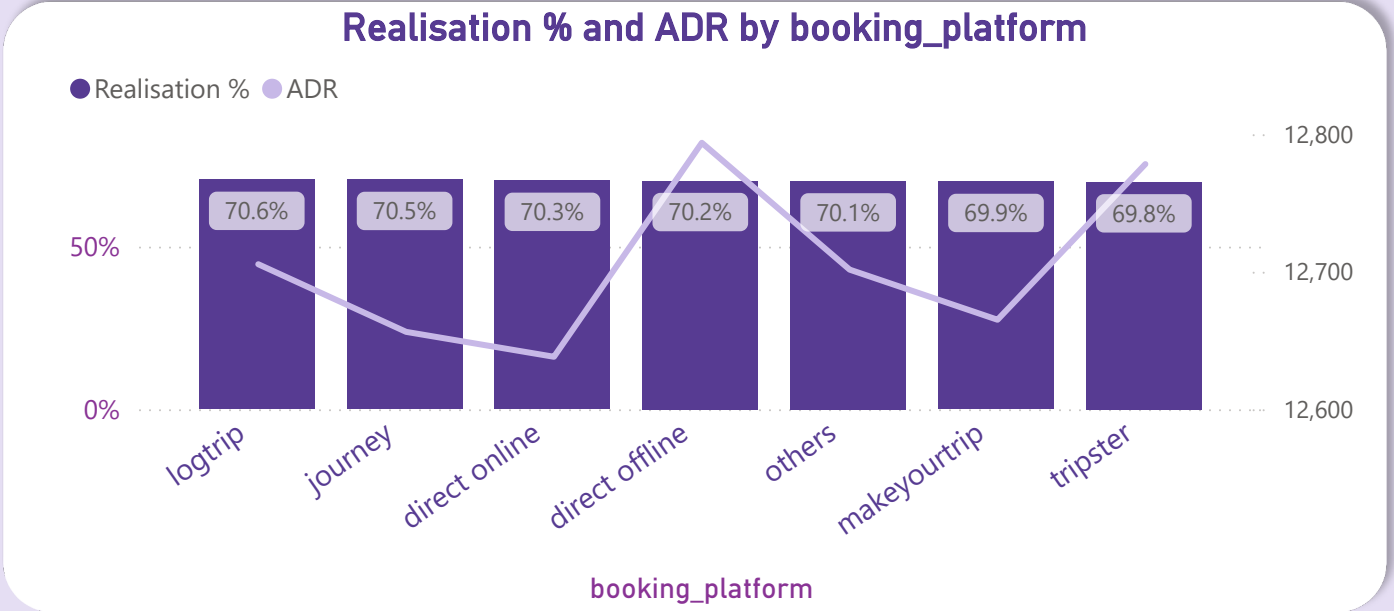
Realisation

70.1%

↓ -0.0%

% values in bottom are week on week change

wdays	RevPar	occupancy %	ADR	Realisation %
Weekday	7,083	55.8%	12,682.41	69.9%
Weekend	7,972	62.6%	12,725.49	70.6%
Total	7,337	57.8%	12,695.75	70.1%



property_id	property_name	city	Revenue	RevPar	occupancy %	ADR	DSRN	DBRN	DURN	Realisation %	Cancellation %	Average Rating
17564	Atliq Seasons	Mumbai	65.294229M	7,397	44.6%	16,597	97	43	31	70.6%	24.81%	4.5
16563	Atliq Palace	Delhi	88.037068M	8,269	66.3%	12,480	117	78	54	70.0%	25.19%	4.5
17563	Atliq Palace	Mumbai	100.245277M	10,592	66.1%	16,016	104	69	49	70.7%	24.38%	4.5
18563	Atliq Palace	Hyderabad	44.26106M	5,014	52.9%	9,480	97	51	36	69.6%	26.00%	4.5
19563	Atliq Palace	Bangalore	67.748625M	6,768	53.4%	12,670	110	59	41	69.5%	25.36%	4.5
16558	Atliq Grands	Delhi	35.61054M	7,525	65.8%	11,436	52	34	24	70.0%	25.08%	4.5
17558	Atliq Grands	Mumbai	73.822772M	7,953	53.6%	14,839	102	55	38	69.9%	25.67%	4.5
18558	Atliq Grands	Hyderabad	45.66089M	5,514	53.4%	10,331	91	49	34	69.7%	25.07%	4.5
19558	Atliq Grands	Bangalore	53.8125M	5,527	44.3%	12,468	107	47	33	70.1%	24.49%	4.5
16559	Atliq Exotica	Mumbai	117.040988M	10,629	65.9%	16,141	121	80	56	70.4%	24.63%	4.5
17559	Atliq Exotica	Mumbai	92.890448M	10,107	66.1%	15,293	101	67	47	70.8%	24.04%	4.5
18559	Atliq Exotica	Hyderabad	47.30641M	4,061	44.6%	9,111	128	57	40	70.6%	24.33%	4.5
19559	Atliq Exotica	Bangalore	59.22915M	6,851	53.7%	12,751	95	51	36	70.8%	24.54%	4.5
16560	Atliq City	Delhi	54.296298M	6,281	53.6%	11,714	95	51	36	71.2%	24.03%	4.5
17560	Atliq City	Mumbai	86.894072M	7,763	53.1%	14,629	123	65	45	69.5%	25.12%	4.5
18560	Atliq City	Hyderabad	60.19206M	6,068	66.1%	9,185	109	72	51	70.9%	24.13%	4.5
19560	Atliq City	Bangalore	80.764995M	8,965	65.5%	13,680	99	65	45	69.0%	26.46%	4.5
16561	Atliq Blu	Delhi	57.20694M	8,612	65.7%	13,115	73	48	33	69.9%	25.56%	4.5
Total			1687.760868M	7,337	57.8%	12,696	2528	1,461	1,025	70.1%	24.84%	