

# COVID-19

## Global Overview

734M

Total Case

7M

Total Deaths

0.90%

Fatality Rate

69.96%

Percentage Vaccinated

5bn

Total Vaccinated

Africa

Asia

Europe

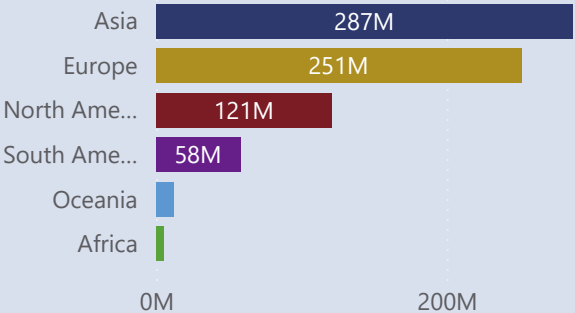
North America

Oceania

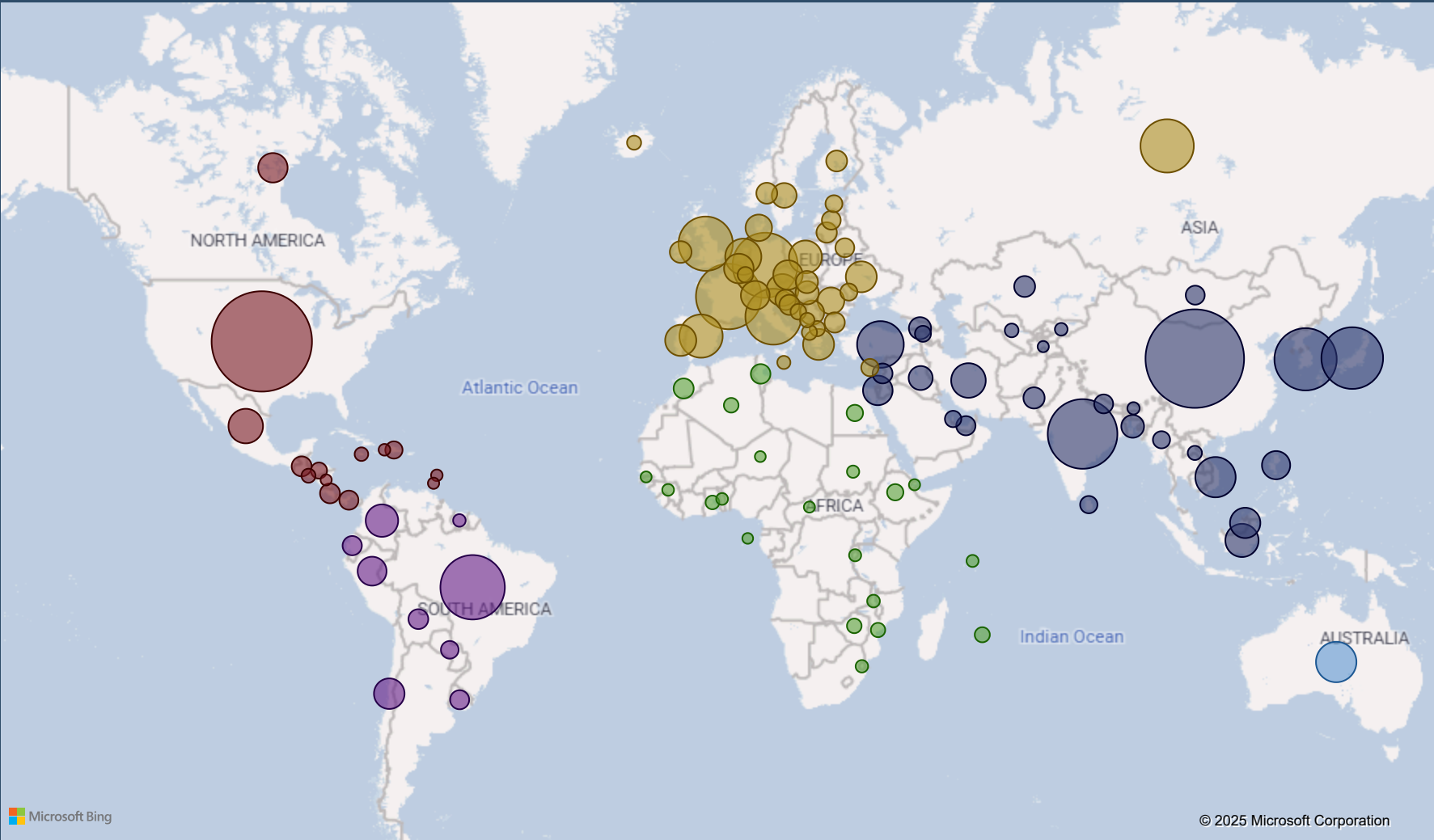
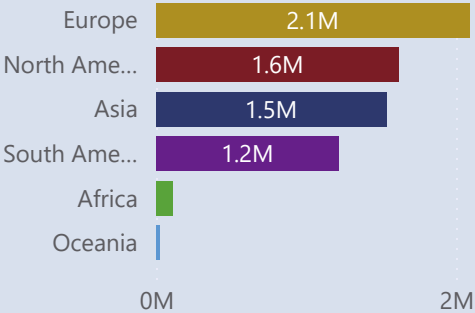
South America

Select a country on the map

### Total Cases by continent



### Total Deaths by continent



# COVID-19

## details

### Canada

Select preferred date range

01/02/2020



31/12/2023



5M

Total Case

55K

Total Deaths

1.15%

Fatality Rate

81.81%

Percentage Vaccinated

2.52

Beds Per Thousand

49.30K

GDP Per Capita

40.25

Median Age

0.25%

Extreme Poverty Rate

0.94

HDI

Number of days based on Fatality risk

Low fatality

Medium Fatality

High Fatality

100%

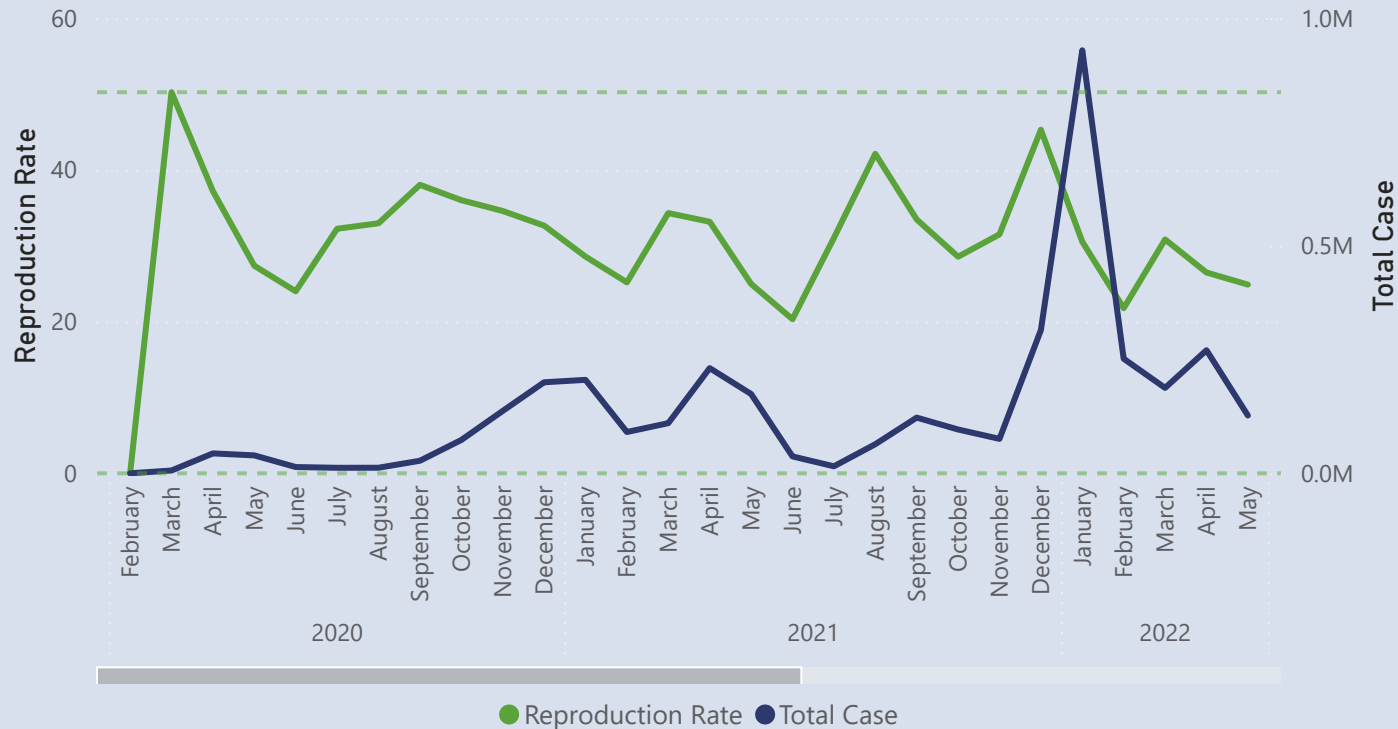
1184

165

81

6.8%

Reproduction Rate vs Total Cases



Year	Month	Total Case	Total Deaths	Fatality Rate	Percentage Vaccinated
2020	February	14	0	0.00%	0.00%
2020	March	6,242	42	0.67%	0.00%
2020	April	43,760	2,811	6.42%	0.00%
2020	May	39,392	4,106	10.42%	0.00%
2020	June	13,832	1,529	11.05%	0.00%
2020	July	12,153	393	3.23%	0.00%
2020	August	12,281	194	1.58%	0.00%
2020	September	27,628	164	0.59%	0.00%
2020	October	73,241	785	1.07%	0.00%
2020	November	137,018	1,891	1.38%	0.00%
2020	December	199,944	3,359	1.68%	0.00%
2021	January	205,289	4,388	2.14%	0.29%
2021	February	90,754	2,076	2.29%	1.38%
2021	March	110,172	962	0.87%	1.84%
2021	April	231,016	1,187	0.51%	2.92%
2021	May	174,256	1,350	0.77%	5.53%
2021	June	37,143	749	2.02%	30.37%
Total		4,774,237	54,772	1.15%	81.81%