

SUPERMARKET SALES OVERVIEW

322.97K

Sum of Total Sales

15.38K

Sum of gross income

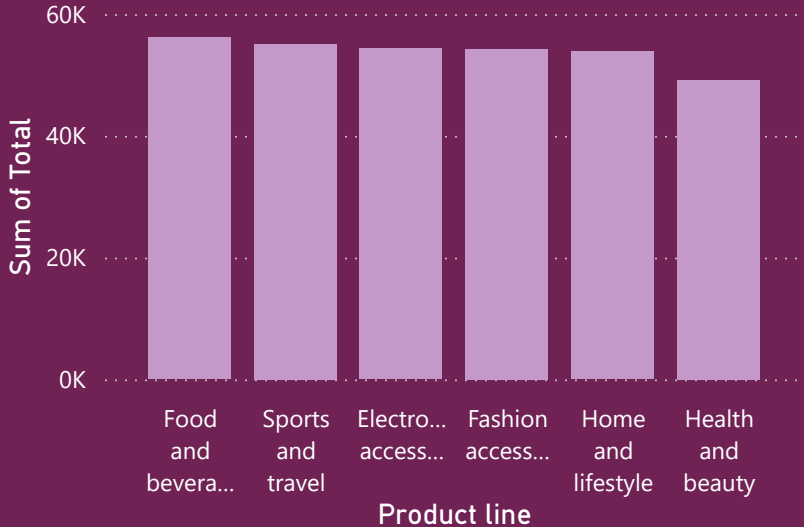
6.97

Average of Customer Rating

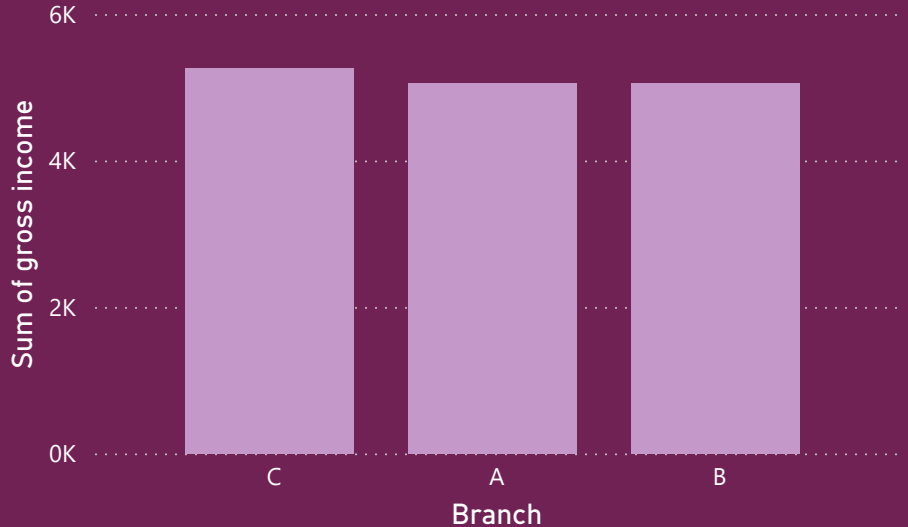
Product line

Electronic accessories	Health and beauty
Fashion accessories	Home and lifestyle
Food and beverages	Sports and travel

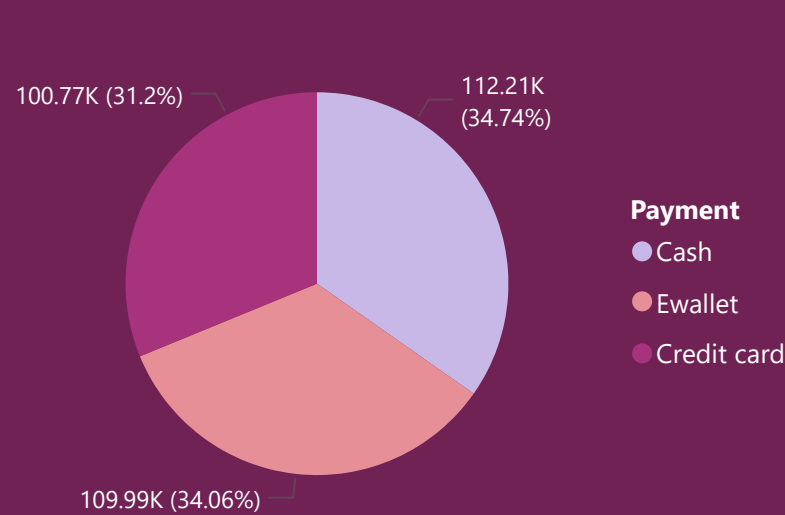
Sum of Total by Product line



Sum of gross income by Branch



Sum of Total by Payment



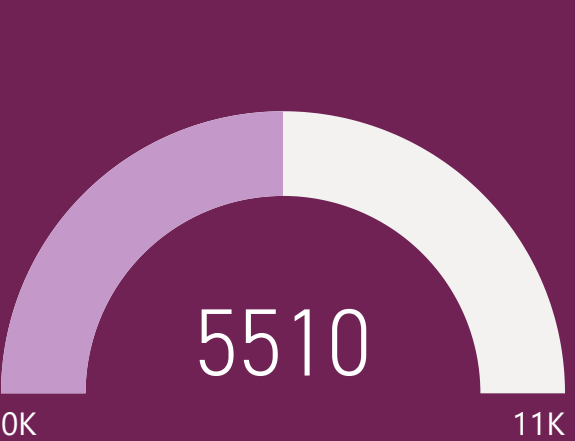
MONTH

Feb 2019

Jan 2019

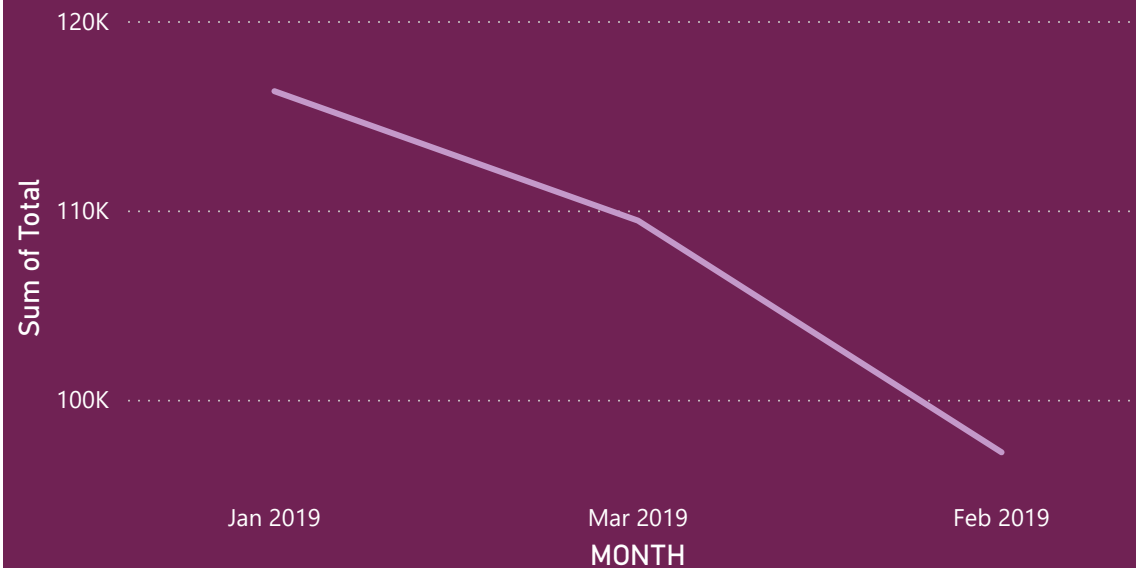
Mar 2019

Sum of Quantity

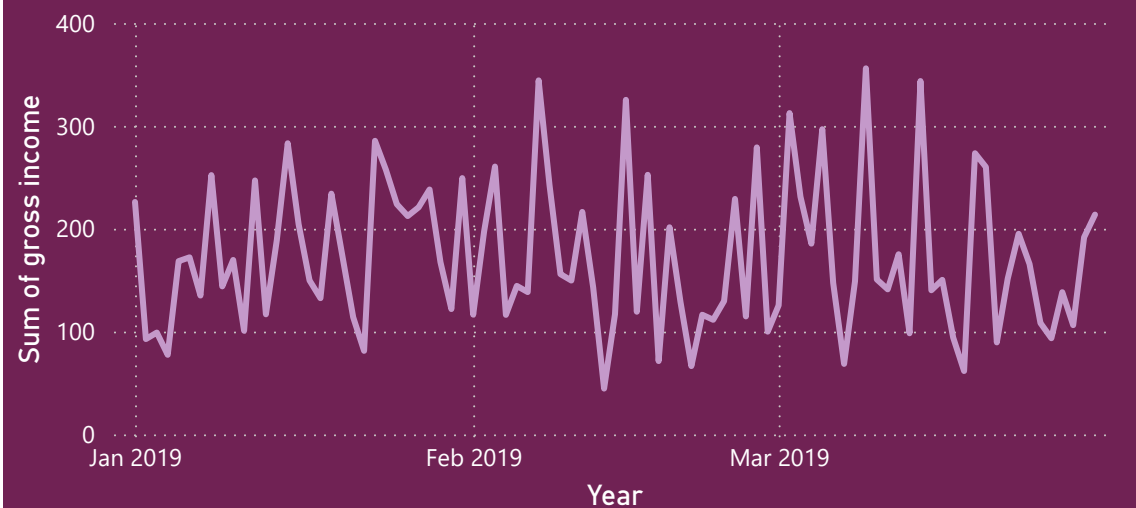


SALES PERFORMANCE OVER TIME

Sum of Total by MONTH



Sum of gross income by Year, Quarter, Month and Day



Product line	Sum of Total	Sum of gross income	Branch
Electronic accessories	18,317.11	872.24	A
Electronic accessories	17,051.44	811.97	B
Electronic accessories	18,968.97	903.28	C
Fashion accessories	16,332.51	777.74	A
Fashion accessories	16,413.32	781.59	B
Fashion accessories	21,560.07	1,026.67	C
Food and beverages	17,163.10	817.29	A
Food and beverages	15,214.89	724.52	B
Food and beverages	23,766.86	1,131.76	C
Health and beauty	12,597.75	599.89	A
Health and beauty	19,980.66	951.46	B
Health and beauty	16,615.33	791.21	C
Home and lifestyle	22,417.20	1,067.49	A
Home and lifestyle	17,549.16	835.67	B
Home and lifestyle	13,895.55	661.69	C
Sports and travel	19,372.70	922.51	A
Sports and travel	19,988.20	951.82	B
Sports and travel	15,761.93	750.57	C
Total	3,22,966.75	15,379.37	

Branch

A

B

C

Product line

Electronic accessories

Fashion accessories

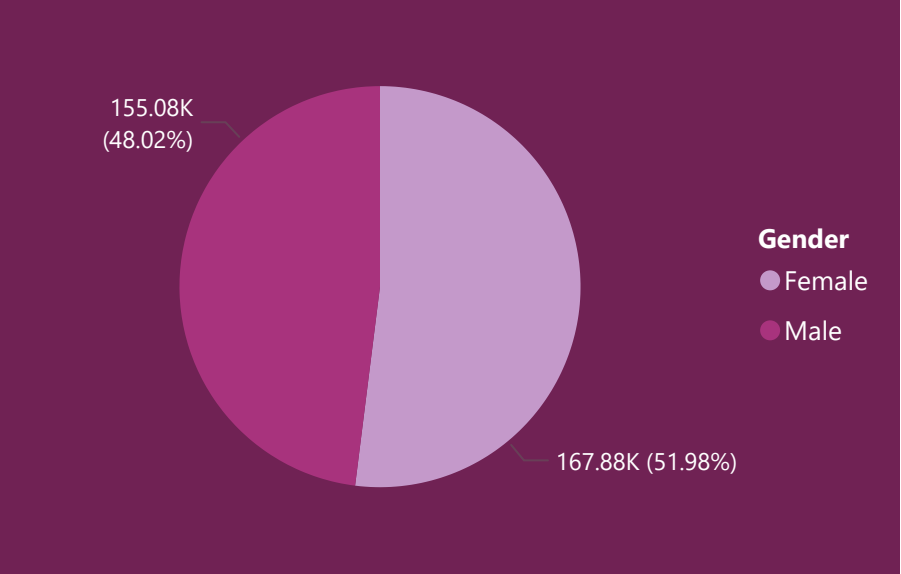
Food and beverages

Health and beauty

Home and lifestyle

CUSTOMER INSIGHTS DASHBOARD

Sum of Total by Gender



Sum of gross income by Customer type



Average of Rating by Product line



Average of Rating

