

5681

Total Items

141.02

Avg MRP

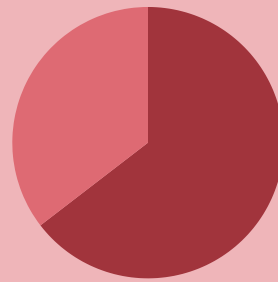
13

Avg Item Weight

Item_Type

- ☐ Baking Goods
- ☐ Breads
- ☐ Breakfast
- ☐ Canned
- ☐ Dairy
- ☐ Frozen Foods
- ☐ Fruits and Vegetables
- ☐ Hard Drinks
- ☐ Health and Hygiene
- ☐ Household
- ☐ Meat
- ☐ Others
- ☐ Seafood
- ☐ Snack Foods
- ☐ Soft Drinks
- ☐ Starchy Foods

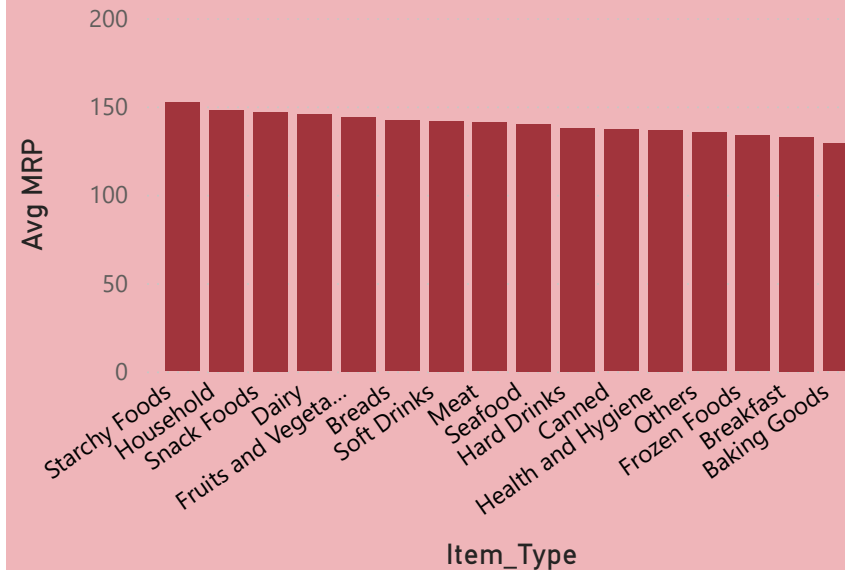
Total Items by Item_Fat_Content



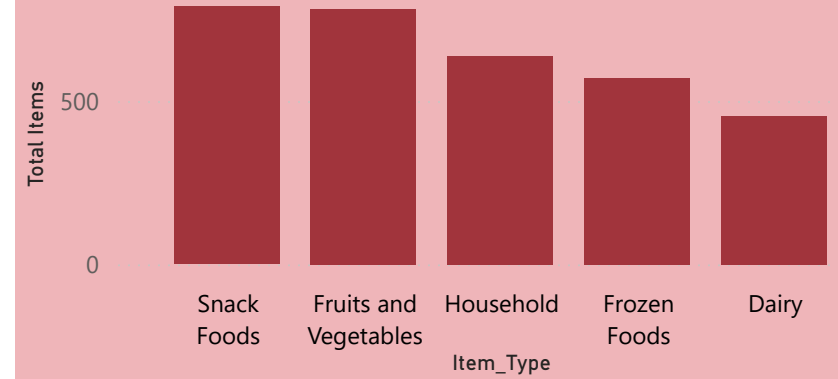
Item_Fat_Content

- Low Fat
- Regular

Avg MRP by Item_Type



Total Items by Item_Type



Sum of Item_Visibility, Sum of Item_MRP and Total Items by Item_Type

