

# Credit Card Transaction Report

Total Revenue

56.5M

Total Interest

7.98M

Transaction  
Amount

45.5M

Transaction  
Count

667K

Q4

Q3

Q2

Q1

Gold

Silver

Blue

Platinum

Week\_Start\_Date

All

F

M

Low

Med

High

Card_Category	Revenue	Total_Trans_Amt	Interest_Earned
---------------	---------	-----------------	-----------------

Blue	47,188,611.62	37,840,749.00	6,614,172.62
------	---------------	---------------	--------------

Silver	5,659,108.98	4,647,596.00	821,922.98
--------	--------------	--------------	------------

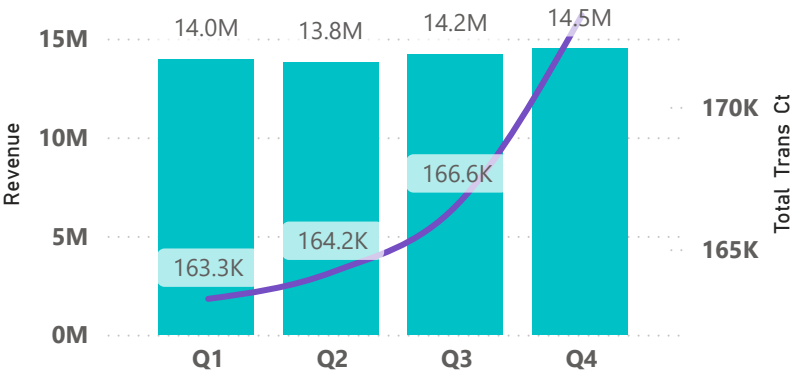
Gold	2,533,682.16	2,091,362.00	384,755.16
------	--------------	--------------	------------

Platinum	1,135,608.05	953,314.00	161,629.05
----------	--------------	------------	------------

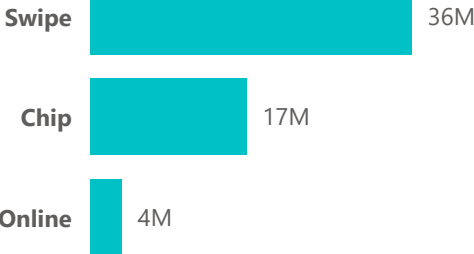
Total	56,517,010.81	45,533,021.00	7,982,479.81
-------	---------------	---------------	--------------

## Qtr Revenue and Transaction Count

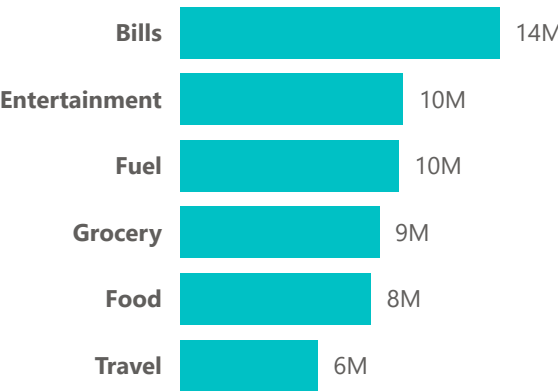
Revenue Total\_Trans\_Ct



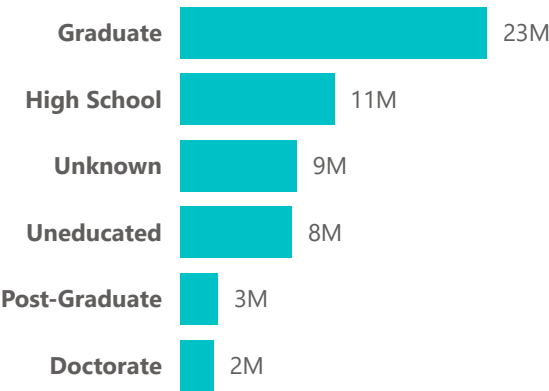
## Revenue by Use Chip



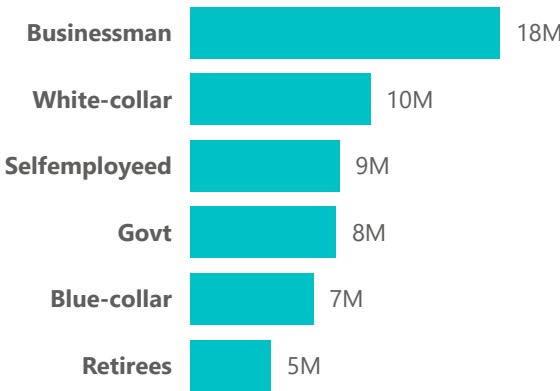
## Revenue by Expenditure Type



## Revenue by Education



## Revenue by Customer Job



## Revenue by Use Card

