

SALES & PROFIT REPORT



Index

Sales

Profit

Profit Margin

Cumulative Sales

Cumulative Profit

Sales Report

2018

2019

2020

2021

2022

ACCESSO...

MOBILE

TABLET



Types of Products

17

Total Quantity Sold

6795

Total Sales

123.64M

Average Sales

19.26K

Total Profit

6.17M

Average Profit

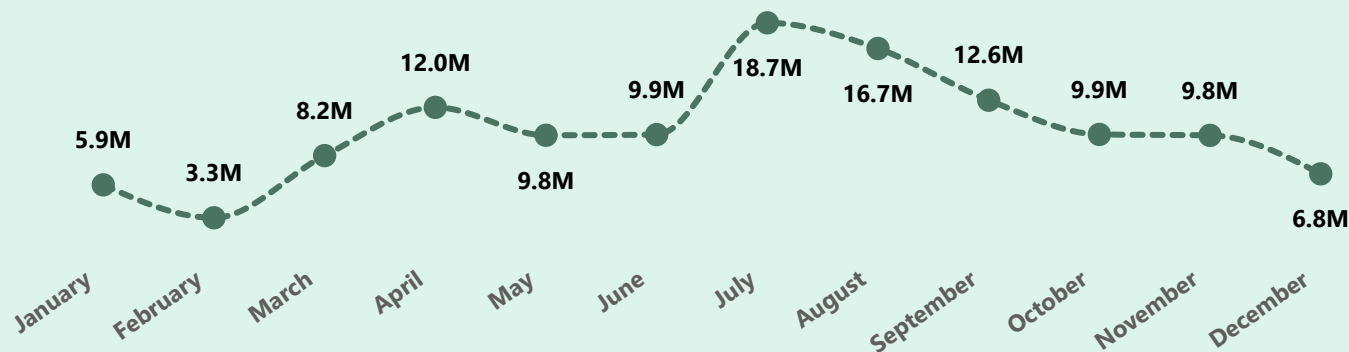
960.79

Month

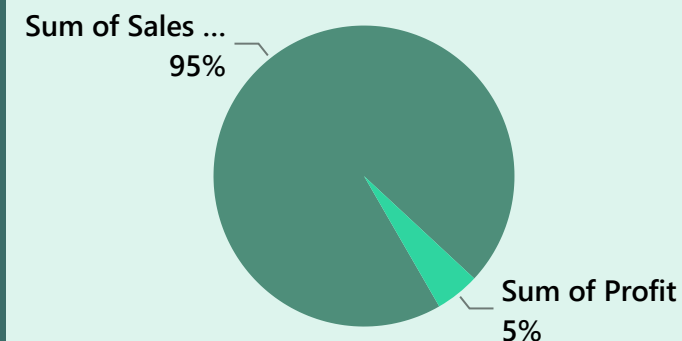
All



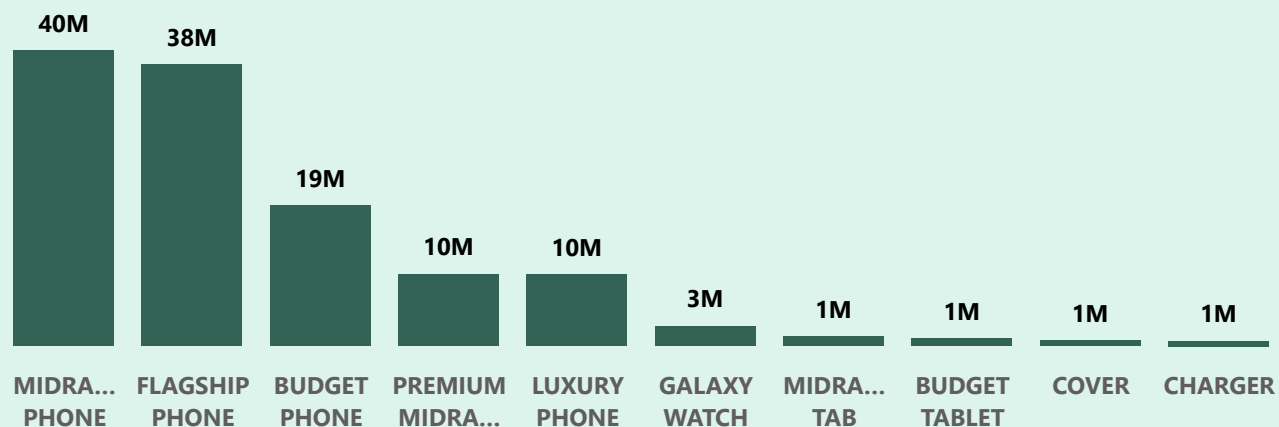
Total Sales By Month



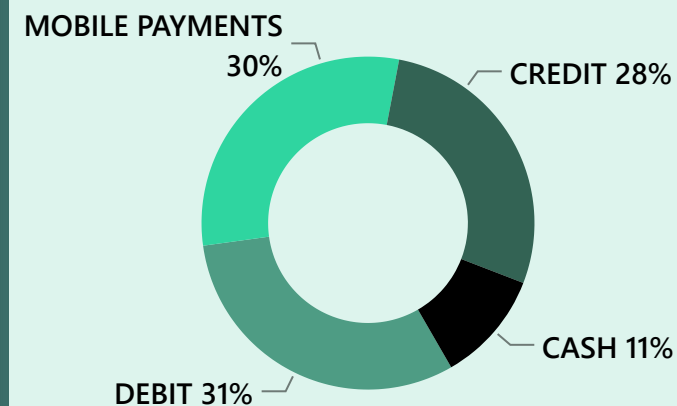
Sales VS Profit



Top Product With Highest Sale



Payment Type



Product Sub-Type

- ☐ Select all
- ☐ BATTERY
- ☐ BUDGET PHONE
- ☐ BUDGET TABLET
- ☐ CHARGER
- ☐ COVER
- ☐ DATA CABLE
- ☐ FLAGSHIP PHONE
- ☐ FLAGSHIP TAB
- ☐ GALAXY WATCH
- ☐ LUXURY PHONE
- ☐ MIDRANGE PHONE
- ☐ MIDRANGE TAB
- ☐ POWER BANK

Profit Report

2018

2019

2020

2021

2022

ACCESSO...

MOBILE

TABLET



Types of Products

17

Total Quantity Sold

6795

Total Sales

123.64M

Average Sales

19.26K

Total Profit

6.17M

Average Profit

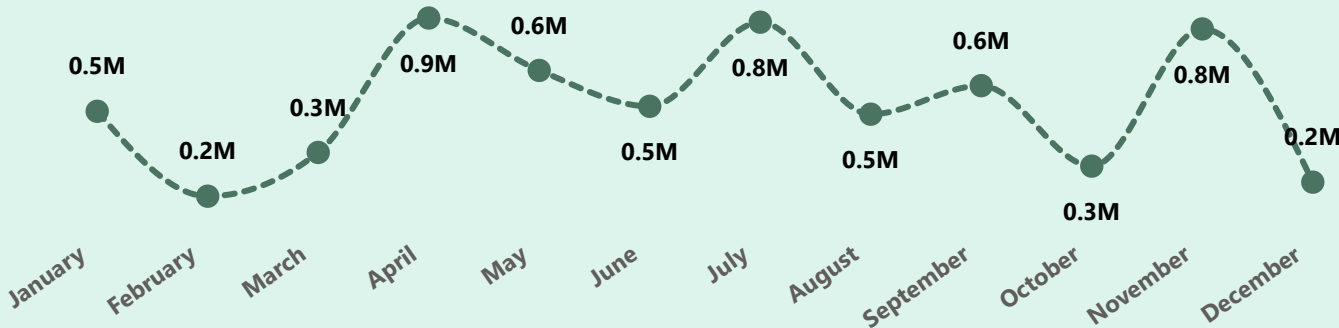
960.79

Month

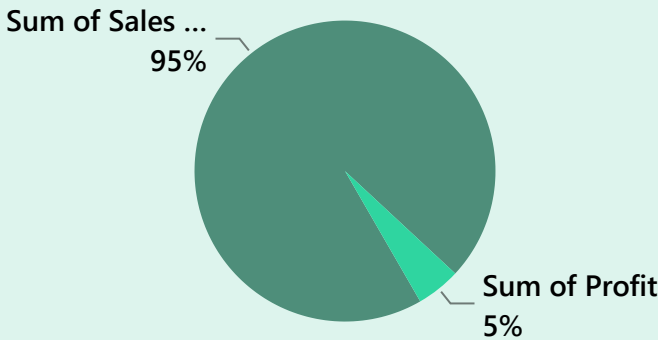
All



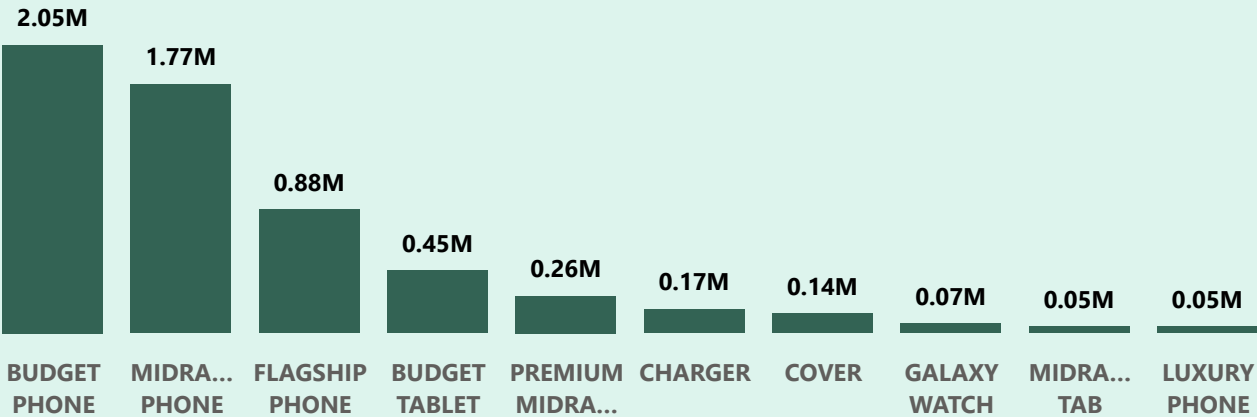
Total Profit By Month



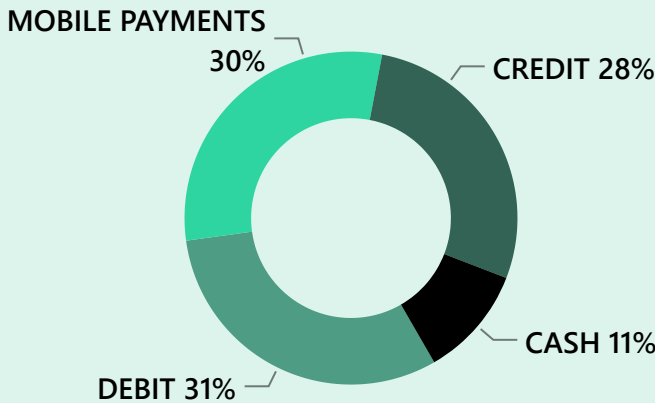
Sales VS Profit



Top Product With Highest Profit



Payment Type



Product Sub-Type

- ☐ Select all
- ☐ BATTERY
- ☐ BUDGET PHONE
- ☐ BUDGET TABLET
- ☐ CHARGER
- ☐ COVER
- ☐ DATA CABLE
- ☐ FLAGSHIP PHONE
- ☐ FLAGSHIP TAB
- ☐ GALAXY WATCH
- ☐ LUXURY PHONE
- ☐ MIDRANGE PHONE
- ☐ MIDRANGE TAB
- ☐ POWER BANK

Profit Margin

2018

2019

2020

2021

2022

ACCESSORIES

MOBILE

TABLET



Types of Products

17

Total Quantity Sold

6795

Total Sales

123.64M

Average Sales

19.26K

Total Profit

6.17M

Average Profit

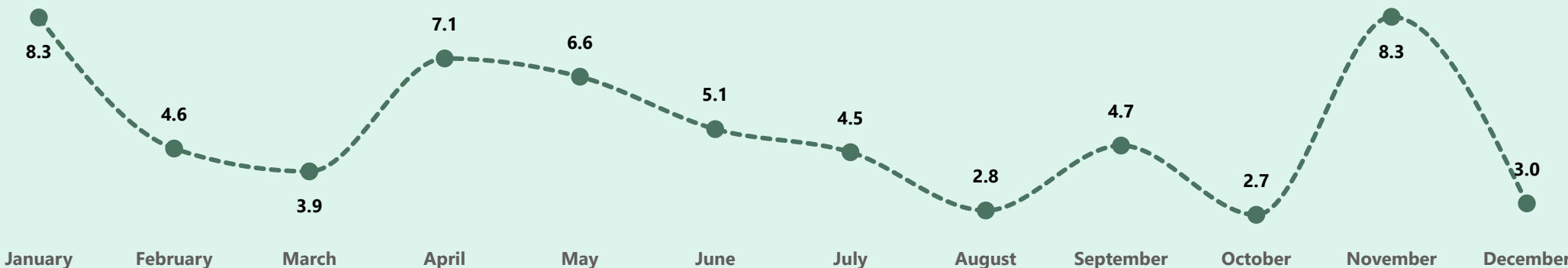
960.79

Month

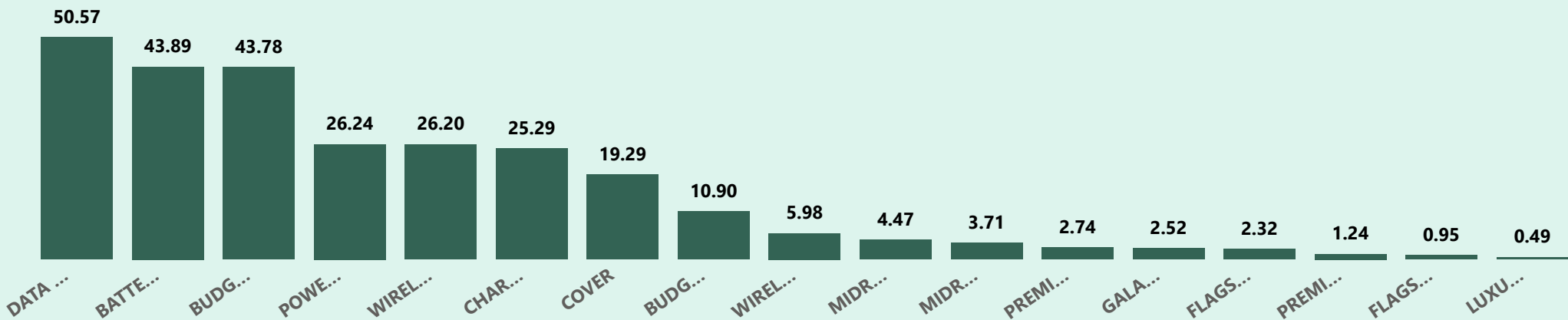
All



Profit Margin by Month



Profit Margin by Product Sub-Type



Product Sub-Type

- ☐ Select all
- ☐ BATTERY
- ☐ BUDGET PHONE
- ☐ BUDGET TABLET
- ☐ CHARGER
- ☐ COVER
- ☐ DATA CABLE
- ☐ FLAGSHIP PHONE
- ☐ FLAGSHIP TAB
- ☐ GALAXY WATCH
- ☐ LUXURY PHONE
- ☐ MIDRANGE PHONE
- ☐ MIDRANGE TAB
- ☐ POWER BANK

Cumulative Sales

2018

2019

2020

2021

2022

ACCESSORIES

MOBILE

TABLET



Types of Products
17

Total Quantity Sold
6795

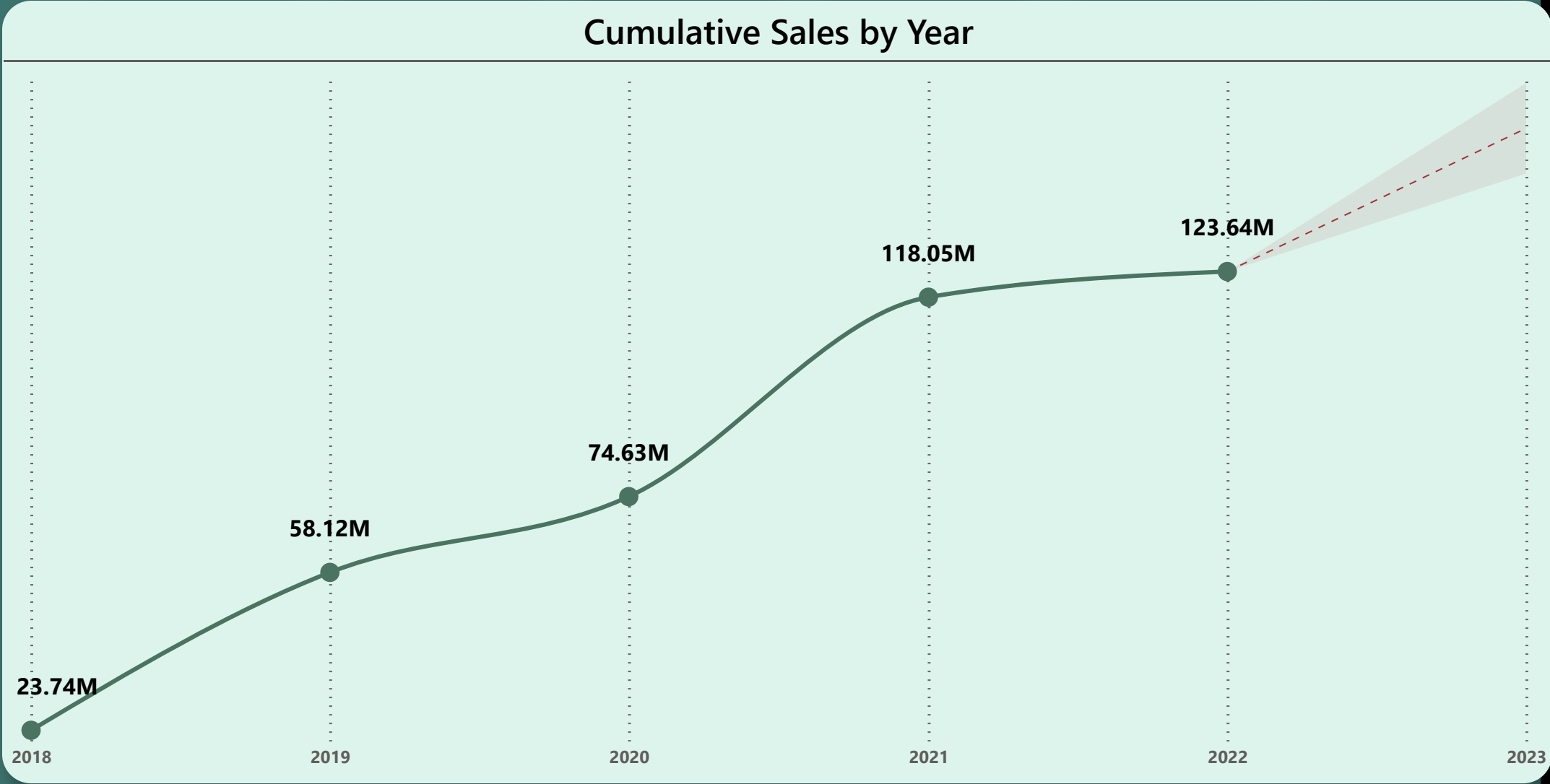
Total Sales
123.64M

Average Sales
19.26K

Total Profit
6.17M

Average Profit
960.79

Month
All



- ### Product Sub-Type
- ☐ Select all
 - ☐ BATTERY
 - ☐ BUDGET PHONE
 - ☐ BUDGET TABLET
 - ☐ CHARGER
 - ☐ COVER
 - ☐ DATA CABLE
 - ☐ FLAGSHIP PHONE
 - ☐ FLAGSHIP TAB
 - ☐ GALAXY WATCH
 - ☐ LUXURY PHONE
 - ☐ MIDRANGE PHONE
 - ☐ MIDRANGE TAB
 - ☐ POWER BANK

Cumulative Profit

2018

2019

2020

2021

2022

ACCESSO...

MOBILE

TABLET



Types of Products
17

Total Quantity Sold
6795

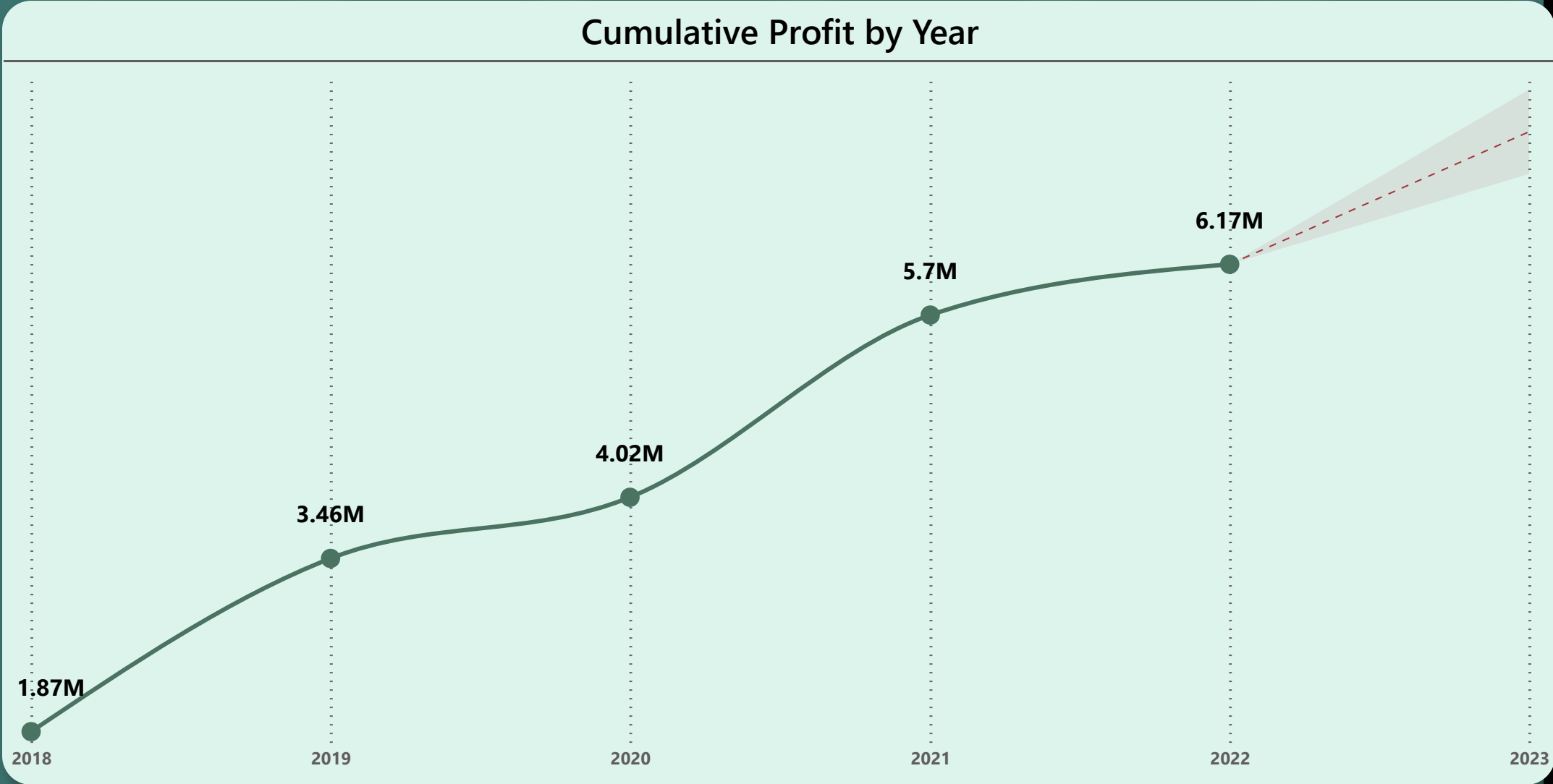
Total Sales
123.64M

Average Sales
19.26K

Total Profit
6.17M

Average Profit
960.79

Month
All



- ### Product Sub-Type
- ☐ Select all
 - ☐ BATTERY
 - ☐ BUDGET PHONE
 - ☐ BUDGET TABLET
 - ☐ CHARGER
 - ☐ COVER
 - ☐ DATA CABLE
 - ☐ FLAGSHIP PHONE
 - ☐ FLAGSHIP TAB
 - ☐ GALAXY WATCH
 - ☐ LUXURY PHONE
 - ☐ MIDRANGE PHONE
 - ☐ MIDRANGE TAB
 - ☐ POWER BANK