

Sales and Marketing Analysis

PAYMENT MODE

- ☐ Cash
- ☐ Online

YEAR

- ☐ 2021
- ☐ 2022

MONTH


- Month
- ☐ January
 - ☐ February
 - ☐ March
 - ☐ April
 - ☐ May
 - ☐ June
 - ☐ July
 - ☐ August
 - ☐ September
 - ☐ October
 - ☐ November

PRODUCTS

- ☐ Almond Shortbread Biscuits
- ☐ Chocolate Chip Biscuits
- ☐ Cinnamon Sugar Biscuits
- ☐ Classic Butter Biscuits
- ☐ Coconut Biscuits
- ☐ Double Chocolate Biscuits
- ☐ Honey Biscuits
- ☐ Lemon Biscuits
- ☐ Mint Chocolate Biscuits
- ☐ Oatmeal Raisin Biscuits
- ☐ Peanut Butter Biscuits
- ☐ Raspberry Biscuits

STOCK BOUGHT

7,20K



UNITS SOLD

4,28K



STOCK REMAINING

2,92K



Inventory Value

48K

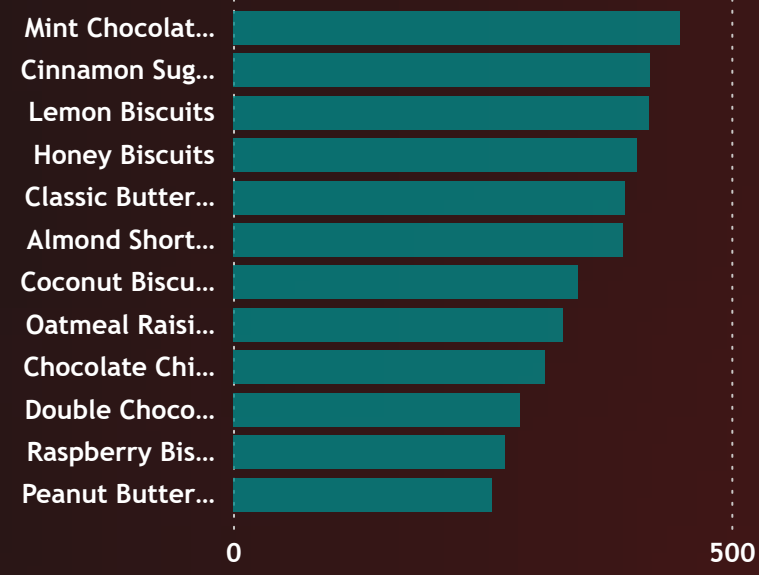


SALES REVENUE

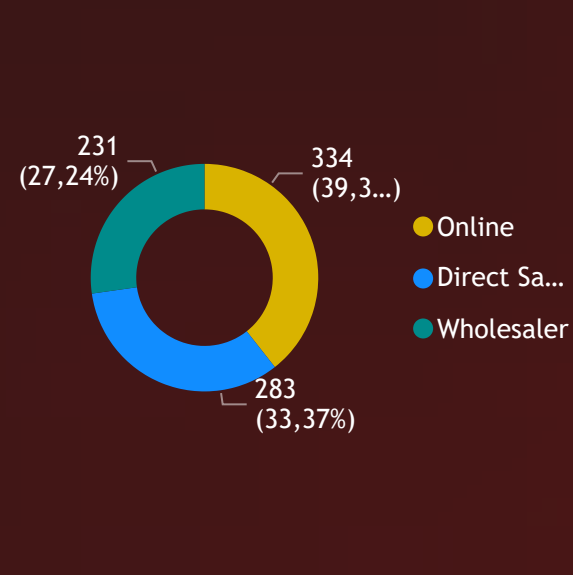
37K



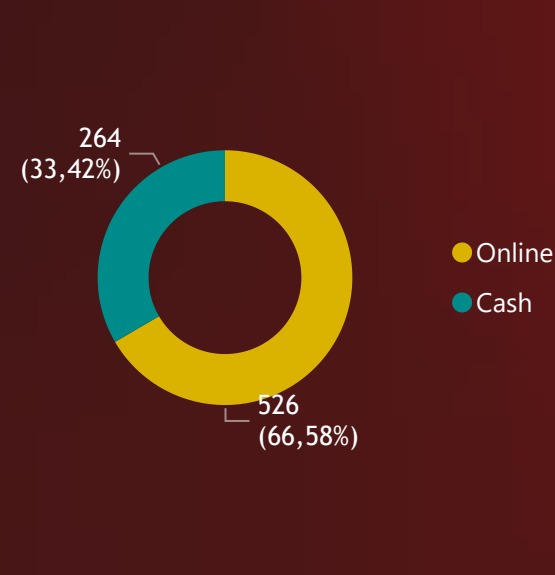
Units Sold by Product



Type of Sales



Payment Modes



Stock Turnover Rate

59,44%

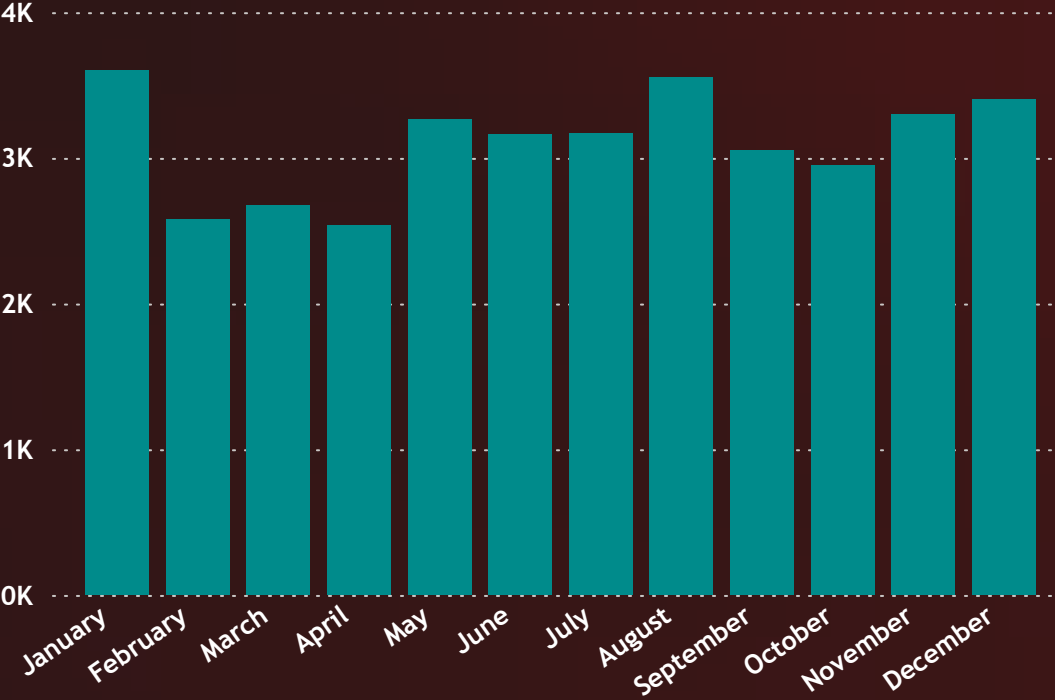


Stock Availability

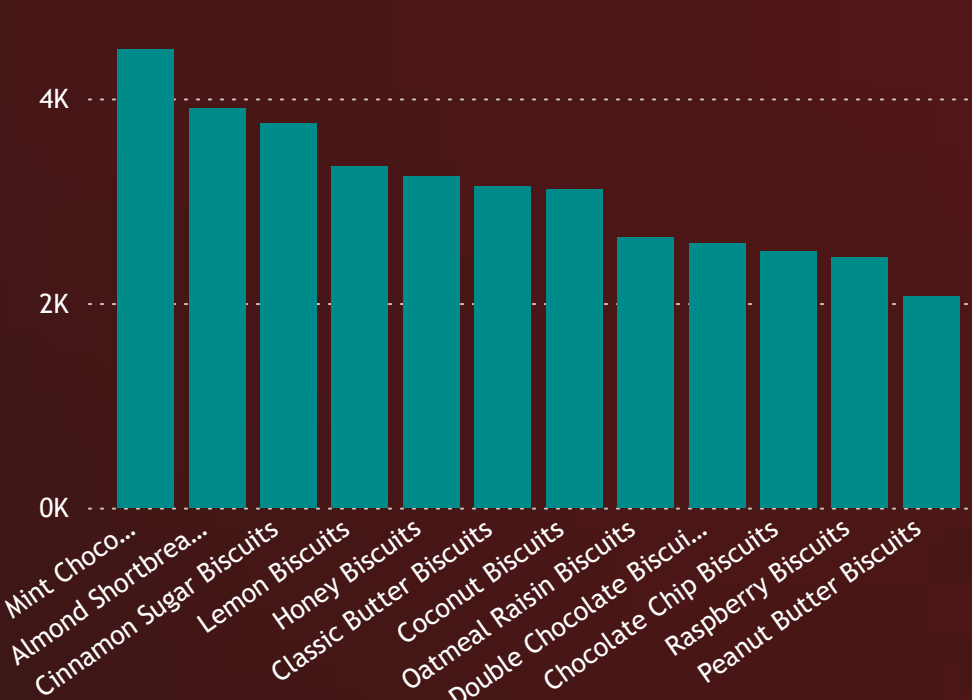
40,56%



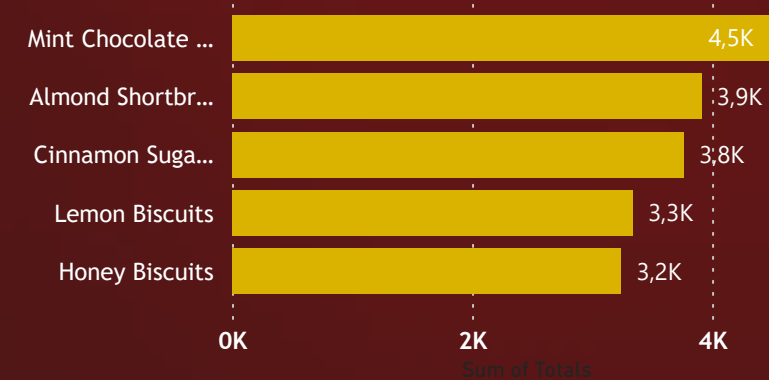
Monthly



Revenue by Product



Top Revenue Generators



Top Sellers

