

# Super Store Sales Dashboard

Central

East

South

West

## Sum of Sales by Segment



Segme...

Cons...

Corp...

Hom...

## Sales

1.6M

## Quantity

22K

## Profit

175K

## Delivery Time

4

## Sales of Sub-Category

Phones



Chairs



Binders

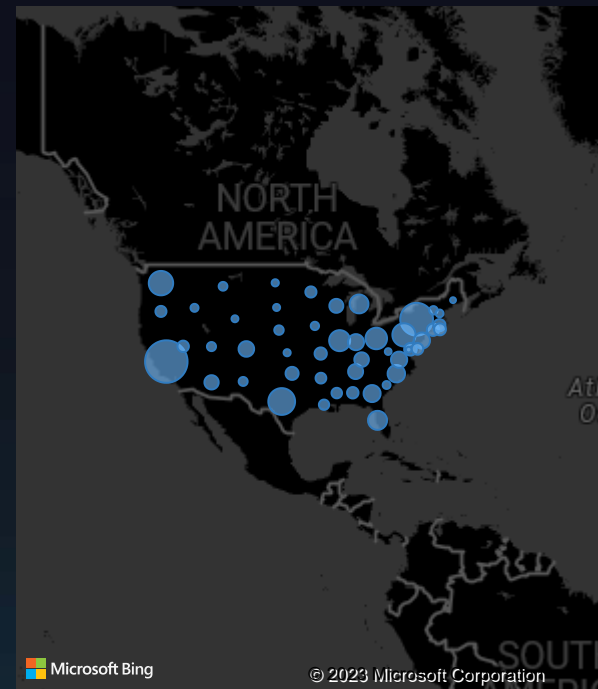


0.0M

0.1M

0.2M

## Sum of Sales and Sum of Profit by State



## Sum of Sales by Payment Mode



Payment...

COD

Online

Cards

## Sum of Sales by Segment



Segme...

Cons...

Corp...

Hom...

## Monthly Sales by Year

Year ● 2019 ● 2020

0.2M

0.0M

January

February

March

April

May

June

July

August

September

October

November

December

## Monthly profit by Year

Year ● 2019 ● 2020

30K

20K

10K

0K

January

February

March

April

May

June

July

August

September


October

November


December

## Sales of Category

Office Supplies



Technology



Furniture




0.0M

0.5M

## Ship Mode


Standard ...



Second Cl...



First Class



Same Day



0.0M

0.2M

0.4M

# SuperStore Sales Forecast - 15 Days Forecast

