



# HOSPITAL EMERGENCY ROOM DASHBOARD

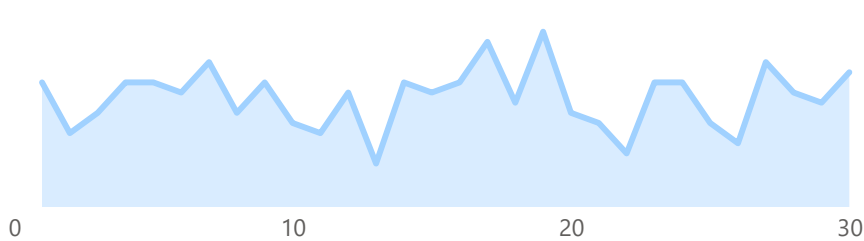
MONTHLY VIEW Nov 2023

Year  
2023

Month  
Nov

Number of Patients

464



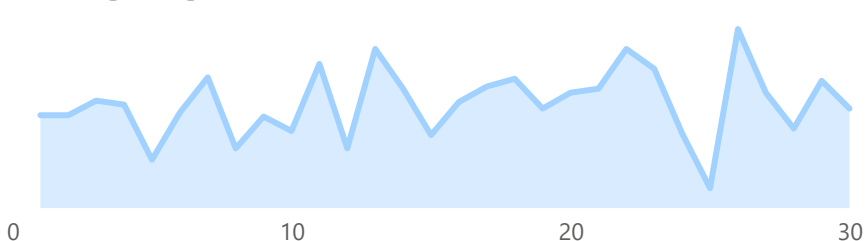
Avg Wait Time

35.2 M...



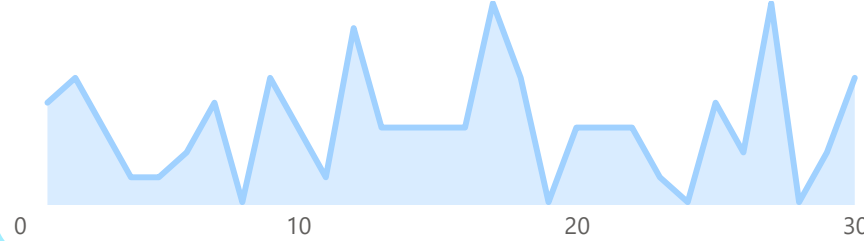
Patient Satisfaction Score

5.09



No. of Patients Referred

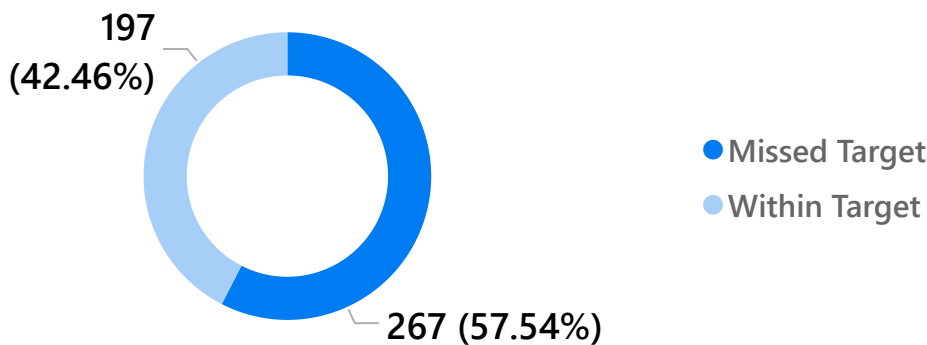
212



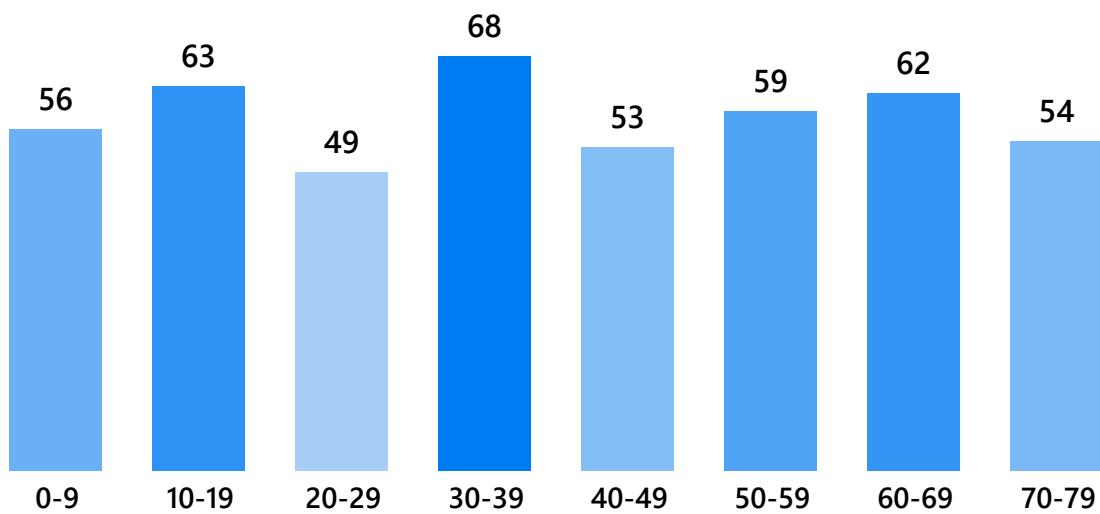
Patient Admission Status

Admit Status	No. of Patients	% of Total
Admitted	231	49.78%
Not Admitted	233	50.22%

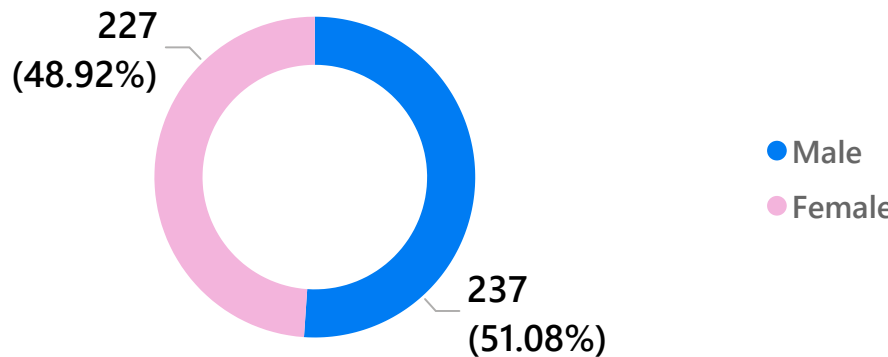
% Patients Seen Within 30 Minutes



Number of Patients by Age Groups



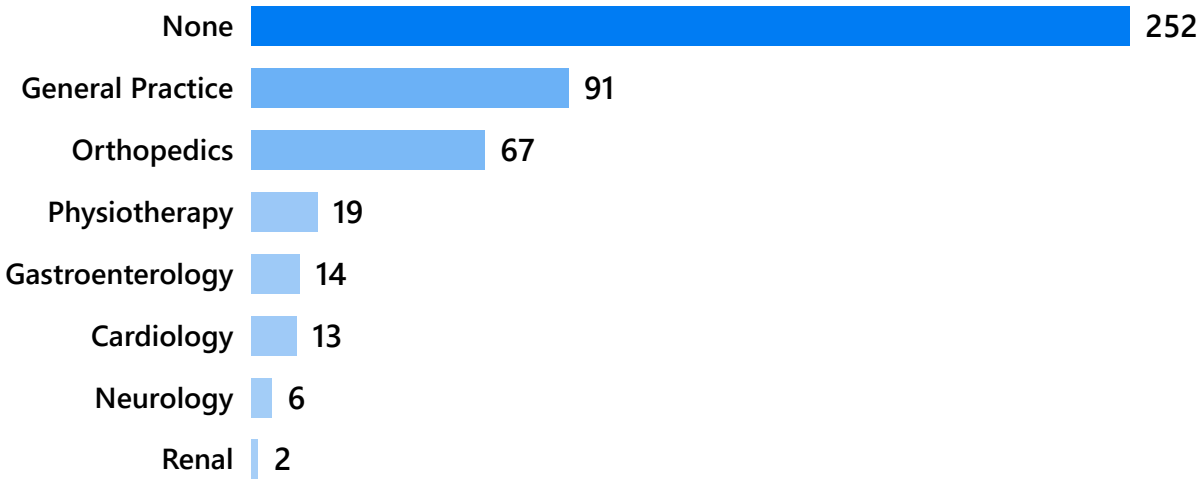
% Patients By Gender Seen Within 30 Minutes



No. of Patients by Day and Hour

	Mon	Tue	Wed	Thu	Fri	Sat	Sun
00-02	8	13	9	11	8	6	10
03-04	8	11	7	4	2	9	3
05-06	6	5	7	4	6	3	4
07-08	3	5	9	6	11	6	7
09-10	3	1	4	6	3	3	4
11-12	5	7	5	8	7	7	7
13-14	3	6	5	8	3	7	10
15-16	5	2	6	6	8	2	5
17-18	4	6	4	11	4	4	5
19-20	6	3	7	8	3	3	6
21-22	6	3	6	7	6	7	2
23-24	1	3	3	2	4		3

Number of Patients by Department Referral



Number of Patients by Patient Race

