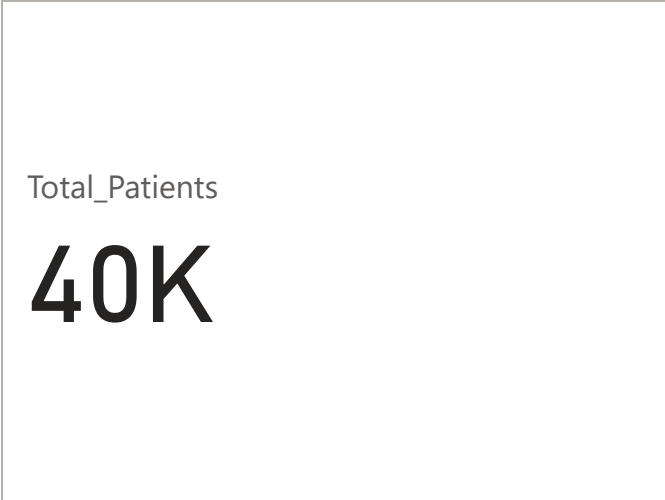
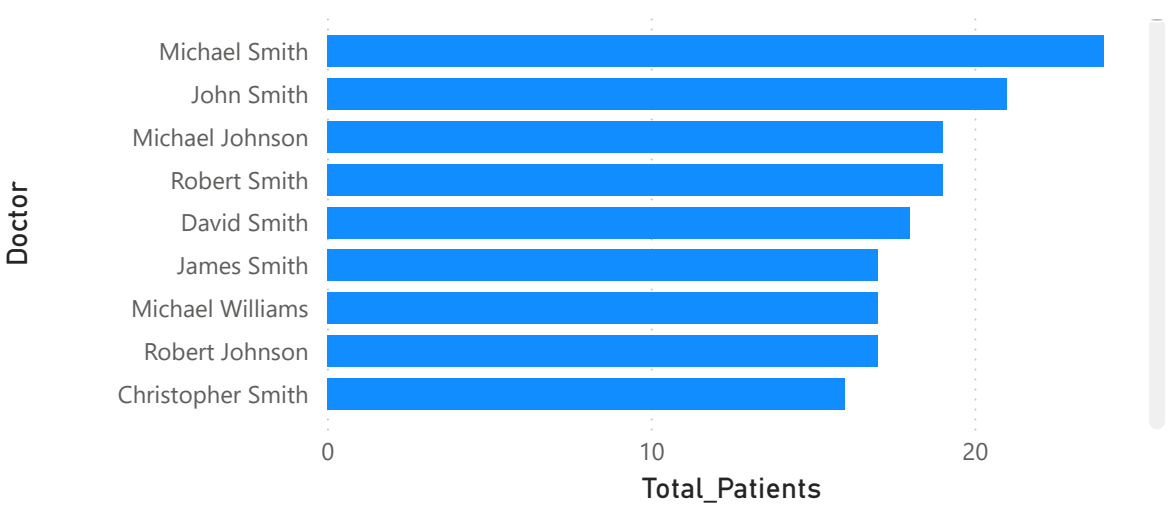


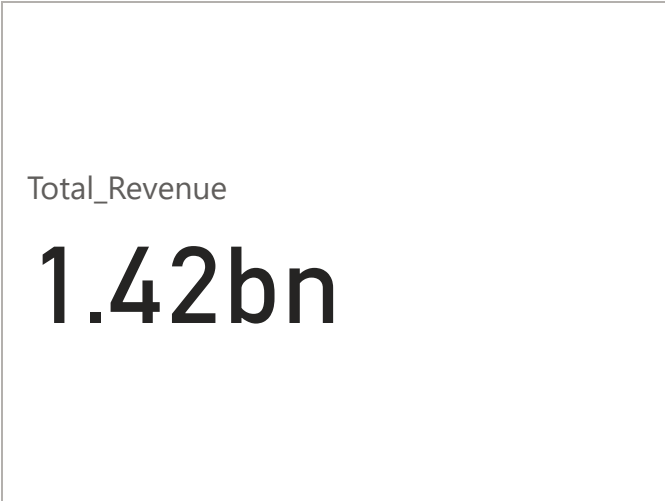
Total Patients



Patients Per Doctor



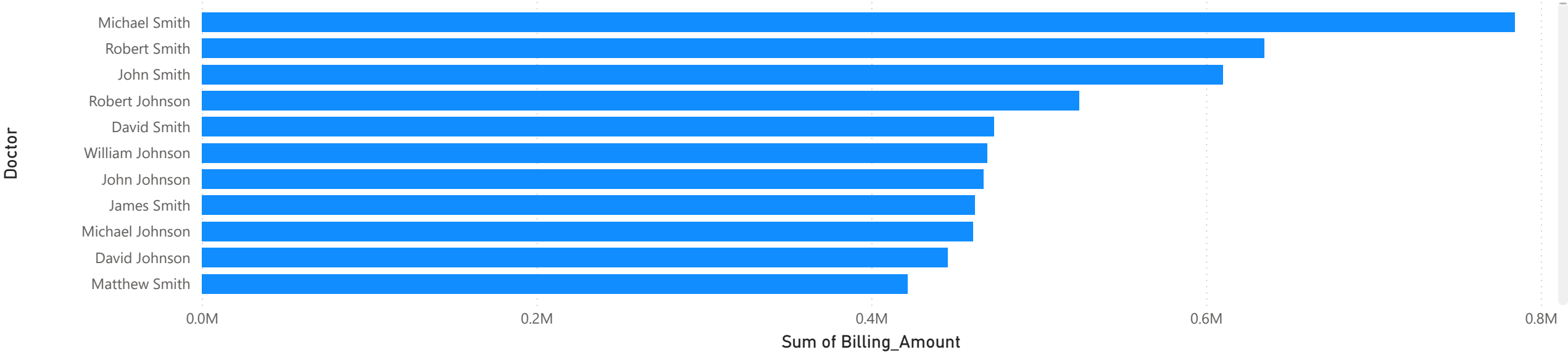
Total Revenue



Average Billing Amount



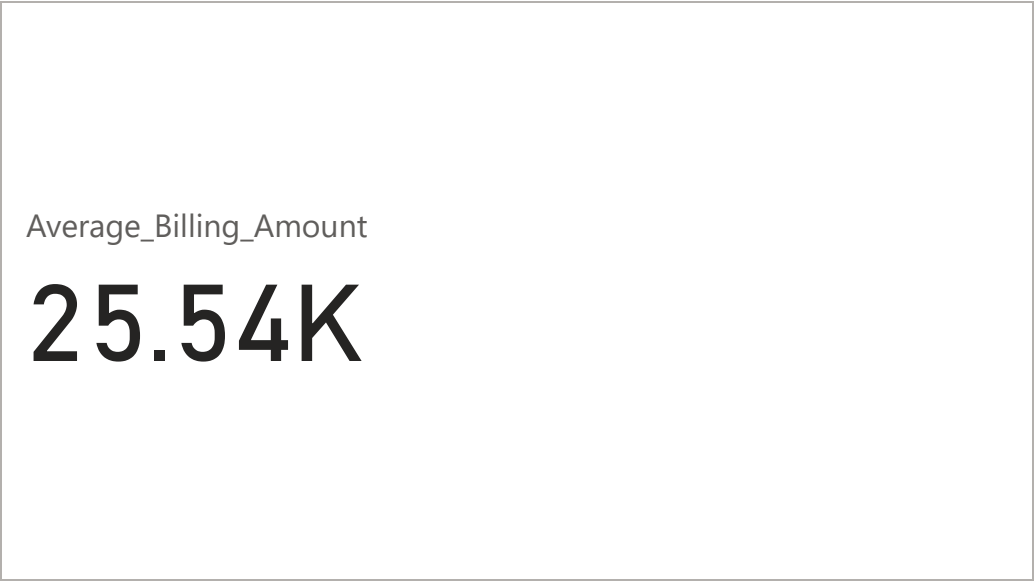
Total Revenue per Doctor



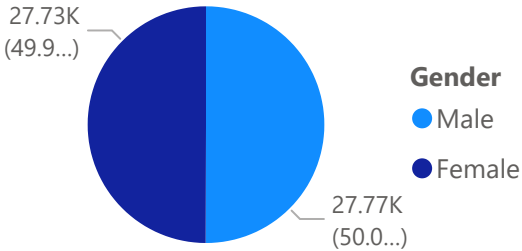
Billing Amount Per Doctor

| Doctor | Sum of Billing_Amount |
|-----------------|-----------------------|
| Aaron Acevedo | 29,047.28 |
| Aaron Adams | 20,162.26 |
| Aaron Aguilar | 8,091.81 |
| Aaron Alexander | 22,120.87 |
| Aaron Anderson | 40,326.06 |
| Aaron Arnold | 8,013.34 |
| Aaron Baker | 44,361.46 |
| Aaron Barker | 45,316.11 |
| Aaron Barrett | 33,877.38 |
| Aaron Barry | 42,794.69 |
| Aaron Bates | 16,675.85 |
| Total | 1,417,432,043.39 |

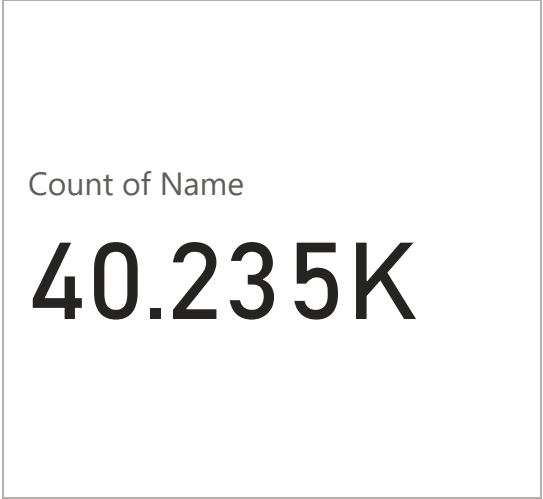
Average Billing Amount



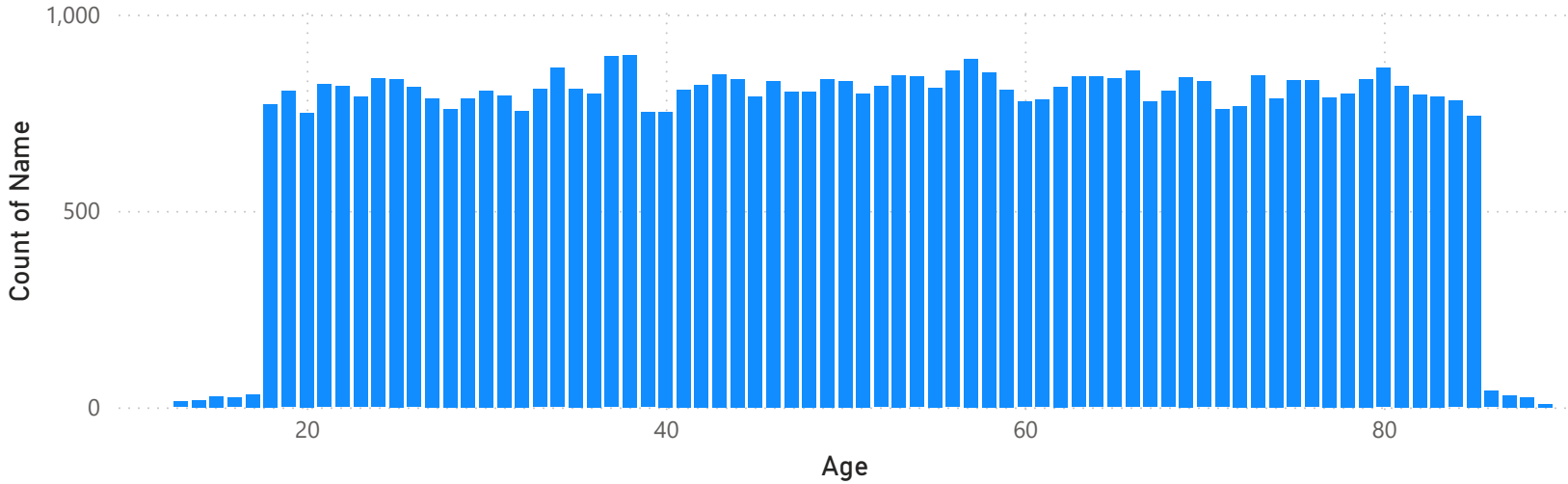
Gender Distribution



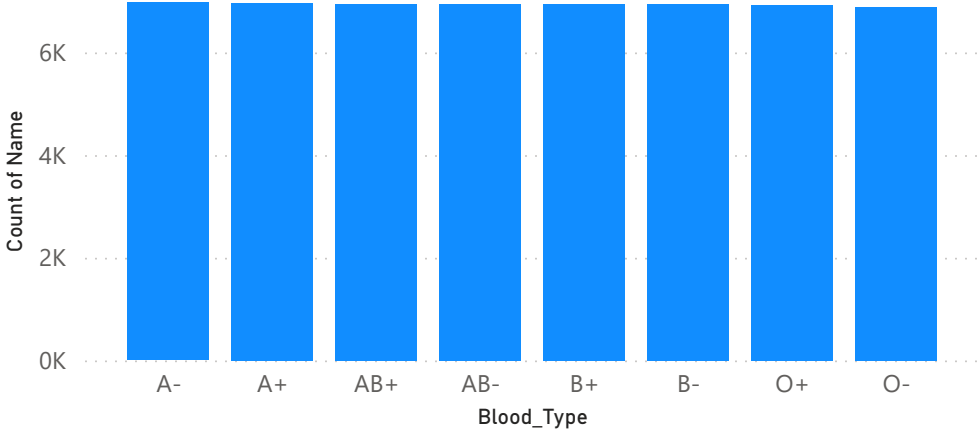
Total Patients



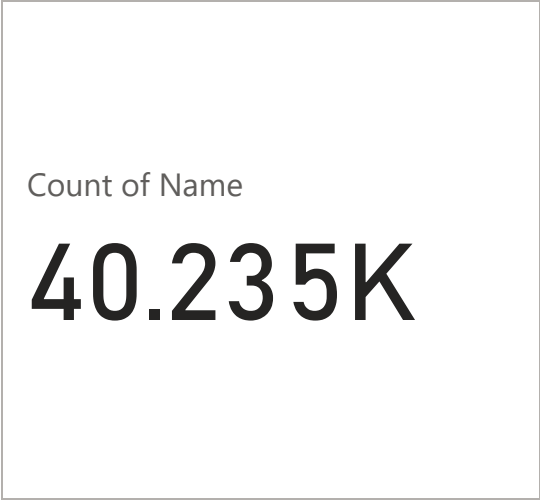
Count of Name by Age



Blood Type

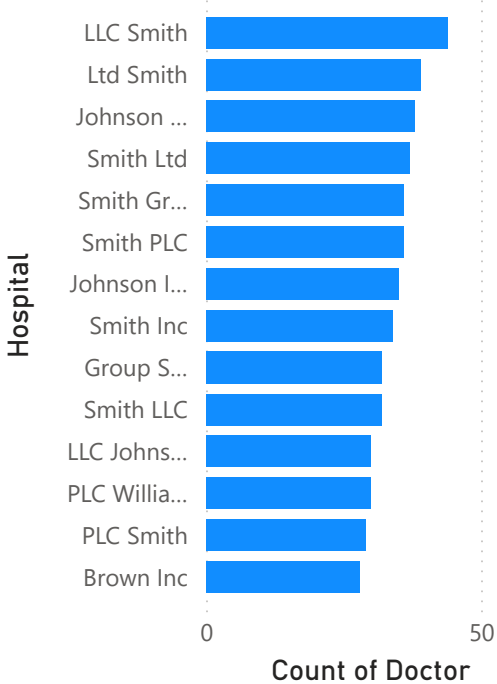


Total Patients

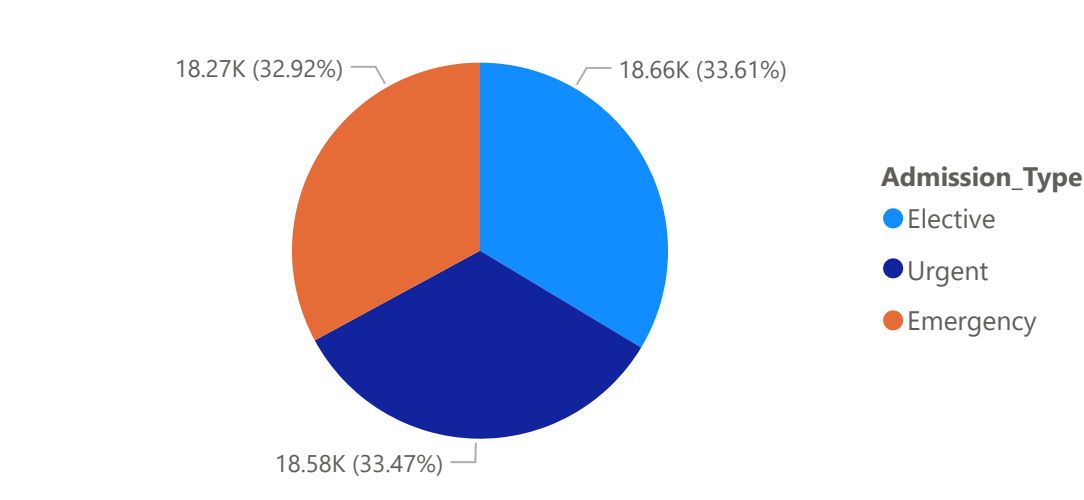


| Hospital | Count of Name |
|--------------|---------------|
| LLC Smith | 44 |
| Ltd Smith | 39 |
| Johnson PLC | 38 |
| Smith Ltd | 37 |
| Smith Group | 36 |
| Smith PLC | 36 |
| Johnson Inc | 35 |
| Smith Inc | 34 |
| Group Smith | 32 |
| Smith LLC | 32 |
| LLC Johnson | 30 |
| PLC Williams | 30 |
| PLC Smith | 29 |
| Brown Inc | 28 |
| Inc Brown | 28 |
| Total | 55500 |

Count of Doctor by Hospital

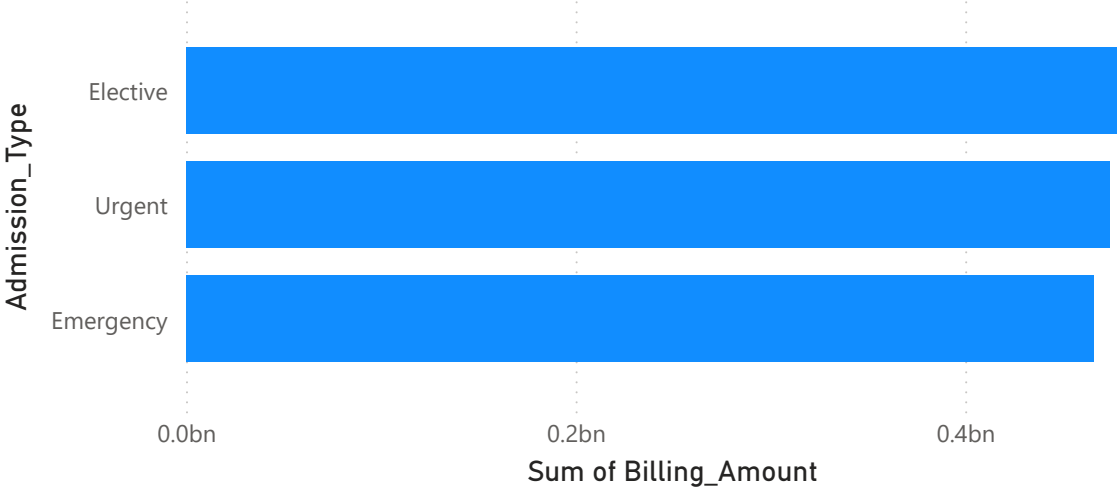


Admission Type



| Hospital | Sum of Billing_Amount |
|---------------|-----------------------|
| Johnson PLC | 1,084,202.69 |
| LLC Smith | 1,030,189.87 |
| Smith PLC | 1,029,424.45 |
| Ltd Smith | 1,003,365.53 |
| Smith Ltd | 970,035.87 |
| Johnson Inc | 941,117.47 |
| Group Smith | 902,975.79 |
| Inc Brown | 890,756.51 |
| LLC Johnson | 816,438.35 |
| Smith Group | 806,631.29 |
| Inc Jones | 804,936.44 |
| Brown Inc | 790,322.57 |
| Smith Inc | 778,432.38 |
| Inc Smith | 770,747.93 |
| Johnson Ltd | 737,982.60 |
| Johnson Group | 734,430.55 |
| Total | 1,417,432,043.39 |

Billing Amount By Admission



Insurance Provider

| Insurance_Provider | Count of Name |
|--------------------|---------------|
| Aetna | 10913 |
| Blue Cross | 11059 |
| Cigna | 11249 |
| Medicare | 11154 |
| UnitedHealthcare | 11125 |
| Total | 55500 |