



INDIAN PREMIER LEAUGE

The Indian Premier League (IPL) is a professional Twenty20 cricket league in India, recognized as one of the most popular and lucrative cricket tournaments globally. Below is an overview:

IPL OVERVIEW

History: The IPL was launched by the Board of Control for Cricket in India (BCCI) in 2008. Its purpose was to merge entertainment with cricket, introducing a dynamic format to the sport. The league quickly gained widespread fame due to its fast-paced matches and the presence of international star players.

TEAM PROFILE

Format: The league consists of franchise-based teams representing various cities and states in India. Currently, there are eight teams competing. Each team plays against every other team twice in a round-robin format during the league stage. The top four teams in the standings advance to the playoffs.

PLAYER PROFILE

Players: The IPL attracts top cricketing talent worldwide. Players are acquired through an auction system, where teams bid for their preferred choices. This system ensures a mix of international and domestic players, creating exciting team combinations.

Season: The IPL is an annual event, usually held from March or April to May. Matches take place across multiple cities in India, with each team hosting games in their home stadium.

Total Seasons Of IPL

17



IPL OVERVIEW

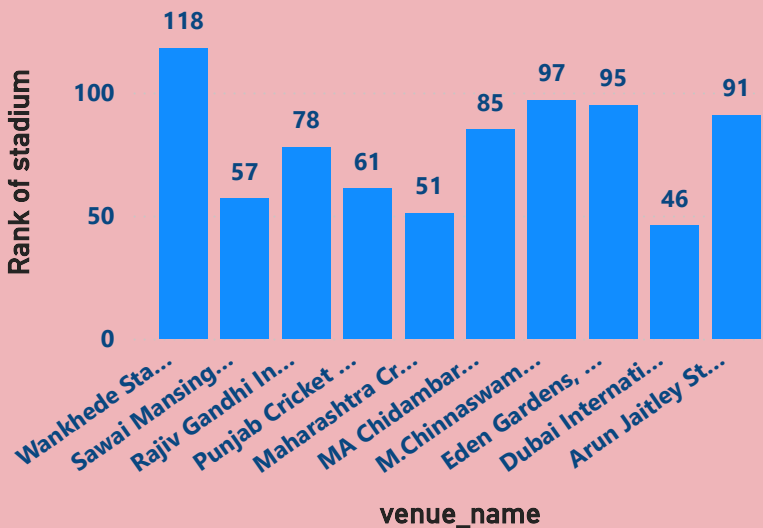
Total Team Participating

16

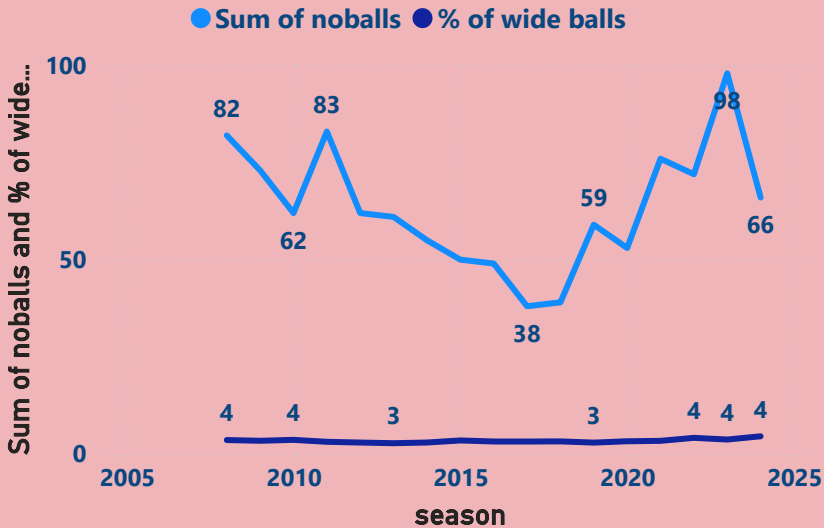
Total Matches Played

1106

Rank of stadium by venue_name




Sum of noballs and % of wide balls by season



Average Runs Per Match Season Wise



Rank of umpire by tv_umpire



| season | Q_T_1 | Q_T_2 | Q_T_3 | Q_T_4 |
|--------|-----------------------------|-----------------------|-----------------------------|--------------------------|
| 2009 | Delhi Capitals | Chennai Super Kings | Royal Challengers Bangalore | Deccan Chargers |
| 2011 | Royal Challengers Bangalore | Chennai Super Kings | Mumbai Indians | Kolkata Knight Riders |
| 2018 | Sunrisers Hyderabad | Chennai Super Kings | Kolkata Knight Riders | Rajasthan Royals |
| 2019 | Mumbai Indians | Chennai Super Kings | Delhi Capitals | Sunrisers Hyderabad |
| 2021 | Delhi Capitals | Chennai Super Kings | Royal Challengers Bangalore | Kolkata Knight Riders |
| 2023 | Gujarat Titans | Chennai Super Kings | Lucknow Super Giants | Mumbai Indians |
| 2010 | Mumbai Indians | Deccan Chargers | Chennai Super Kings | Royal Challengers Bangal |
| 2020 | Mumbai Indians | Delhi Capitals | Sunrisers Hyderabad | Royal Challengers Bangal |
| 2008 | Rajasthan Royals | Kings XI Punjab | Chennai Super Kings | Delhi Capitals |
| 2012 | Delhi Capitals | Kolkata Knight Riders | Mumbai Indians | Chennai Super Kings |
| 2014 | Kings XI Punjab | Kolkata Knight Riders | Chennai Super Kings | Mumbai Indians |
| 2013 | Chennai Super Kings | Mumbai Indians | Rajasthan Royals | Sunrisers Hyderabad |
| 2015 | Chennai Super Kings | Mumbai Indians | Rajasthan Royals | Sunrisers Hyderabad |



TEAM PROFILE

Team Name

CSK

DC

GL

GT

KKR

Kochi

KXIP

LSG

MI

PWI

RCB

RPS

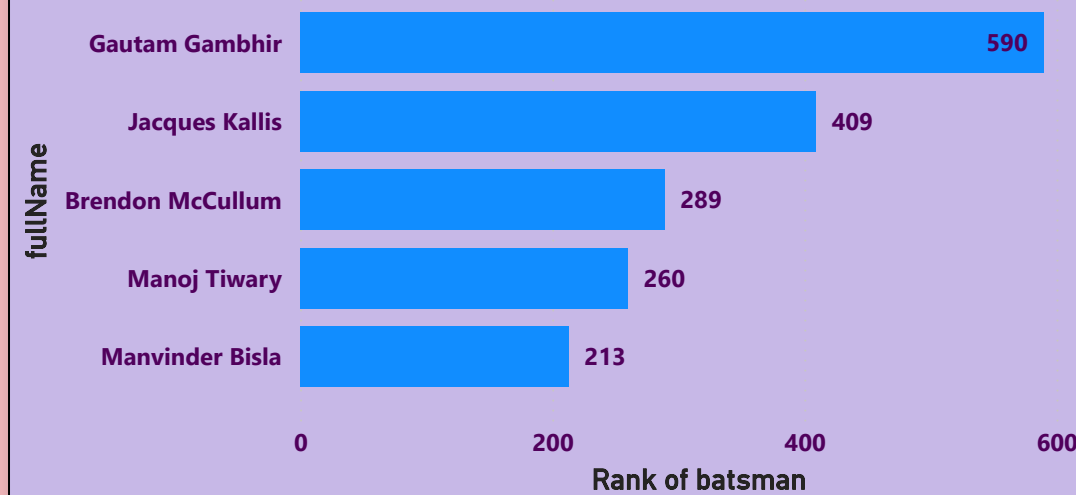
RR

SRH


| venue_name | Total count of venue | Winning Ground | Winning % per ground |
|--|----------------------|----------------|----------------------|
| Eden Gardens, Kolkata | 87 | 51 | 58.62 |
| Wankhede Stadium, Mumbai | 17 | 5 | 29.41 |
| M.Chinnaswamy Stadium, Bengaluru | 15 | 10 | 66.67 |
| MA Chidambaram Stadium, Chepauk, Chennai | 14 | 4 | 28.57 |
| Sheikh Zayed Stadium, Abu Dhabi | 14 | 8 | 57.14 |
| Arun Jaitley Stadium, Delhi | 11 | 5 | 45.45 |
| Maharashtra Cricket Association Stadium, Pune | 9 | 8 | 88.89 |
| Rajiv Gandhi International Stadium, Uppal, Hyderabad | 9 | 6 | 66.67 |
| Total | 248 | 129 | 52.02 |

| season | name | Sum of matchesplayed | Sum of matcheswon | Sum of matcheslost | Sum of noresult | Sum of nrr |
|--------|-----------------------|----------------------|-------------------|--------------------|-----------------|------------|
| 2008 | Kolkata Knight Riders | 14 | 6 | 7 | 1 | -0.15 |
| 2009 | Kolkata Knight Riders | 14 | 3 | 10 | 1 | -0.79 |
| 2010 | Kolkata Knight Riders | 14 | 7 | 7 | 0 | -0.34 |
| 2011 | Kolkata Knight Riders | 14 | 8 | 6 | 0 | 0.43 |
| 2012 | Kolkata Knight Riders | 16 | 10 | 5 | 1 | 0.56 |
| 2013 | Kolkata Knight Riders | 16 | 6 | 10 | 0 | -0.10 |
| 2014 | Kolkata Knight Riders | 14 | 9 | 5 | 0 | 0.42 |
| 2015 | Kolkata Knight Riders | 14 | 7 | 6 | 1 | 0.25 |
| 2016 | Kolkata Knight Riders | 14 | 8 | 6 | 0 | 0.11 |
| 2017 | Kolkata Knight Riders | 14 | 8 | 6 | 0 | 0.64 |

Top 5 Run Score



Top 5 Wicket Takers

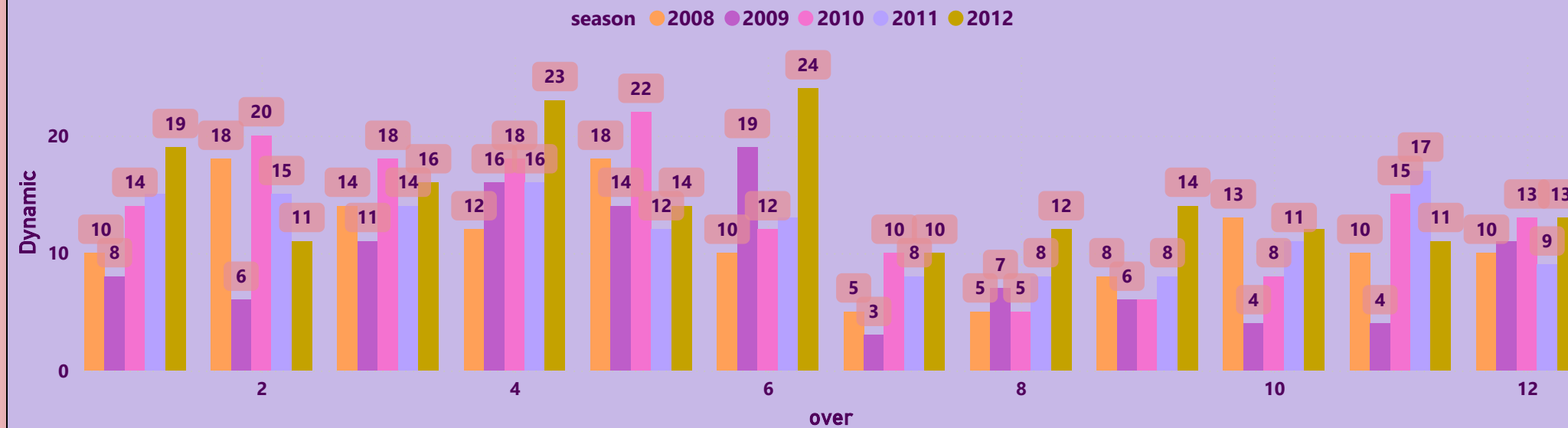


Years

2012



Runs/Wickets/Boundary Over wise Season Wise Team Wise



Selected_Field

Boundary

over

Runs

selected_over_range

1

12

Season

2008

2012



PLAYER PROFILE

bowler1_name

Adam Zampa

batsman1_name

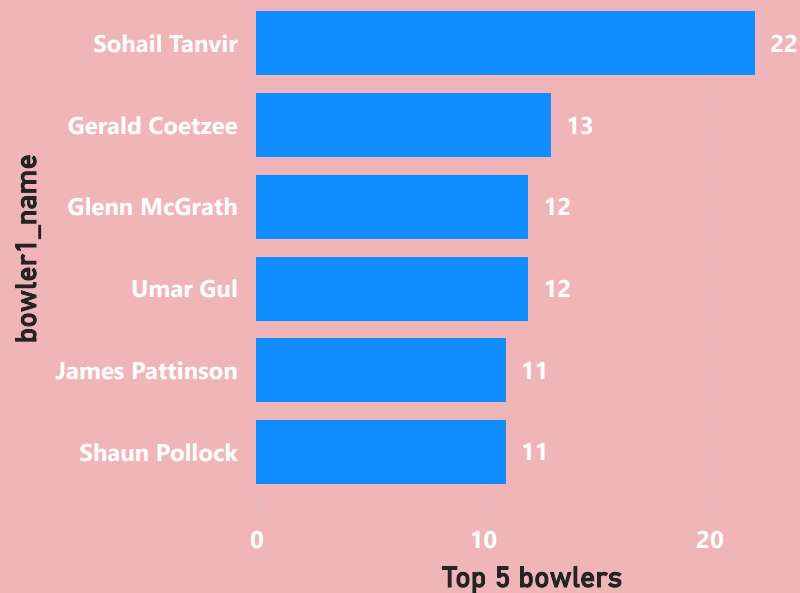
AB de Villiers

season

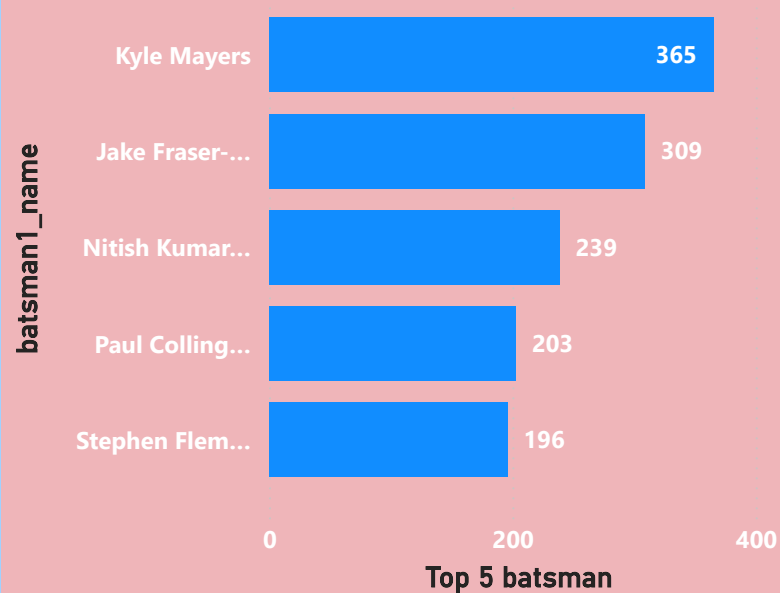
All

| season | batsman1_name | bowler1_name | Player Profile balls | Player Profile Runs | Player Profile Wickets | Player Profile Boundary | Player Profile Strike Rate | Player Profile Economy |
|--------|----------------|--------------|----------------------|---------------------|------------------------|-------------------------|----------------------------|------------------------|
| 2016 | AB de Villiers | Adam Zampa | 3 | 1 | 1 | 0 | 33.33 | 2.00 |
| Total | | | 3 | 1 | 1 | 0 | 33.33 | 2.00 |

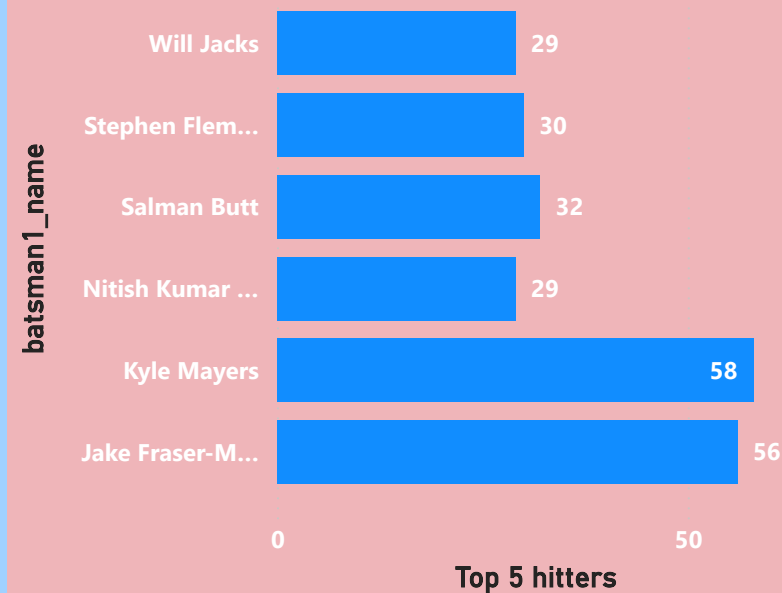
Top 5 bowlers



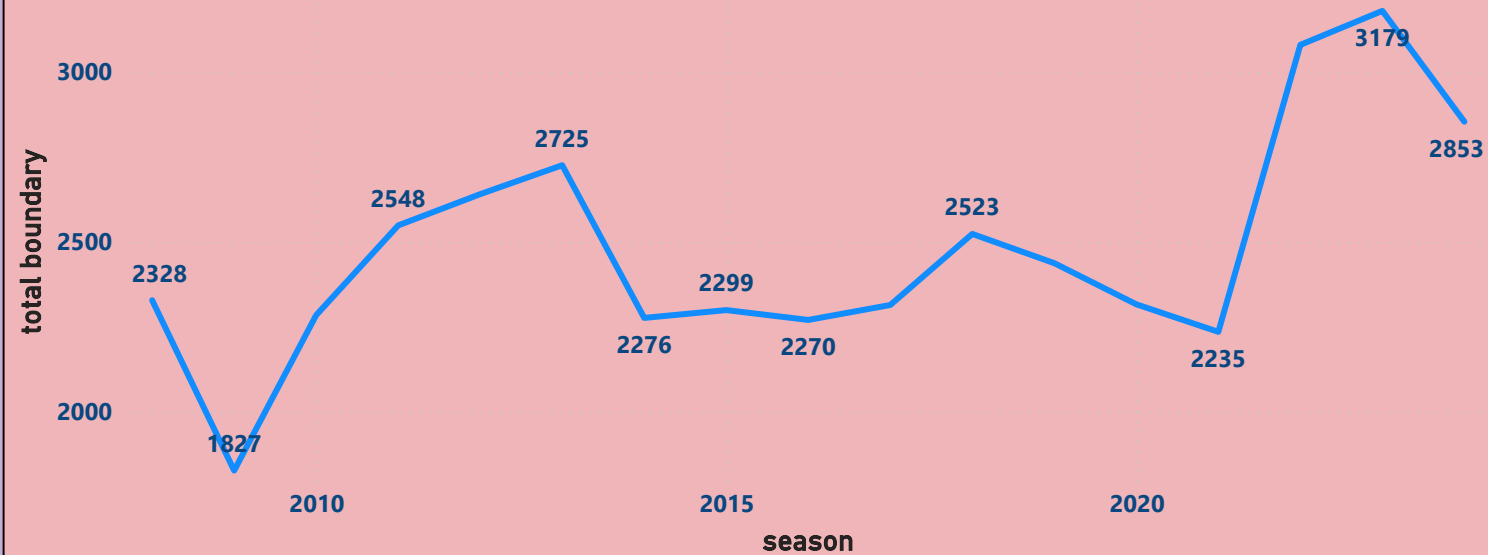
Top 5 batsman



Top 5 hitters



total boundary by season



Count of runs by runs

