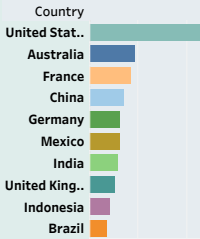


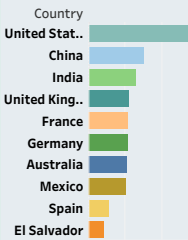
GLOBAL SUPERSTORE DASHBOARD

SALES	QUANTITY	AVG DELIVERY DAYS	PROFIT MARGIN
\$12.64M	178.31K	4	11.61%

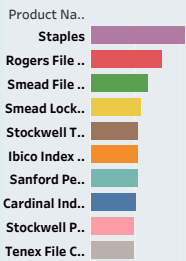
TOP 10 COUNTRIES BY SALES



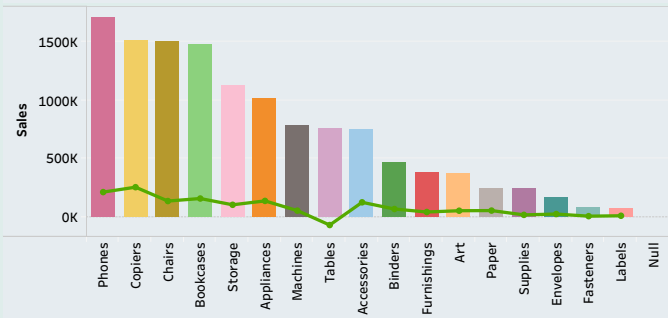
TOP 10 COUNTRIES BY PROFIT



TOP 10 PRODUCTS BY DISCOUNT

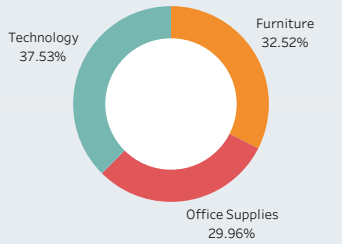


PROFIT AND SALES BY SUBCATEGORY

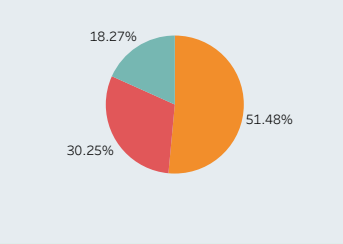


YEAR

SALES BY CATEGORY



SALES BY SEGMENT



SALES BY REGION

