

# Cucumber Report

21-Apr-2025, 5:16:09 pm

Start : Apr 21, 5:13:42.038 pm

End : Apr 21, 5:16:08.369 pm

Duration : 2 m 26.331 s

Features

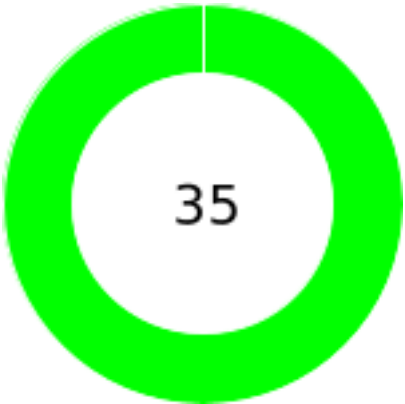
Scenarios

Steps

PASSED - 1  
FAILED - 0  
SKIPPED - 0

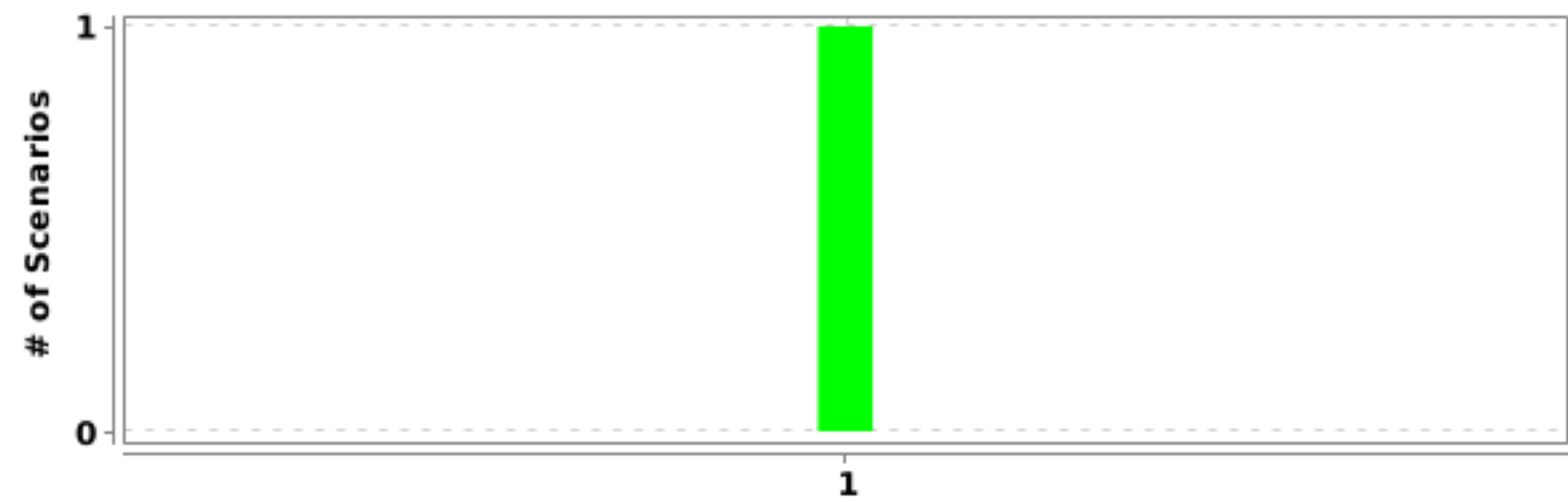
PASSED - 1  
FAILED - 0  
SKIPPED - 0

PASSED - 35  
FAILED - 0  
SKIPPED - 0

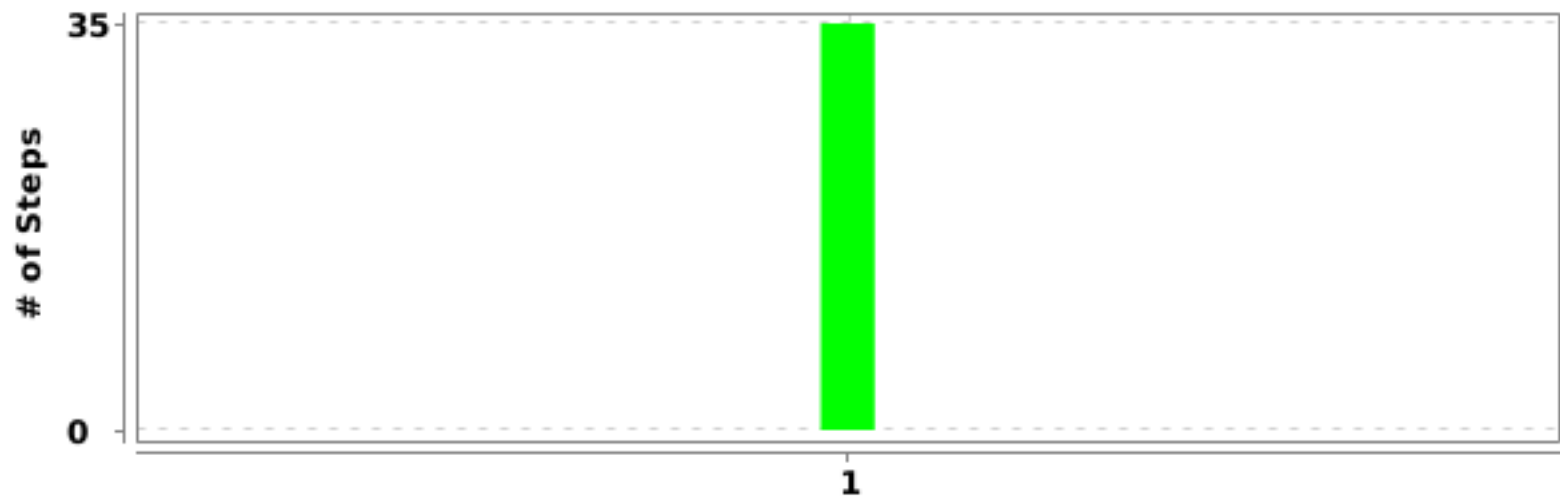


Feature		Scenario				Step			
Name	Duration	T	P	F	S	T	P	F	S
<u>New Recurring Ads Creation</u>	2 m 26.331 s	1	1	0	0	35	35	0	0

<b><i>TAG</i></b>	<b><i>Scenario</i></b>				<b><i>Feature</i></b>			
<b><i>Name</i></b>	<b><i>T</i></b>	<b><i>P</i></b>	<b><i>F</i></b>	<b><i>S</i></b>	<b><i>T</i></b>	<b><i>P</i></b>	<b><i>F</i></b>	<b><i>S</i></b>
@Smoke	1	1	0	0	1	1	0	0


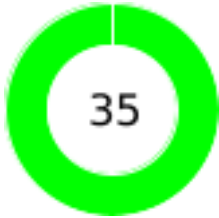


#	Feature Name	T	P	F	S	Duration
1	<u>New Recurring Ads Creation</u>	1	1	0	0	2 m 26.331 s

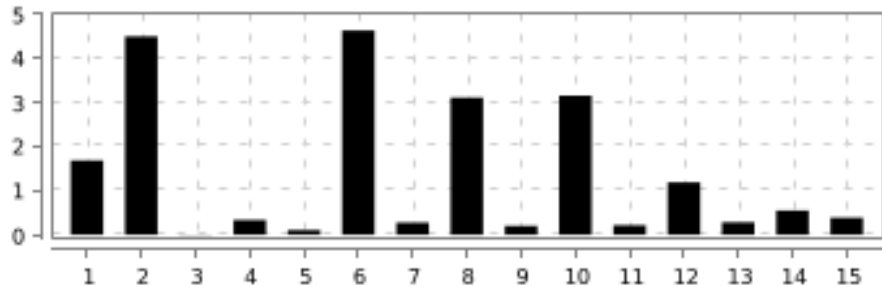
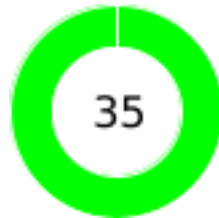


#	Feature Name	Scenario Name	T	P	F	S	Duration
1	<u>New Recurring Ads Creation</u>	<u>The admin creates a new recurring Ads</u>	35	35	0	0	2 m 26.327 s

## New Recurring Ads Creation

<b>PASSED</b>	<b>DURATION - 2 m 26.331 s</b>	Scenarios Total - 1 Pass - 1 Fail - 0 Skip - 0		Steps Total - 35 Pass - 35 Fail - 0 Skip - 0	
/ 5:13:42.038 pm // 5:16:08.369 pm /					

## The admin creates a new recurring Ads

<div>PASSED</div>	<div>DURATION - 2 m 26.327 s</div>	<div></div>	<div>Steps</div> <div>Total - 35</div> <div>Pass - 35</div> <div>Fail - 0</div> <div>Skip - 0</div>	<div></div>
<div>/ 5:13:42.042 pm // 5:16:08.369 pm /</div>				
<div>New Recurring Ads Creation</div>				
<div>@Smoke</div>				

#	Step / Hook Details	Status	Duration
1	Given The admin launches the browser	PASSED	1.684 s
2	When Enters the url as "https://v3opend.tech-active.com/auth/manage_opend"	PASSED	4.498 s
3	Then Verify that the admin is navigated to the opend website	PASSED	0.012 s
4	When Enters the email address as "admin@opend.com" and the password as "1234"	PASSED	0.337 s
5	And Clicks on the sign in button	PASSED	0.108 s
6	Then Verify that the admin is navigated to the dashboard page with the confirmation message	PASSED	4.627 s
7	When Clicks on recurring Ads from the side menu bar	PASSED	0.276 s
8	Then Verify that the admin is navigated to the recurring Ads home page	PASSED	3.106 s
9	When Clicks on add new recurring Ads button	PASSED	0.198 s
10	Then Verify that the admin should navigate to the new recurring Ads page	PASSED	3.149 s
11	When Select an advertiser from advertiser dropdown	PASSED	0.215 s
12	And Select a business type	PASSED	1.184 s
13	And Enter a campaign name	PASSED	0.284 s
14	And Select a advertiser and publisher cast type	PASSED	0.546 s
15	And Select a campaign mode	PASSED	0.390 s

#	Step / Hook Details	Status	Duration
16	And Select a country from campaign country dropdown	PASSED	0.238 s
17	And Select a audience type from audience type dropdown	PASSED	30.409 s
18	And Select a campaign sector from campaign sector popup dropdown	PASSED	1.020 s
19	And Select a publishers from publisher popup dropdown	PASSED	0.927 s
20	And Select a gender	PASSED	0.600 s
21	And Select a default email domain	PASSED	1.380 s
22	And Disable audience option	PASSED	1.520 s
23	And Enters the budget per day	PASSED	0.271 s
24	And Select a email deliverability	PASSED	0.294 s
25	And Select a email scheduling	PASSED	1 m 3.741 s
26	And Click on proceed button	PASSED	1.219 s
27	And Enters a subjectA and SubjectB	PASSED	1.683 s
28	And Enters a email body one and email body two	PASSED	14.819 s
29	And Click on schedule campaign button from recurring ads	PASSED	1.255 s
30	Then The new recurring Ads should be successfully created with confirmation message	PASSED	1.529 s
31	And The admin should be redirected to recurring Ads home page	PASSED	3.137 s
32	When Clicks on the profile icon	PASSED	1.203 s
33	And Clicks on logout button	PASSED	0.235 s
34	Then Ensure that the admin successfully logout from admin portal with the confirmation message	PASSED	0.048 s
35	And Close the browser	PASSED	0.137 s