

# Sales report

Category

All

8.44%

profit margin

438K

Total sales

37K

Total profit

5615

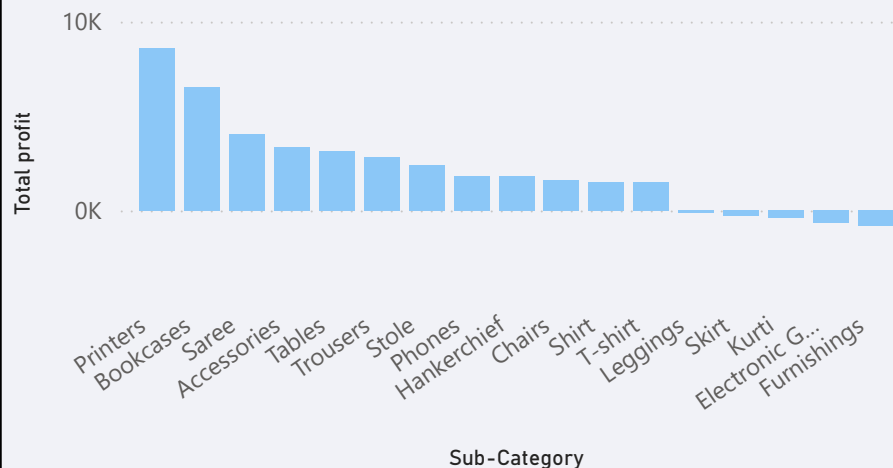
Total quantity sold

CustomerName Top 10 customer

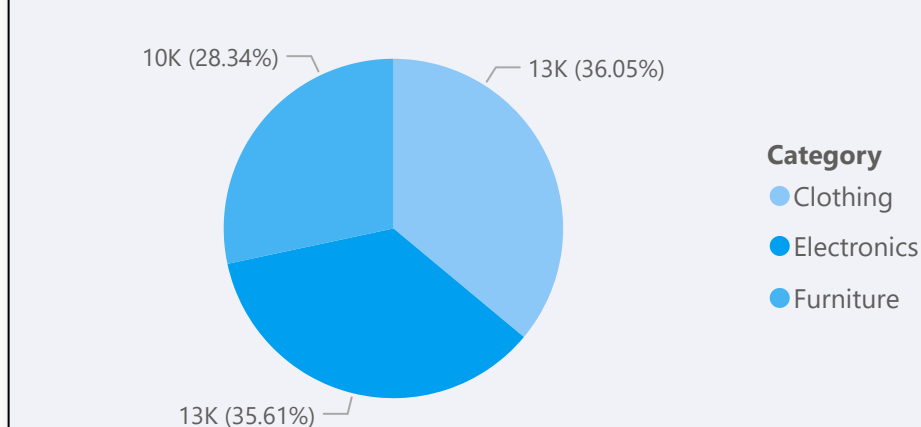
Harivansh	9902
Madhav	9365
Madan Mohan	7766
Shiva	6339
Vishakha	6120
Vrinda	5820
Lalita	5809
Priyanka	5762
Shruti	5750
Abhijeet	5691

Total 68324

Total profit by Sub-Category



Total profit by Category

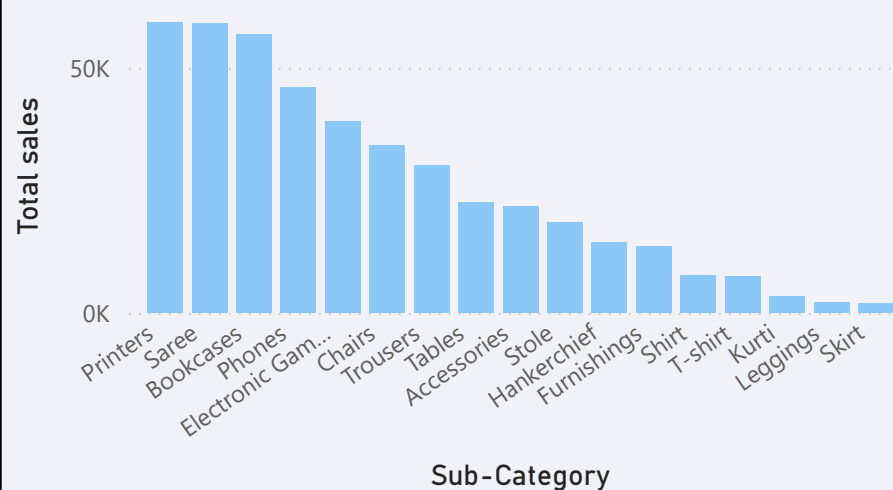


Sub-Category Top 10 sub-category

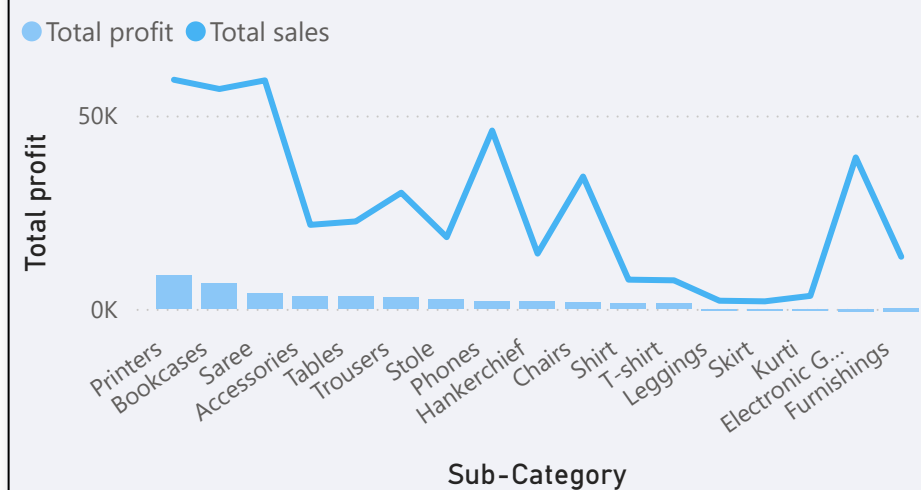
Printers	59252
Saree	59094
Bookcases	56861
Phones	46119
Electronic Games	39168
Chairs	34222
Trousers	30039
Tables	22614
Accessories	21728
Stole	18546

Total 387643

Total sales by Sub-Category



Total profit and Total sales by Sub-Category





438K

Total sales

37K

Total profit

120.40

Profit Moving Average

1.43K

sales moving Average

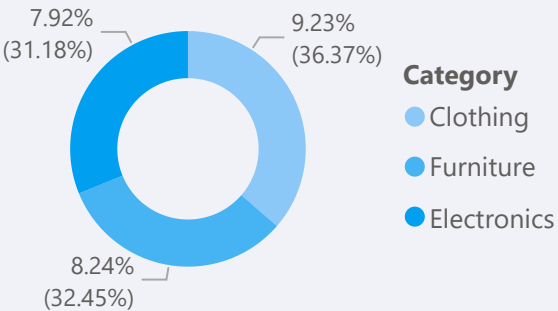
Sales and profit Average

Date	Month Name	Quarter	sales moving Average	Profit Moving Average
				7.00
01 January 2018	January	Q1	200.00	16.00
02 January 2018	January	Q1	173.50	116.00
03 January 2018	January	Q1	675.00	130.25
04 January 2018	January	Q1	855.50	256.80
05 January 2018	January	Q1	1,268.00	296.50
06 January 2018	January	Q1	1,381.33	255.14
07 January 2018	January	Q1	1,200.29	228.38
08 January 2018	January	Q1	1,072.38	200.44
09 January 2018	January	Q1	1,025.00	222.40
10 January 2018	January	Q1	1,113.20	205.64
11 January 2018	January	Q1	1,027.36	187.75
12 January 2018	January	Q1	1,036.17	173.85
13 January 2018	January	Q1	967.69	245.93
14 January 2018	January	Q1	1,449.21	264.33
15 January 2018	January	Q1	1,658.20	264.33
16 January 2018	January	Q1	1,658.20	289.63
17 January 2018	January	Q1	1,950.75	276.53
18 January 2018	January	Q1	1,882.76	302.28
19 January 2018	January	Q1	2,076.56	285.63
20 January 2018	January	Q1	2,028.79	304.35
21 January 2018	January	Q1	2,022.55	322.38
Total			1,430.44	120.40

Profit Margin Table

Quarter	Total profit	Total sales	profit margin
	7	200	3.50%
Q1	25942	161288	16.08%
Q2	882	87081	1.01%
Q3	-1469	71741	-2.05%
Q4	11601	117461	9.88%
Total	36963	437771	8.44%

profit margin by Category



Profit Moving Average and sales moving Average by Quarter

