

Spend Jan 2023

Sat, Jan 7 - Mon, Jan 16

Summary

\$976

Total Spend

\$488

Emma's Portion

Top Categories



\$626

Groceries



\$211



Restaurants












\$73

Delivery

Transactions

| | Date | Vendor | Amount |
|---|--------|------------------------|----------|
|  | Jan 16 | Harris Teeter | \$122.29 |
|  | Jan 18 | Food Lion | \$78.40 |
|  | Jan 18 | HelloFresh | \$71.13 |
|  | Jan 16 | DoorDash | \$45.56 |
|  | Jan 16 | Harris Teeter | \$63.75 |
|  | Jan 15 | Southern Craft Butcher | \$39.59 |
|  | Jan 15 | Heyday Brewing | \$10.66 |
|  | Jan 15 | Heyday Brewing | \$10.66 |
|  | Jan 15 | Heyday Brewing | \$18.24 |
|  | Jan 15 | Heyday Brewing | \$78.24 |

Transactions (cont'd)

| | Date | Vendor | Amount |
|---|--------|-------------------|----------|
|  | Jan 13 | Amazon | \$31.10 |
|  | Jan 13 | Tupelo Honey Cafe | \$53.63 |
|  | Jan 11 | HelloFresh | \$9.14 |
|  | Jan 11 | HelloFresh | \$83.35 |
|  | Jan 10 | Uber Eats | \$27.26 |
|  | Jan 8 | Amazon | \$22.48 |
|  | Jan 7 | Amazon | \$11.79 |
|  | Jan 7 | Harris Teeter | \$118.23 |
|  | Jan 7 | Trader Joe's | \$80.18 |