
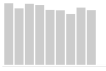



	Name	Distribution	Mean	Mode	Median	Dispersion	Min.	Max.	Missing
N	X.0		77.4183	74.9363	77.6744	0.0207783	74.9363	81.7348	0 (0 %)
N	X.1		154.46	221.103	151.068	0.533023	15.4369	299.994	0 (0 %)
C	Group			G1		0			0 (0 %)

