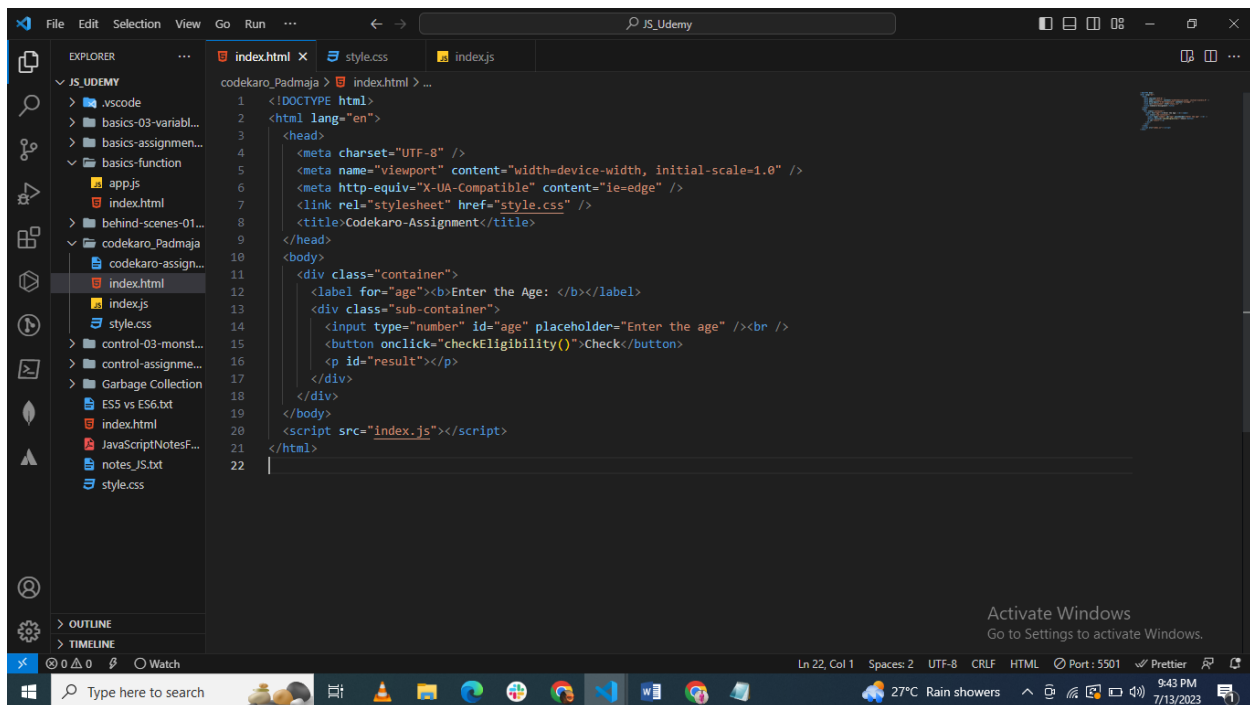


Assignment 1: Check Eligibility to Vote

Write a JavaScript program that prompts the user to enter their age. The program should check if the entered age is greater than or equal to 18. If the age is greater than or equal to 18, display a message stating "You are eligible to vote." Otherwise, display a message stating "You are not eligible to vote yet."

Index.html



```
1 <!DOCTYPE html>
2 <html lang="en">
3 <head>
4   <meta charset="UTF-8" />
5   <meta name="viewport" content="width=device-width, initial-scale=1.0" />
6   <meta http-equiv="X-UA-Compatible" content="ie=edge" />
7   <link rel="stylesheet" href="style.css" />
8   <title>Codekaro-Assignment</title>
9 </head>
10 <body>
11   <div class="container">
12     <label for="age"><b>Enter the Age: </b></label>
13     <div class="sub-container">
14       <input type="number" id="age" placeholder="Enter the age" /><br />
15       <button onclick="checkEligibility()">Check</button>
16       <p id="result"></p>
17     </div>
18   </div>
19 </body>
20 <script src="index.js"></script>
21 </html>
22
```

Style.css

```
body {
  display: flex;
  justify-content: center;
  align-items: center;
  height: 100vh;
}

.container {
  width: 500px;
  height: 300px;
  background-color: #f2f2f2;
  border: 1px solid white;
  padding: 20px;
  display: flex;
}
```

```

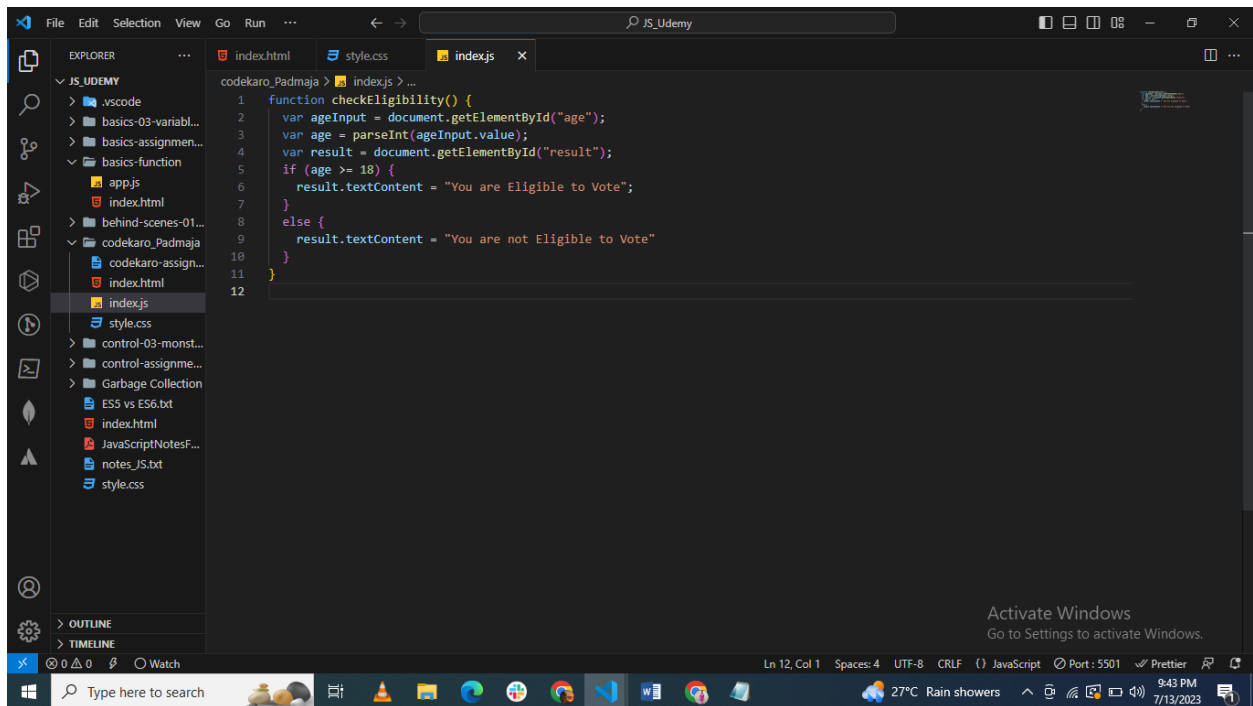
}

button {
  padding: 10px 20px;
  background-color: rgb(233, 95, 118);
  color: white;
  border: none;
  cursor: pointer;
  margin-top: 25px;
  text-align: center;
}

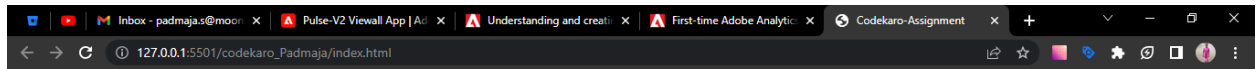
#result {
  font-weight: bold;
  margin-top: 20px;
}

```

Index.js



UI



Enter the Age:

Activate Windows
Go to Settings to activate Windows.



Enter the Age:

You are not Eligible to Vote

Activate Windows
Go to Settings to activate Windows.



