

\$29.12M

Sum of Revenue

\$104.45

Average of adr

367.89K

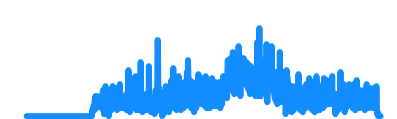
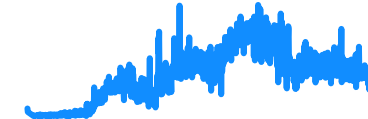
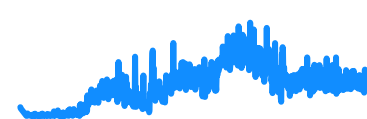
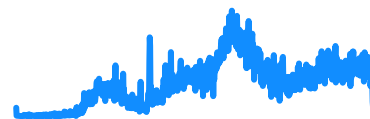
Total Nights

25.80%

Average of Discount

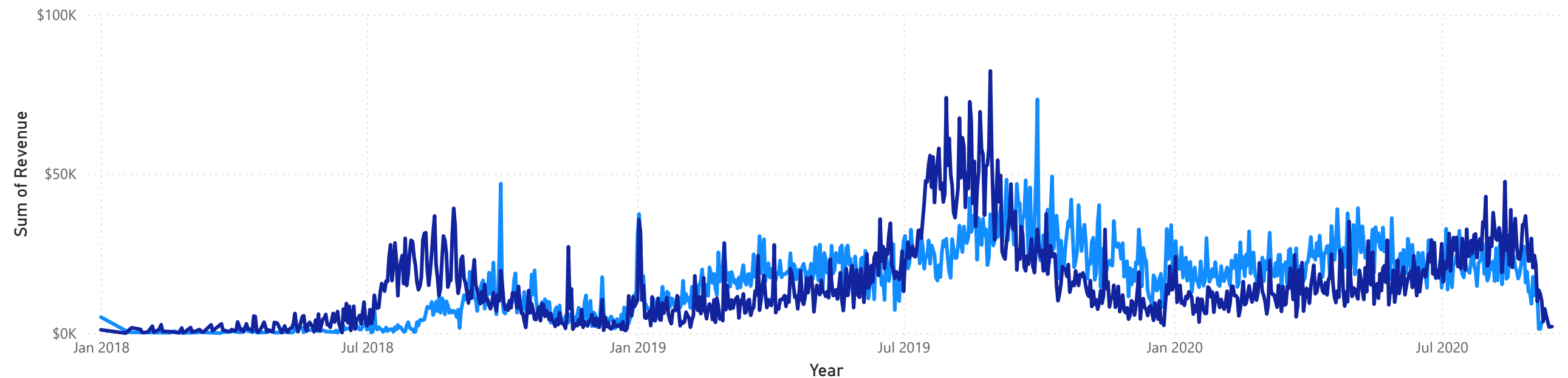
8.69K

Car Spaces

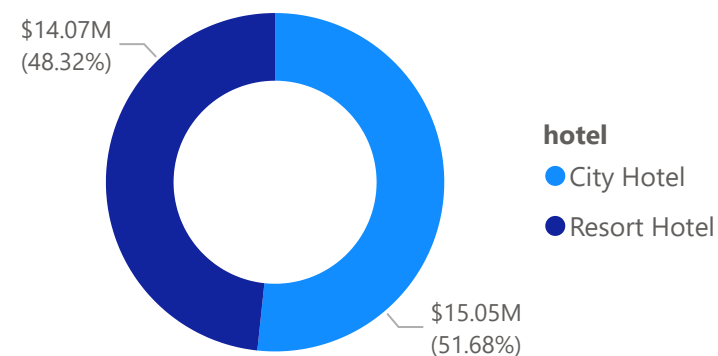


Sum of Revenue by Year, Quarter, Month, Day and hotel

hotel ● City Hotel ● Resort Hotel



Sum of Revenue by hotel



1/1/2018

9/14/2020

hotel

country

All

All

Year	Sum of Revenue	Sum of required_car_parking_spaces
2019	\$15,497,129.45449973	5,161.00
City Hotel	\$8,244,503.866499982	1,384.00
Resort Hotel	\$7,252,625.588000016	3,777.00
2020	\$9,896,131.054499906	2,248.00
2018	\$3,731,103.073500044	1,283.00
Total	\$29,124,363.58249968	8,692.00