

Credit Card Report

Clear all slicers

Week Start Date

All

House_Owner

All

state_cd

All

Medium

Low

High

Total Revenue

\$55M

Transaction Amount

\$44.52M

Total Interest

\$7.84M

Total Transactions

656K

Silver

Blue

Gold

Platinum

F

M

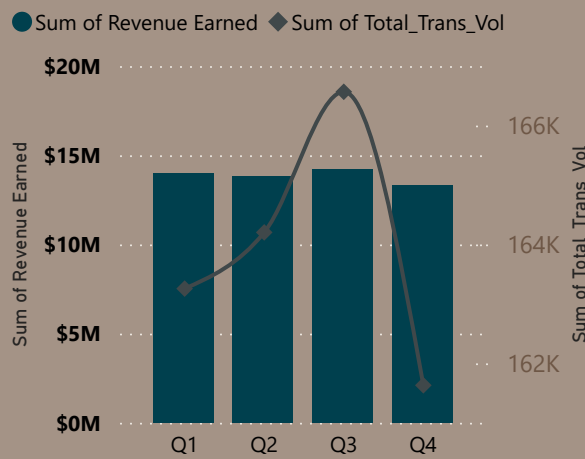
Q4

Q3

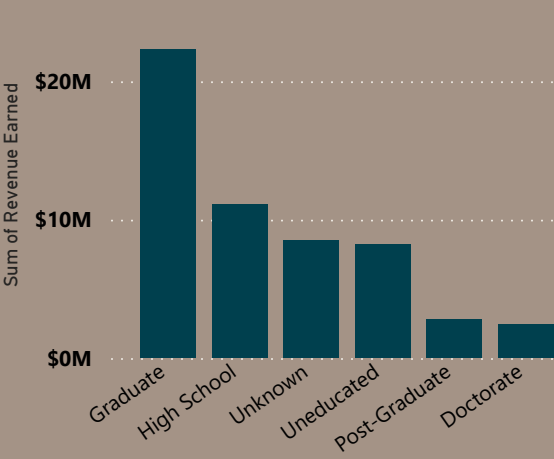
Q2

Q1

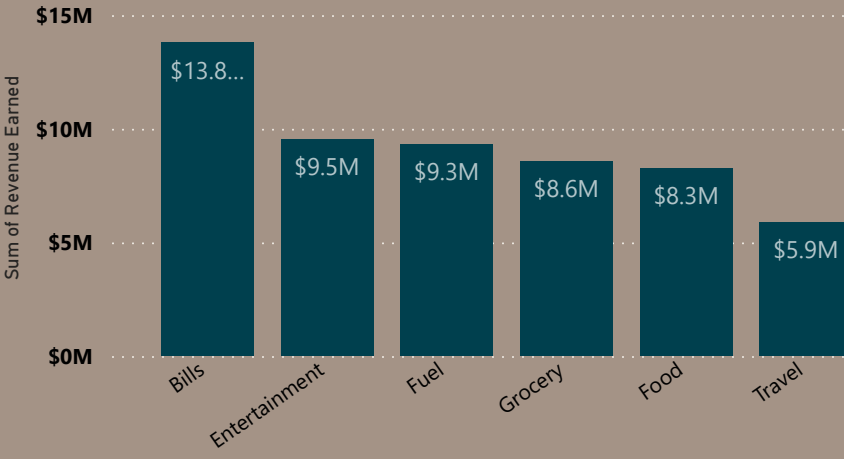
Revenue by Qtr



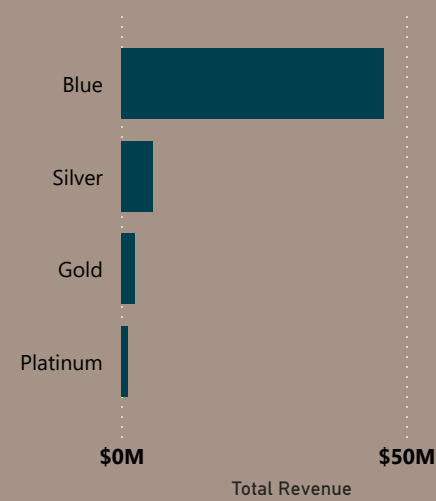
Revenue by Education



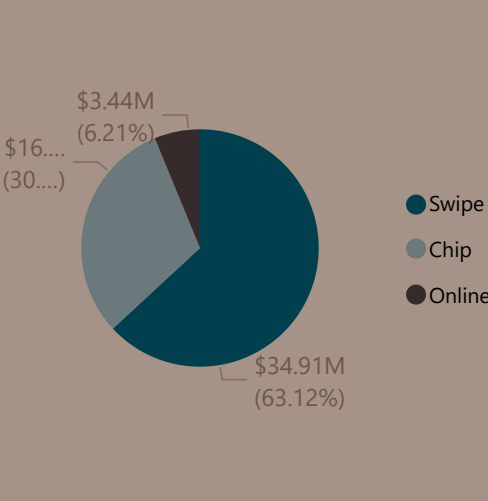
Revenue by Expenditure Type



Revenue Card Category



Revenue by Swipe



Card_Category	Total Transactions	Annual Fees	Total Trans Amt	Interest Earned
Silver	48599	\$187,505	\$4,586,746	\$812,081.28
Platinum	7490	\$20,665	\$953,314	\$161,629.05
Gold	18224	\$56,210	\$2,024,078	\$373,784.16
Blue	581338	\$2,685,635	\$36,957,875	\$6,495,887.74
Total	655651	\$2,950,015	\$44,522,013	\$7,843,382.23



Customer Report

Clear all slicers

Week Start Date

All

House Owner

All

State Name

All

Medium

Low

High

Total Revenue

\$55M

Silver

Blue

Gold

Platinum

Transaction Amount

\$44.52M

F

M

Total Interest

\$7.84M

Q4

Q3

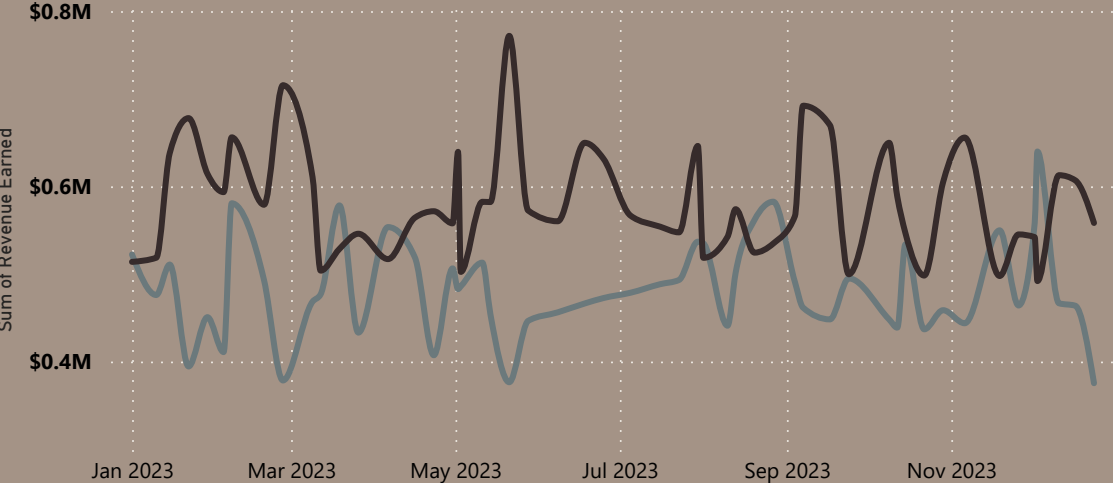
Q2

Q1

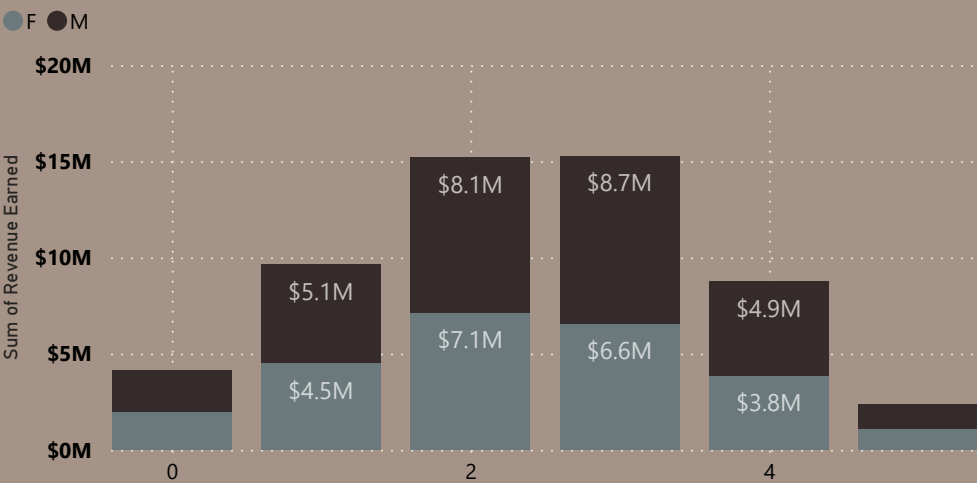
Total Customer

10K

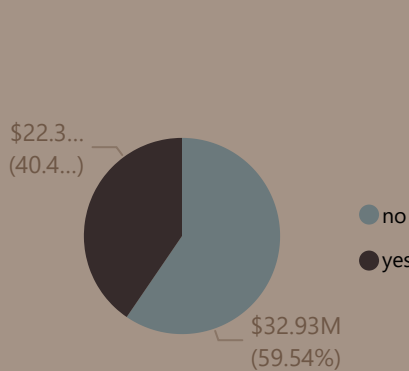
Revenue by Month



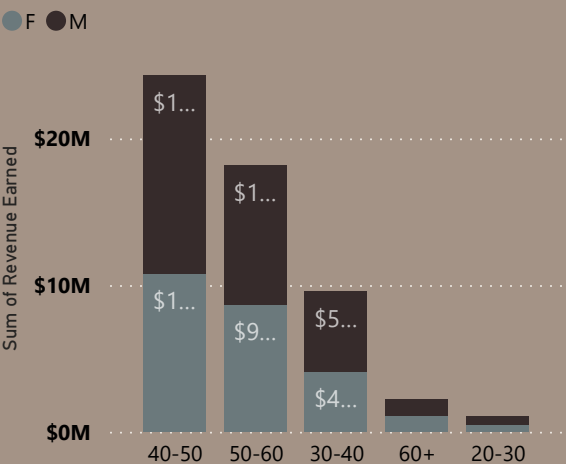
Revenue Earned by Age Group



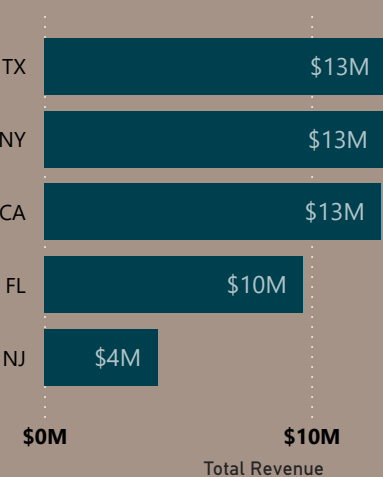
Total Revenue by Car_Owner



Revenue Earned by Age Group



Top 5 State by Revenue



Total Revenue by Education_Level

